## Assembly Instruction ITEM NO.: 194S9405BR/GY-3 DOUBLE RECLINING SOFA WITH DROP-DOWN CUP HOLDERS, RECEPTACLES AND USB PORTS



The parts stored in the bottom of the sofa, please take out for

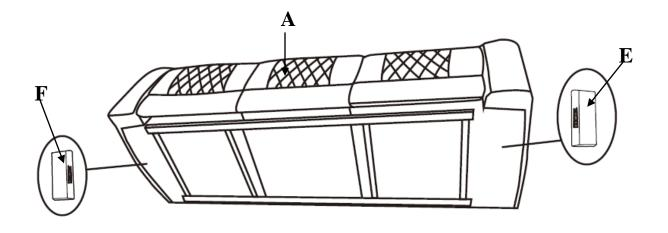
## assembly

**NOTE:** Do not use power tools for assembly. Power tools increase the risk of over tightening which leads to splitting or cracking the wood.

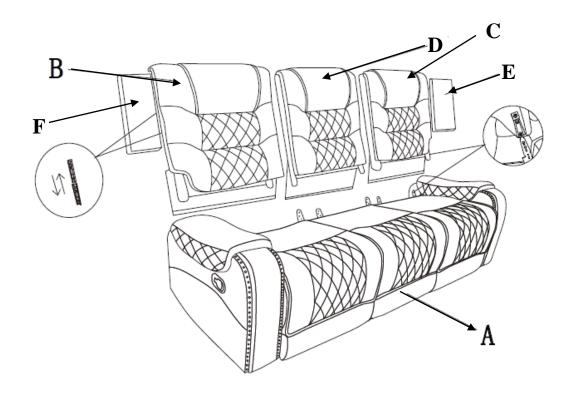
1	SEAT LSF BACK REST
1	LSF BACK REST
1	MIDDLE BACKREST RSF BACK REST
1	MIDDLE BACKREST
1	RIGHT EAR
1	LEEF EAR

**COMPONENT LIST (SOFA)** 



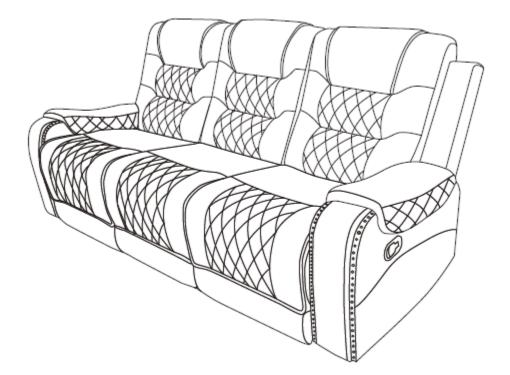


STEP# 2

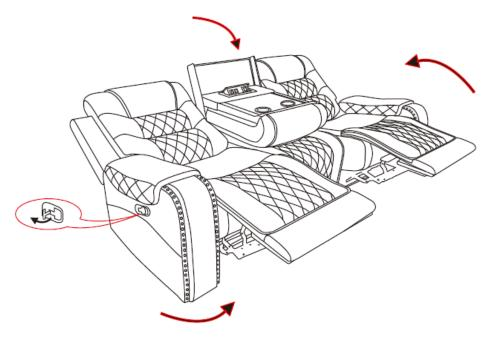


PAGE 2 OF 4

STEP# 3



STEP# 4



PAGE 3 OF 4

## **Care Instruction for Polished Microfiber Match Furniture.**

In order to maintain the original appearance of your polished microfiber match furniture, please follow below simple care procedures:

- Avoid exposing furniture directly to sunlight or heating and air conditioning outlets. Sunlight and/or exposure to heating and air conditioning outlets will fade/damage Leather gel match.
- Vacuum or wipe with a soft brush to remove dust.



For items use on wooden floor, hard surfaces or carpets, it is recommended to Install protective pads under all legs and supports to avoid/prevent from damages/scratches and discoloration.

PAGE 4 OF 4