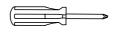
ASSEMBLY INSTRUCTION ITEM NO: 194S9280BR-2 LOVE SEAT

LEGS AND HARDWARE ARE STORED IN THE BOTTOM OF THE SEAT, PLEASE TAKE OUT FOR ASSEMBLY.

NO.	PARTS LIST	QTY	DESCRIPTION
А		1	LOVE SEAT

NO.	HARDWARE LIST	QTY	DESCRIPTION
В	XG-152mm	4	METAL LEGS
С	(-	16	BOLT

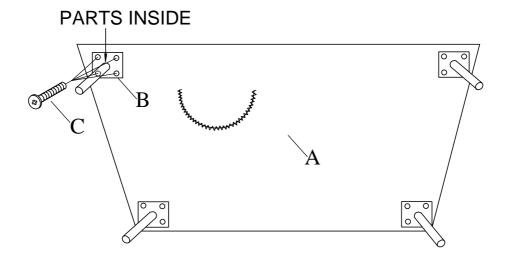
Tool Required (not provided)




MADE IN VIETNAM Page: 1/2

ASSEMBLY INSTRUCTION ITEM NO: 194S9280BR-2 LOVE SEAT

STEP #1



STEP#2



CARE INSTRUCTION FOR LEATHER FURNITURE

In order to maintain the original appearance of your funiture, please follow below care procedures .

°Avoid exposing furniture directly to sunlight or heating and air conditionging outlets. sunlight and/ or exposure to heating and air conditioning outlets will fade/damage leather. Do not place your upholstered furniture too close to windows, radiators, vents and be sure to use window treatments to block the sun's rays

°Wipe with a soft brush to remove dust

MADE IN VIETNAM Page: 2/2