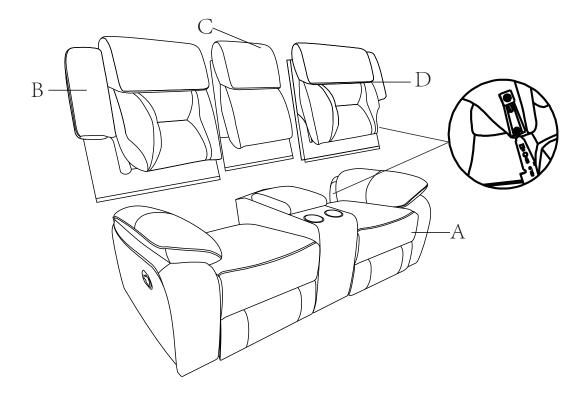
Assembly Instruction ITEM NO.: 194S8229NBE/NDG-2 DOUBLE RECLINING LOVE SEAT WITH CENTER CONSOLE

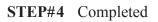
NOTE: Do not use power tools for assembly. Power tools increase the risk of over tightening which leads to splitting or cracking the wood.

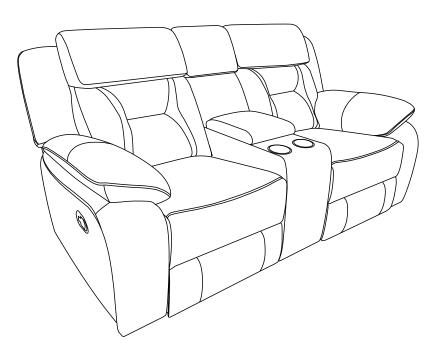
COMPONENT LIST (LOVE SEAT)

NO.	DRAWING	QTY	DESCRIPTION
А		1	SEAT
В		1	LSF BACK REST
С		1	CONSOLE BACK REST
D		1	RSF BACK REST

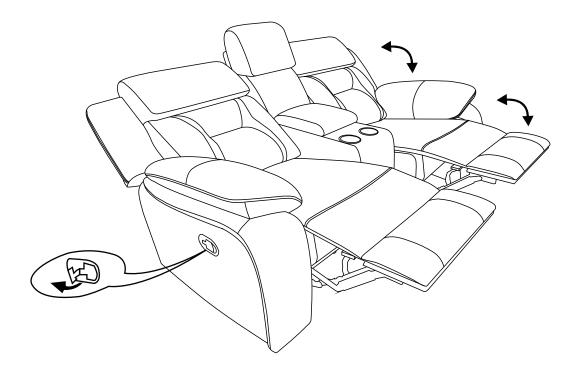
STEP# 1 Attach LSF Back Rest(B) and RSF Back Rest(D) to the Seat (A). STEP# 2 Attach Middle Console Back Rest (C) to the seat(A).







PAGE 2 OF 3



Care Instruction for Leather air Furniture.

In order to maintain the original appearance of your Polished Microfiber furniture, please follow below simple care procedures:

- Avoid exposing furniture directly to sunlight or heating and air conditioning outlets. Sunlight and/or exposure to heating and air conditioning outlets will fade/damage polished microfiber.
- Do not place your upholstered furniture too close to windows, radiators, or vents and be sure to use window, radiators, or vents.
- Vacuum or wipe with a soft brush to remove dust.



For items used on wooden floor, hard surfaces or carpets, it is recommended to install protecve pads under all legs supports to avoid/prevent from damages/scratches discoloration.