CERTIFICATE OF ANALYSIS

CW ANALYTICAL LABORATORIES | 510.545.6984 | 851 81st Avenue, Suite D, Oakland, CA 94621 | License No. C8-0000077-LIC

Sample Name: FS011520 Client: claudiamata Sample Type: Topical Strain: Unknown Product Weight: 55.25 g

Submitted: February 04, 2020 Tested: February 04, 2020 Expires: February 04, 2021 Submitted for: HPLC,



Profiling by Liquid Chromatography - Pass

| (| Cannabinoid | Percent | mg/g T | otal mg | mg/svg L0 | OQ (mg/g) LO | OD (mg/g) | L.C.1 | Status |
|---|-------------|-----------------|-----------------|---------|-----------|--------------|-----------|-------|--------|
| | d9-THC | ND ¹ | ND ¹ | 0.00 | 0.00 | 0.05 | 0.02 | - | Pass |
| | d8-THC | ND^1 | ND^1 | 0.00 | 0.00 | 0.05 | 0.02 | - | Pass |
| | THCA | ND^1 | ND^1 | 0.00 | 0.00 | 0.05 | 0.02 | - | Pass |
| | THCV | ND^1 | ND^1 | 0.00 | 0.00 | 0.05 | 0.02 | - | Pass |
| | THCVA | ND^1 | ND^1 | 0.00 | 0.00 | 0.05 | 0.02 | - | Pass |
| | CBG | ND^1 | ND^1 | 0.00 | 0.00 | 0.05 | 0.02 | - | Pass |
| | CBGA | ND^1 | ND^1 | 0.00 | 0.00 | 0.05 | 0.02 | - | Pass |
| | CBN | ND^1 | ND^1 | 0.00 | 0.00 | 0.05 | 0.02 | - | Pass |
| | CBD | 0.17 | 1.73 | 95.55 | 0.00 | 0.05 | 0.02 | - | Pass |
| | CBDV | ND^1 | ND^1 | 0.00 | 0.00 | 0.05 | 0.02 | - | Pass |
| | CBDA | ND^1 | ND^1 | 0.00 | 0.00 | 0.05 | 0.02 | - | Pass |
| | Total | 0.17 | 1.730 | 95.55 | NA | NA | NA | - | Pass |
| • | Total THC | ND^1 | ND^1 | ND^1 | - | - | - | - | Pass |
| • | Total CBD | 0.17 | 1.73 | 95.55 | - | _ | _ | _ | Pass |




Microbiological Screening -

| | Analysis | Limit of Detection | Action Limits | Status | |
|---------------------|----------|--------------------|---------------|--------|--|
| Shiga-Toxin E. Coli | NA | < 1 cfu/g | cfu/g | | |
| Salmonella | NA | < 1 cfu/g | cfu/g | | |
| Aspergillus | NA | < 1 cfu/g | cfu/g | | |
| Pseudomonas | NA | < 1 cfu/g | cfu/g | | |
| APC | NA | < 1 cfu/g | cfu/g | | |
| E. Coli | NA | < 1 cfu/g | cfu/g | | |
| Coliform | NA | < 1 cfu/g | cfu/g | | |
| Yeast & Mold | NA | < 1 cfu/g | cfu/g | | |

Residual Solvent Analysis -

| Analysis of residual solvents. [SOP-0 | | A 41 1 1 1 1 | 1.00 | 1.00 | 2: : |
|---------------------------------------|------|---------------------|------------|------------|--------|
| Solvent | ug/g | Action Limit (ug/g) | LOQ (ug/g) | LOD (ug/g) | Status |
| Benzene | NT | | | | |
| Chloroform | NT | | | | |
| 1,2-Dichloroethane | NT | | | | |
| Ethylene Oxide | NT | | | | |
| Methylene Chloride | NT | | | | |
| Trichloroethylene | NT | | | | |
| Acetone | NT | | | | |
| Acetonitrile | NT | | | | |
| Ethanol | NT | | | | |
| Ethyl Acetate | NT | | | | |
| Diethyl ether | NT | | | | |
| Heptane | NT | | | | |
| Hexane | NT | | | | |
| Isopropanol | NT | | | | |
| Methanol | NT | | | | |
| N-Butane | NT | | | | |
| Pentane | NT | | | | |
| Propane | NT | | | | |
| Toluene | NT | | | | |
| Total Xylenes | NT | | | | |





HPLC/DAD results are not moisture normalized.

-0% Decarboxylated THC

*LC. = Label Claim in mg/g

Total THC = ((THCA*0.877)+ d9-THC)

Total CBD = ((CBDA*0.877)+ CBD)

¹ND = Not Detected

[&]quot;ND = Not Detected

**Client Limit is self-selected and will be replaced by official CA State limits when they become available

CERTIFICATE OF ANALYSIS

CW ANALYTICAL LABORATORIES | 510.545.6984 | 851 81st Avenue, Suite D, Oakland, CA 94621 | License No. C8-0000077-LIC

Sample Name: FS011520 Client: claudiamata Sample Type: Topical Strain: Unknown Product Weight: 55.25 g

Submitted: February 04, 2020 Tested: February 04, 2020 Expires: February 04, 2021 Submitted for: HPLC,



Chemical Residue Screening -

| Targeted analysis of chemical re | | | Ctatus | | | 100100 | Ctation |
|----------------------------------|------|---|--------|--------------------|------|--|---------|
| | ug/g | LOQ (ug/g)LOD (ug/g) Action Limit (ug/g) | Status | | ug/g | LOQ (ug/g)LOD (ug/g)Action Limit (ug/g) | Status |
| Abamectin | NT | | | Fludioxonil | NT | | |
| Acephate | NT | | | Hexythiazox | NT | | |
| Acequinocyl | NT | | | Imazalil | NT | | |
| Acetamiprid | NT | | | Imidacloprid | NT | | |
| Aldicarb | NT | | | Kresoxim-methyl | NT | | |
| Azoxystrobin | NT | | | Malathion | NT | | |
| Bifenazate | NT | | | Metalaxyl | NT | | |
| Bifenthrin | NT | | | Methiocarb | NT | | |
| Boscalid | NT | | | Methomyl | NT | | |
| Captan | NT | | | Mevinphos | NT | | |
| Carbaryl | NT | | | Myclobutanil | NT | | |
| Carbofuran | NT | | | Naled | NT | | |
| Chlorantraniliprole | NT | | | Oxamyl | NT | | |
| Chlordane | NT | | | Paclobutrazol | NT | | |
| Chlorfenapyr | NT | | | Parathion methyl | NT | | |
| Chlorpyrifos | NT | | | PCNB | NT | | |
| Clofentezine | NT | | | Permethrin | NT | | |
| Coumaphos | NT | | | Phosmet | NT | | |
| Cyfluthrin | NT | | | Piperonyl butoxide | NT | | |
| Cypermethrin | NT | | | Prallethrin | NT | | |
| Daminozide | NT | | | Propiconazole | NT | | |
| Diazinon | NT | | | Propoxur | NT | | |
| Dichlorvos | NT | | | Pyrethrin | NT | | |
| Dimethoate | NT | | | Pyridaben | NT | | |
| Dimethomorph | NT | | | Spinetoram | NT | | |
| thoprophos | NT | | | Spinosad | NT | | |
| Etofenprox | NT | | | Spiromesifen | NT | | |
| Etoxazole | NT | | | Spirotetramat | NT | | |
| enhexamid | NT | | | Spiroxamine | NT | | |
| enoxycarb | NT | | | Tebuconazole | NT | | |
| - enpyroximate | NT | | | Thiacloprid | NT | | |
| Fipronil | NT | | | Thiamethoxam | NT | | |
| Flonicamid | NT | | | Trifloxystrobin | NT | | |

ND = Not Detected

Heavy Metals Profiling -

Analysis of Heavy Metals. [SOP-012] | Date Performed:

ug/g

LOQ(ug/g)

LOD(ug/g)

Action Limit (ug/g)

Status

Cadmium Lead Arsenic Mercury

ND = Not Detected


Water Activity -

Aw Action Limit (Aw) Status

Foreign Material Analysis -

Analysis Status





CERTIFICATE OF ANALYSIS

CW ANALYTICAL LABORATORIES | 510.545.6984 | 851 81st Avenue, Suite D, Oakland, CA 94621 | License No. C8-0000077-LIC

Sample Name: FS011520 Client: claudiamata Sample Type: Topical Strain: Unknown Product Weight: 55.25 g

Submitted: February 04, 2020 Tested: February 04, 2020 Expires: February 04, 2021 Submitted for: HPLC,



Mycotoxin Screening -

| Analysis of Mycotoxins. Date Performed: | | LOQ (mg/g) | LOD (mg/g) | Status | |
|---|----|------------|------------|--------|--|
| Aflatoxin B1 | NT | | | | |
| aflatoxin B2 | NT | | | | |
| Aflatoxin G1 | NT | | | | |
| Aflatoxin G2 | NT | | | | |
| Ochratoxin A | NT | | | | |

<u>Terpene Profiling -</u>

| .,,,,,,,,,,,,,,,,,,,,,,,,,,,,,,, | PPM | mg/g | LOQ (mg/g) | LOD (mg/g) | L.C. ² | Status |
|----------------------------------|-----|------|------------|------------|-------------------|--------|
| b-Myrcene | NT | | | | | |
| | | | | | | |
| | | | | | | |

| a-Bisabolol | NT | | |
|--|----------------|--|--|
| d3-Carene d-Limonene g-Terpinene a-Pinene | NT NT NT | | |
| b-Pinene Camphene | NT NT | | |
| | | | |
| | | | |
| b-Caryophyllene | NT | | |
| Isopulegol Linalool | NT NT | | |
| a-Caryophyllene guaiol | NT NT | | |
| | | | |


a-Terpinene
Total Terpenes

Terpinolene

0.0 PPM

¹ND = Not Detected





NT

NT