# **REFLEX ACTIVE**

# **BOOM SPEAKER** THANK YOU FOR CHOOSING REFLEX ACTIVE!

We know you want to get straight to the music, but please take a minute to read these instructions, they'll help you get the most from your Reflex Active product.

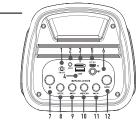
### FEATURES -

- Power switch
- AUX in
- TF card port
- USB port
- Type C charging port
- MIC port
- Play/Pause
  - Next/Vol+
    - Bass

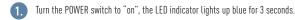
• Light button

Mode button

Previous/Vol -

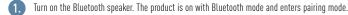


## POWER ON/OFF -



Turn the POWER switch to "off".

## BLUETOOTH MODE -



Then activate Bluetooth on your phone and search for "REF-BOOM". Click manually to connect.

The speaker will automatically reconnect to the last paired device. When the Bluetooth of your device turns on (just turn on the speaker), it will automatically reconnect.

# PLAYING MUSIC & VOLUME CONTROL -

- Short press the Play/Pause to pause/play
- Long press the "-" for PREV
- Long press the "+" for NEXT
- Short press the "-" for VOL-
- Short press the "+" for VOL+

## MODE SWITCHING -

Short press MODE switch to select mode. (Bluetooth/FM/USB/TF/AUX in)

AUX MODE: Connect your phone/music player to the speaker via the provided dual 3.5mm audio cable, then the speaker will automatically recognise it.

USB MODE: Insert a USB stick, the speaker will automatically broadcast music in it.

- TF MODE: Insert a TF card, the speaker will automatically recognise and broadcast MP3 format music in it.
- FM MODE: 1. Press MODE button on the speaker to switch to FM mode. 2. Short press the "PLAY/PAUSE" button once to enter automatic FM channel searching. 3. Long press and to select the desired channels. This may take 2-5 minutes.

#### CARING FOR YOUR PRODUCT

Please follow these simple instructions to keep your speaker looking & sounding great!

#### • Clean product with a damp cloth & mild soap. • Not designed to be submerged in water, should this occur product will malfunction. • Keep away from steam & dust as these may affect quality of performance. • Avoid excessive twisting / turning of charging cable as this can cause malfunction. Contains no serviceable components. Do not attempt to open the speakers or the casing as this may cause harm. Keep away from strong magnetic fields to avoid interference. Please charge the product with input power below 5V/1A, in order to protect the battery. - Please do not use this product in or near water. - Please store or use the product in a normal temperature environment. - Please keep the product away from radiators, stoves, or other sources of heat. - Don't jam the ports of the product, such as charger port, LED port and microphone etc. - In order to protect your hearing and extend the speakers service life, it is not recommended to adjust the volume to the maximum level for a long time.

#### GUARANTEE

Your Reflex Active product is guaranteed against any defective construction or parts for 1 year from date of purchase. Please retain your receipt as proof of purchase. Breakages caused by water damage, accident or mishandling are not covered. This guarantee is in addition to your statutory consumer rights.

In the unlikely event you need to return your Reflex Active product, please contact us and we'll be happy to quide you through the process.

#### IMPORTANT INFORMATION

Enjoy your music, but please stay safe & ensure you stay aware of your surroundings at all times. We advise agaisnt listening to loud music for long periods of time. Do not use this product whilst driving or in other potentially dangerous situations. This product is not a toy, not for use by children. This is a class B product. In a domestic environment, this product may cause radio interference, in which case the user may be required to take adequate measures. Made in China by Peers Hardy UK 1td. Precision House. Starley Way, Birmingham International Business Park, B37 7GN. EU Address, Peers Hardy UK LTD, C/O Global E-commerce Experts, Rijnlanderweg 766, Unit H, 2132 NM, Hoofddorp, Netherlands.

#### **DISPOSAL OF GOODS**

The crossed out wheelie bin symbol is to remind you that waste electrical products, batteries & accumulators should not be disposed of in household waste. If you are unable to reuse or recycle your article it should be disposed of at a civic amenity site or a local authority recycling facility • Do not dispose of your product within household waste • Disposal of the packaging & your product should be done in accordance with local regulations • Batteries are not to be disposed of in municipal waste stream and require separate collection.

#### EU DECLARATION OF CONFORMITY

The full UK & EU declaration of conformity can be viewed online at the following web page: https://www.reflex-active.com/pages/audio-docc



# HELP AND CONTACT -

If you need any help with your product, then please get in touch, we'll be happy to hear from you! We are available Monday - Friday 9am - 4pm.

🔀 Support@Reflex-Active.Com 🧳 +44 (0) 121 524 1400

# COME JOIN US OVER ON SOCIAL! **F** REFLEX.ACTIVE **O** REFLEX.ACTIVE

# MIC FUNCTION

Insert a microphone (6.35mm) to the mic jack to enter mic function.

### BASS -

When playing music, click "BASS" button to switch bass effects. Click again to cancel bass effects.

# Turn on the speaker, click the LED button to switch lights mode. (Not available under FM mode).

LIGHT MODE

### BLUETOOTH MODE -

You can connect two Boom speakers as a pair for stronger stereo and surrounding effect.

- Make sure the Bluetooth function is OFF on your Bluetooth player. 1
- Turn on the two speakers



Long press PLAY/PAUSE button on one of the speakers (this will be the main speaker), both speakers will enter TWS pairing status. Until LED of the main speaker flashes blue and the LED of the auxillary speaker turns blue, the TWS connection is successful.

Then activate the Bluetooth on your phone and search for "REF-BOOM". Click manually to connect. 

## CHARGING

This product has a built-in non-removable and rechargable battery, please use the provided Type C cable to charge.

The power LED indicator turns red when charging and goes out when fully charged.

# SPECIFICATIONS -

Speaker / 4"

Bluetooth Version / V5.0 Output Power / 8W Battery / 3.7V/2000mAh Frequency Range / 100Hz-18KHz Wireless Range / 10m Charging / Type C Input Voltage / 5V/1A Support / BT, TWS, AUX, TF, USB, FM, MIC Jack Product Size / 165 x 155 x 200mm approx