Interior designing is the art of embellishing any space with decorative elements. It enhances theaesthetics of an ambiance to make it pleasant looking for people.

Interior designing

Decorating with rugs is a convenient way to keep your floor safe from scratches and to make your space visually beautiful at the same time. It can enhance the beauty of the ambiance in a variety of ways. Rugs are the unsung heroes of home decor elements.

Decorating with rugs

hand-knotted arteverek rugs E-BOOK HELP GUIDE INTERIOR BRAND VALUES



Importance of rugs in your home

They make your home visually more elegant and attractive

The colors and patterns of different rugs evoke happy hormones in your body

The colors and patterns of different rugs evoke happy hormones in your body

You can also hang rugs on the wall as masterpieces of art

Rugs add warmth and homeliness elements to any space

Rugs enlighten up the room environment

They complement the ambiance

Reinforce the interior décor

Showcase the furniture

We have distinguished expertise in hand-knotted & organic rugs. We use the most appreciated quality wool selected from the best breed of sheep.

Rugs by Arteverk



e-book/help guide home interior

the processing include spinning, Stages

cutting, dyeing, graphic designing, weaving, cleaning, washing, zinjiri, and kinara rafo. A dedicated team sweats from dawn till dusk to provide you the best quality rugs. Arteverk rugs are knitted with loveand care so that you people can adorn your house and convert it into a home. No compromise on quality is guaranteed. Our rugs are affordable for people who have a keen love for hand-woven rugs

Our rugs are 100% organic and life-long durable.

Arteverk rugs are available in a variety of categories

Persian

-Ardebil	-
-Mashad	-
-Yalameh	-

-Bijar -Mir -Hamadan -Sarouk

-Qum -Tabriz

Transitional

-Artemix -Onyx -Morocean -Overdye -Mosaic

Tribal

-Afghan	-Kilim	-Bokhara
-Humna	-Kazak	-Revival

Traditional

-Ariana	-Khotan	-Heritage
-Oushak	-Serenity	-Ziegler

home review

Style Size Color

E-BOOK HELP GUIDE INTERIOR BRAND VALUES

-Kerman -Senneh

-Malayar -Vintage

When it comes to rug buying, the decision is usually not easy. You have to choose the size, color, and style of the rug. And most confusing is the decision of its placement in a space for a perfect pairing.

Sizes

01 02 Up to 4'x 6" 7×10 " 03 04 5' x 8" - 6' x 9" $8' \times 11" - 10' \times 14"$ 05 06 Runners Round

Do not place heavyweight furniture on the rug for a substantial period because it can make indentations on the surface. Lightweight furniture is preferred. You can place rugs in multiple spaces.

Arteverk 2021



e-book/help guide home interior

Bedroom

At the end of an exhausting day, all you want is to lie on your comfy bed. A bedroom is a space at home where a person feels the most relaxed. Your whole fatigue should end on just entering the bedroom, due to the effect of its interior decor. Besides a source of warmth for an ambiance, rugs are the perfect décor element to the entire setting. If you are looking for the best options of rug categories, then visit https://arteverk.com/. It can be a tricky decision to find a floor covering that adorns your spaceexactly as you want. If you feel like something's missing in your bedroom, then placing a rug can be a good idea, though. Now you would be thinking, how can you pair a rug? As every ambiance has a different color scheme, furniture setting, space, and arrangements, etc. Don't have an idea about the pairing of rugs? Then no worries. You can have an expert opinionn from the Arteverk consultation. Home décor ideas, as a bonus point, are also provided to customers.

Bedroom

09/70

].

If you have a large or medium-sized bedroom, you can place 3/4th of the rug under the bed.

2.

The edges of the floor covering can be matched or contrasted with the foot of the bed. In case you dislike bare or empty floors

3.

You can place a runner rug on the sides or in the front of the bed if you have a small bedroom.

to-do list



Early in these cold mornings, when you wake up and sit at the edge of the bed, the idea of putting your feet on the cold floor doesn't seem good enough. A rug placed under the bed is a good alternative. It has several benefits. First, it makes the bedroom look like it's spacious. Second, you don't have to bear cold floors. Enjoy standing barefoot on the rug without getting your feet dirty or cold. hand-knotted arteverek rugs E-BOOK HELP GUIDE INTERIOR BRAND VALUES

home review



You can also place a rug half under the bed and half in front of the bed. If a puffy or couch is in the front of the bed, then the rug under it would be a better choice.

You can place a rug on the side of the bed or under the side table.The pairing of a rug in a bedroom is directly proportional to space, furniture arrangement, and color theme.

Bedroom

Arteverk 2021



e-book/help guide home interior

Kitchen

Placing a rug in your kitchen seems like a little irrelevant choice. But, in reality, the kitchen is one of the most important spots at home. It is a place where a person spends a considerable amount of time. Whether preparing food or washing dishes, the kitchen is a space occupied by you, most of the time. You can give your kitchen a luxurious feel from the collection of our runner rugs. It may not be the first place to appear in mind when you think of decorating with a rug. However, indeed it is the heart of your home. So, practically it should have an element of attractiveness and luxury to make you feel happy whenever you are in this home area. They are best suited for a kitchen space. https:// arteverk.com/shop/?filter_ standard-size=runners&query_ type_standard-size=or



Most kitchen cabinets have neutral colors that give a dull look to the entire setting. To enhance the decorative style, you need rugs of bolder colors to create harmony with the theme. These bright colors would also be convenient to hide different spills and stains.You can place a rug in multiple spaces in a kitchen. Place it under the table or front of the sink, wherever you like. You need to consider the size of your kitchen while making a purchase. hand-knotted arteverek rugs E-BOOK HELP GUIDE INTERIOR BRAND VALUES



If the space is large enough, you should go for a rug that can cover a large part of the kitchen and a smaller one for a smaller area. It should pair with the entire environment of the kitchen togetherwith cabinets and floor.

Arteverk 2021

].

A rug protects the floor. Whether marble or wooden, the floor covering protects it from damage and scratches.

2.

It protects the dishes. If any delicate glass dish falls on the floor mistakenly, it is safe from breakage. It will fall on the rug and wouldn't break.

3.

Walking on a rug will give you a sense of softness and comfort. It will reduce fatigue and exhaustion while doing household chores.

4.

It can reduce the noise of the footsteps. So, you would not be annoyed anymore.

5.

The non-slippery floor will reduce the chances of the foot slipping.

Some of the benefits of placing a rug in your kitchen are as follows:

1.

First of all, you have to think of the reasons to place a rug in your kitchen. So, that you can make a wise choice

2.

Take the measurements of the space in the kitchen.

3.

Choose the material that best fits the setting

4.

Select the size, color, and style of the rug.

5.

The interior decor of the space and the floor covering should go well with each other.

How to choose the perfect rug for a kitchen?



e-book/help guide home interior

Living room

Revive the sophistication of your living room by Arteverk. Rugs can be a game-changer for the entire look of your room. One thing that can adorn your living room is a rug. It will prove to be one of the best choices. Placing it between the seating area or the conversation area is a good idea. You can also sit down on the rug if you don't feel like sitting on the couch. After all, mood changes and a pleasant décor evokes positive emotions. Sometimes a room without a rug looks like a person without shoes. Shoes complete your outfit. Likewise, rugs give the room a finishing touch. Outshine the luxurious impact of your living room. You can place it in multiples spots. In the center of the living room with the sofas and chairs on the rug is a good option. It will create a visually aesthetic look. Most living rooms have rugs. You can have a look at a few of Arteverk rugs. Acknowledge their importance in a living room.

].

A bulky rug is not a preferable choice. So, carefully choose the rug considering the texture of the space.

2.

Don't use too dark or screaming colors to attract attention. Color choice is one of the necessary elements in a home décor plan. The most essential and tricky thing is to create a softer look.

3.

Darker colors need more texture to reduce dullness. Pairing with the rug is the best alternative ever!

to-do list

4.

If you have a large living room area and a large rug, place it in the center. In this way, it will be the center of attraction.

5.

If you have a large space and a small rug, then place it between the sofa layout. To create a breathing space for your feet, you can keep the distance between the edge of the sofa and the rug.

to-do list



There are many things to be considered before placing a rug in your living room. This Arteverk rug is a perfect pairing with the theme of this space. The posters on the wall and the Arteverk masterpiece on the floor seem to be the best partners. hand-knotted arteverek rugs E-BOOK HELP GUIDE INTERIOR BRAND VALUES



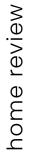
The combination of blue cushions on the sofa and the blue Arteverk rug is well appreciated. The coffee table, sofas, furniture, and Arteverk rug are all artwork in one place.

home review

This multicolored tribal beauty is creating a contrast with the room color. Sometimes you have to choose brighter colors of rug with a dull room color to neutralize the overall effect.

E-BOOK HELP GUIDE INTERIOR BRAND VALUES

Arteverk 2021 hand-knotted arteverek rugs E-BOOK HELP GUIDE INTERIOR BRAND VALUES





This rug goes well with the white wall paint. It is beautifully neutralizing the effect of the brown sofa.



This beautifully woven red and white floral pattern of the Arteverk rug and the view from the window is such a delight to the eyes!

E-BOOK HELP GUIDE INTERIOR BRAND VALUES

Arteverk 2021 hand-knotted arteverek rugs E-BOOK HELP GUIDE INTERIOR BRAND VALUES



It is what we call sophistication with style. Elegant and peaceful environment!



Here the rug is paired with few decorative elements of the room. The red chair, cushions, and the painting on the wall

E-BOOK HELP GUIDE INTERIOR BRAND VALUES

Arteverk 2021 hand-knotted arteverek rugs E-BOOK HELP GUIDE INTERIOR BRAND VALUES



Whoa! Grey sofa and this Arteverk rug are creating their aroma of beauty. The small table, stool, and floor cushion all are looking great!

Another visual example of elegance

Living Room

Arteverk 2021

This mustard color couch and the black and white patterned Arteverk rug is what you call a fantastic contrast.

Living Room

25/70



Black and white are what you call a forever class.

hand-knotted arteverek rugs E-BOOK HELP GUIDE INTERIOR BRAND VALUES

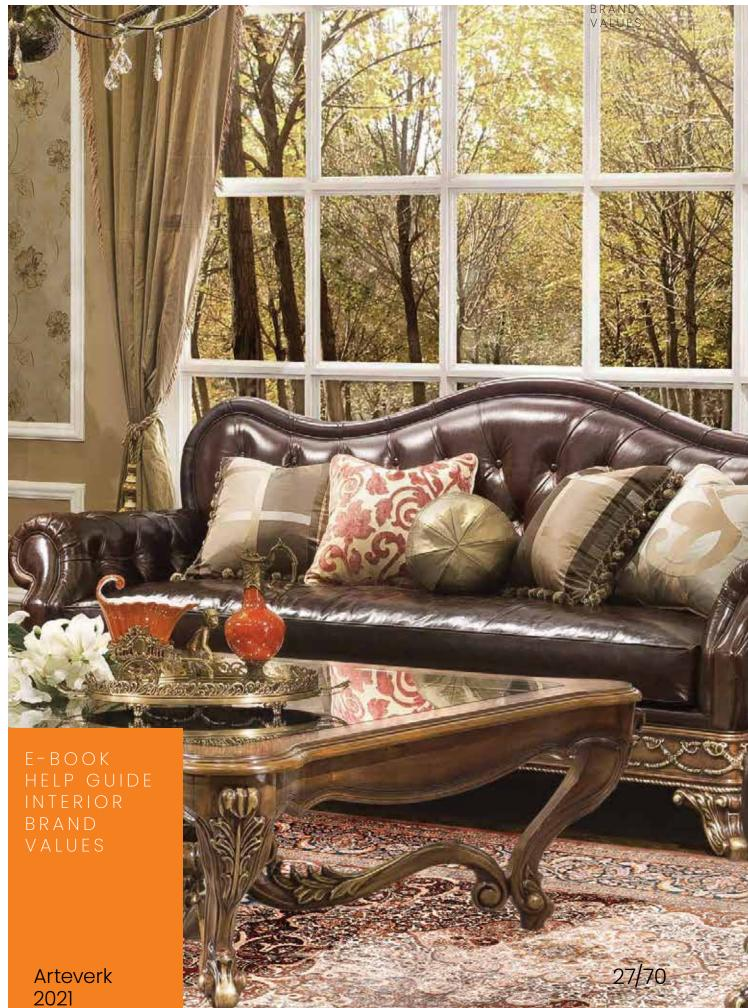


Red is always eye-catching and attention-grabbing. Arteverk has a myriad of rugs in red. Check out https:// arteverk.com/shop/?filter_ primary-color=red&query_type _primary-color=or



Arteverk 2021

E-BOOK HELP GUIDE INTERIOR






27/70




Again a contrast is created here, green cushions, chair, and the Arteverk rug.

Living Room

Arteverk 2021





e-book/help guide home interior

Hallways

A hallway is usually a passage that has doors and windows on its side. You can add life and colors to the dead hallway with the perfect colorful rug. In this way, they will look more welcoming than empty, dull, and boring hallways. Add artistic creativity and colorful elements in the form of timeless rugs of unique designs. In this way, you will enjoy staying in your hallway. Add a feeling of warmth to your corridors. A sort of visual pathway will be created by pairing a rug in a hallway.

and the rest of the second second

31/70

1

-

No.

2



÷.

8

70







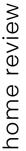




You would find reasons to stay for a while in the hallway so that you can please your eyes with these multicolor patterns of Arteverk rugs.

hand-knotted arteverek rugs

E-BOOK HELP GUIDE INTERIOR BRAND VALUES





Sideboard cabinets need a decorative partner to create artistic vibes. Small and medium-sized rugs can prove to be the best partners. Create contrast by a pairing of colorful hand-knotted rugs and white-colored walls.

E-BOOK HELP GUIDE INTERIOR BRAND VALUES

Arteverk 2021

Place your dining room table and chairs comfortably on the rug



Arteverk










e-book/help guide home interior

Outdoor rugs

When it comes to having a coffee in the evening or taking sun-kissed snaps outside on the terrace or roof, rugs can prove to be a plus one factor. You can enhance the decor of the outdoor space and your mood with the beautiful patterns and colors of the Ateverk rug. Embellish outdoor space with different plant pots, a comfy couch, or a swing and a rug for the perfect combo. Transform your outdoor spaces into dreamy spots to spend time.







Other spaces


E-BOOK HELP GUIDE INTERIOR BRAND VALUES


1

Arteverk


2021















e-book/help guide home interior

Cleaning a rug, not a problem

Arteverk floor coverings can last a lifetime if they are maintained and cleaned daily or from time to time. The first step is to remove the dirt on the rug with a vacuum cleaner on both sides, front, and back. Add soap/detergent into the water.

Do not use hot water because it may shrink the fibers of the rug or fade the color. Apply this solution on the corner to test if this detergent fades the color or not. Then thoroughly apply to the rest of the surface.



Clean it using a sponge or a brush until the detergent runs deep into the rug. Wait 15 to 20 minutes. Rinse thoroughly with a garden hose so that all soap washes out.

E-BOOK HELP GUIDE INTERIOR BRAND VALUES

Arteverk 2021 hand-knotted arteverek rugs E-BOOK HELP GUIDE INTERIOR BRAND VALUES



Then use a squeegee to take out all the water from the rug. In the end, place it somewhere so that it can dry. You can also put it in direct sunlight.

Use a vacuum cleaner or brush to loosen up the fibers Tadaa! It is clean and new like it was the day when you first bought it

Cleaning

Arteverk 2021

If you are a hell of busy or have weekend plans with friends, which means you cannot spare time to clean the rug yourself. Then, it is no longer a problem when you have Arteverk by your side. Avail of the outstanding cleaning service by the experts of Arteverk to enjoy a clean rug and a healthy environment.

Arteverk rug cleaning service

Our rugs are 100% organic and hand-woven. They will cause no harm to your health. So, never worry about your health. Choosing to decorate your home with an Arteverk rug is a wise choice. So, never fear the health issues. Regular cleaning is necessary to maintain a healthy environment.

100% organic nature

We hope that this guide helps you with all aspects of rug pairing in your home. **How helpful was this guide?**

THANK YOU!

Arteverk 2021