

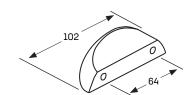


Cadello Crest Timber Handles Installation Instructions

Thank you for your order of Cadello Crest Timber Handles.

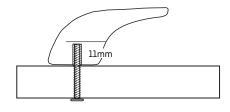
Handmade in the Macedon Ranges, (Victoria) from upcycled timber, It's extremely important that the installation instructions are adhered to to prevent damage and ensure a long lasting handle.

Share your Touch Made handles with us @touch_handles_aus

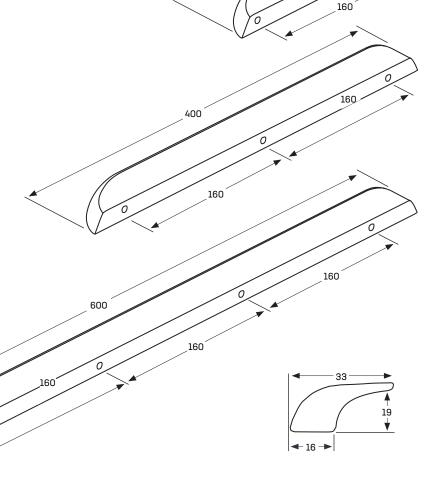


200

MAX PROTRUSION



Check screw length before installing, If the fixing screw is too long it will damage the handle







IMPORTANT

Check screw length before installing, If the fixing screw is too long it will cause damage to the handle.

When installing **DO NOT** over tighten the screw.

Electric & battery operated drills should not be used to fix handles