PEC SHEET

FTB-2/FTB-2 Pro platform

THE MOST COMPACT MULTITECHNOLOGY PLATFORM AVAILABLE FOR THE SUPERTECH



PART OF THE EXFO|FTB ecosystem



TestFlow

Available in a standard or Pro model, the FTB-2 is the most compact solution on the market for 10M-to-100G multitechnology and multiservice testing.

KEY FEATURES

Connects anywhere: USB, mobile, WiFi, virtual private network (VPN) and Bluetooth

Loaded with utilities: equipped with all the tools required to maximize field testing and any third-party application

Like a PC: available with a dual- or quad-core processor and Windows-based operating system

EXFO Connect-compatible: automated asset management; data goes through the cloud and into a dynamic database

RELATED PRODUCT



Fiber inspection scope FIP-400B (WiFi or USB)



THE POWER YOU NEED FOR ADVANCED APPLICATIONS

The FTB-2 delivers all the power of a high-end platform in a conveniently sized, go-anywhere field-testing tool.

APPLICATIONS

Gigabit/10 Gigabit Ethernet configurations

Gigabit Ethernet analyzer, OTDR and optical spectrum analyzer with polarization controller.

Fibre Channel

Fibre Channel is the protocol for the communication structure dedicated to carrying different types of traffic for applications that require first-rate capabilities of storage and technologies.

ROADM commissioning

Insert an OSA within this compact, portable solution for fast and accurate DWDM commissioning and turn up of high-speed networks up to 100/200/400 Gbit/s.

Multiservice testing

Easily turn up, validate and troubleshoot DSn/PDH, SONET/SDH and Ethernet services up to 10 Gbit/s in converged optical networks. Delivering IPTV test capabilities and transmission control protocol (TCP) throughput assessment.

Fiber characterization and troubleshooting

OTDR/iOLM testing combined with fiber endface inspection and optical power measurement for fiber characterization and troubleshooting of any network, including access, LAN/WAN, data center, FTTx, metro, long-haul and ultra-long-haul.

FTTH testing

With a dynamic range of up to 39 dB and enabling power meter and visual fault locator functionalities, the PON FTTx/MDU OTDR module allows fiber installers to seamlessly characterize splitters in PON FTTx and multiple dwelling unit (MDU) applications.

Ethernet testing from 10 Mbit/s to 100 Gbit/s

100% line-rate testing of IP traffic at up to 100G; RFC 2544 and ITU-T Y.1564 Ethernet service activation with full statistics, and packet capture, traffic filtering, ping and traceroute with clear pass/fail verdicts.

CWDM turn-up testing

Integrate CWDM OTDR to test through CWDM-based MUX/DEMUX at ITU-recommended wavelengths.

DWDM testing

Highly accurate and reliable DWDM network commissioning, troubleshooting and channel analysis.

OPTICAL TEST MODULES		FTB-2	FTB-2 PRO
Optical spectrum analyzer	FTBx-5235 FTBx-5245	•	•
Single-ended dispersion analyzer	FTB-5700	•	•
OTDR	FTB-7200D FTB-7300E FTB-7500E FTB-7600E FTBx-720C FTBx-730C FTBx-735C FTBx-750C	• • • • • •	• • • • • • •
OTDR CWDM/DWDM	FTB-7400E FTBx-740C	•	•
OLTS	FTB-3930	•	•

TRANSPORT AND DATACOM TEST MODULE	S	FTB-2	FTB-2 PRO
1G-to-100G high-speed multiservice	FTBx-88260		•
Advanced 100G multiservice	FTBx-88200NGE		•
Versatile 10G multiservice	FTBx-8870/8880		•

Note: Some FTB-2/FTB-2 Pro platforms may require a hardware upgrade to support the FTBx module format.



OPTICAL PLUG-AND-PLAY OPTIONS

The platform features optical plug-and-play options that can be purchased whenever you need them: at the time of your order or later on. In either case, installation is a snap and can be performed by the user without the need for any software update.

Optical power meter

A high-level power meter (GeX) that can measure up to 27 dBm, the highest in the industry. This is essential for hybrid fiber-coaxial (HFC) networks or high-power signals. If used with an auto-lambda/auto-switching compatible light source, the power meter automatically syncs on the same wavelength, thus avoiding any risk of mismatched measurement.

- · Extensive range of connectors
- · Auto-lambda and auto-switching
- · Offers measurement storage and reporting
- · Choice of seven standard or coarse wavelength-division multiplexing (CWDM)-calibrated wavelengths

Visual fault locator (VFL)

The plug-and-play VFL easily identifies breaks, bends, faulty connectors and splices, in addition to other causes of signal loss. This basic, yet essential, troubleshooting tool should be part of every field technician's toolbox. The VFL visually locates and detects faults over distances of up to 5 km by creating a bright-red glow at the exact location of the fault on singlemode or multimode fibers (available with the Optical Power Meter only).

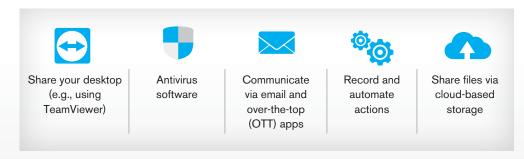


DO MORE!

The Windows 10 operating system allows for a wide choice of third-party applications and supports an extensive range of USB devices.

- Start faster and multitask
- · Use the Office suite
- Connect to printers, cameras, keyboards, mice, and more

Bring your own apps





FIBER CONNECTOR INSPECTION AND CERTIFICATION— THE ESSENTIAL FIRST STEP BEFORE ANY OTDR TESTING

Taking the time to properly inspect a fiber-optic connector using an EXFO fiber inspection scope can prevent a host of issues from arising further down the line, thus saving you time, money and trouble.

The first fully automated fiber inspection scope for the field

Housing a unique automatic focus adjustment system, the FIP-430B USB and FIP-435B WiFi scopes automate each operation in the connector endface inspection sequence, transforming this critical process into one quick and easy step, which can be performed by technicians of all skill levels.

100% automated

1-step process

57% norter test time





FEATURES	USB WIRED	WIRELESS	AUTONOMOUS
	FIP-430B	FIP-435B	FIP-500
Image capture	√	√	√
Five-megapixel CMOS capturing device	√	√	√
Automatic fiber image-centering function and focus adjustment	√	√	√
On-board pass/fail analysis	√	√	√
Pass/fail LED indicator	√	√	√
USB connectivity to an EXFO platform or PC	√	√	X
Wireless connectivity to an EXFO platform or PC	X	√	X
Wireless connectivity to a smartphone	X	√	✓
Manual scanning for multifiber / MPO connectors	√	√	X
Semi-automated multifiber / MPO inspection	√	√	X
Fully automated multifiber / MPO inspection	X	X	√
On-board touch screen	X	X	✓
SmarTips with automated thresholds	X	X	✓
Quick-connect mechanism	X	X	✓

For more information, visit www.EXFO.com/fiberinspection.



SOFTWARE TEST TOOLS

This series of platform-based software testing tools enhance the value of the FTB-2/FTB-2 Pro platform, providing additional testing capabilities without the need for additional modules or units.

EXFO Remote ToolBox

The Remote ToolBox application remotely controls T&D modules installed on the FTB-2 and FTB-2 Pro using a remote PC and an Ethernet connection.

Wireshark—Third-party test tools

This live-network packet-capture utility makes it possible to look *inside* the packets and obtain data, including transmission time, source, destination and protocol type. Users can then diagnose a problem or root out suspicious behavior.

EXpert Test Tools



EXpert VoIP generates a voice-over-IP call directly from the test platform to validate performance during service turn-up and troubleshooting.

- Supports a wide range of signaling protocols, including SIP, SCCP, H.248/Megaco and H.323
- · Supports mean-opinion-score (MOS) and R-factor quality metrics
- · Simplifies testing with configurable pass/fail thresholds and RTP metrics



EXpert IP integrates six commonly used datacom test tools into one platform-based application to ensure that field technicians are prepared for a wide range of testing needs.

- · Rapidly performs debugging sequences with VLAN scan and LAN discovery
- · Validates end-to-end ping and traceroute
- · Verifies file-transfer-protocol (FTP) performance and hypertext-transfer-protocol (HTTP) availability



This powerful Internet-protocol-television (IPTV) quality assessment solution enables set-top box emulation and passive monitoring of IPTV streams, allowing for quick and easy pass/fail verification of IPTV installations.

- · Real-time video preview
- · Analyzes up to 10 video streams
- · Comprehensive quality-of-service (QoS) and quality-of-experience (QoE) metrics, including the MOS score

Software applications

Connector Max

Providing lightning-fast results during the first step of fiber-link testing, ConnectorMax2 is a powerful, platform-based automated inspection application that delivers quick pass/fail assessment of connector endfaces, and which is specifically designed to save both time and money in the field.



Consolidated data management and post-processing tool designed to increase reporting productivity for connector endface inspection and all types of optical-layer testing: intelligent Optical Link Mapper (iOLM), OTDR, ORL, loss, PMD and chromatic dispersion (CD).

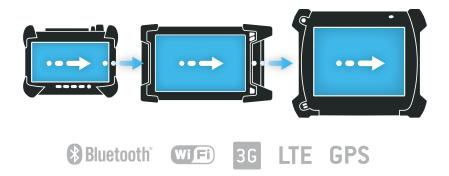


EXFO Multilink is a multi-user, multimodule and multiplatform client software application for remote controlled access of T&D modules on the FTB-2 and select optical modules (FTBx-1750, FTBx-3500, and FTBx-9150/FTBx-9160), through a centralized dashboard featuring an easy-to-use GUI.



CONNECTED ANYWHERE, ANYTIME

The value of connectivity resides in the ability to connect your platform anywhere, at any time. This is why we've equipped our platforms with technology offering unprecedented flexibility. Whether you need to transfer data to the cloud or interface with a smart device, you'll have the capability needed.





Secure VPN communications

With Microsoft VPN on the FTB platforms, or the ability to install and configure any VPN client solution defined by your IT department on it, secure communications are now within your reach.



3G/LTE mobility

Get connected wherever you are: choose any Windows-supported 3G/LTE USB dongle and connect to your wireless service provider.



Remote control

Use remote assistance to troubleshoot units in the field, trigger tests remotely, or help a technician with a problem. Working without it is hard to imagine.



Instant messaging

Because our platforms are Windows-based, they function just like PCs. You can even use chat tools to quickly communicate with your team members (Skype comes preinstalled).

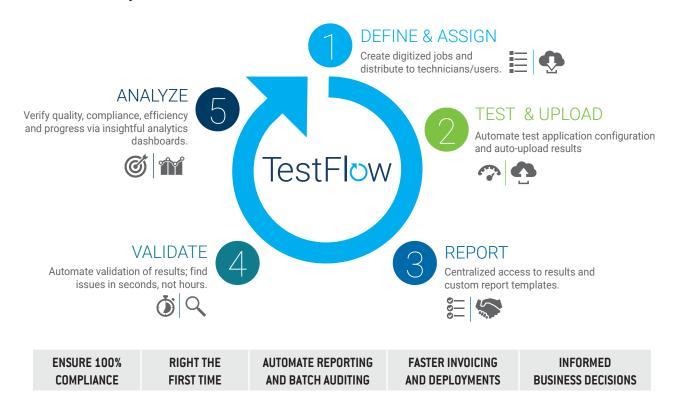


TestFlow

CLOUD-BASED FIELD TEST MANAGEMENT SOLUTION—GET MORE FROM FastReporter WITH TestFlow

The TestFlow process

Whether you are a field technician, a site lead or a project manager, you can benefit from TestFlow.



Get your free trial today or for more info: **EXFO.com/TestFlow**



EXFO Connect

EXFO CONNECT MAKES YOUR DATA MEAN BUSINESS

EXFO Connect completely redefines integrated testing with its cloud-hosted solution. Equipped with powerful database and application technologies, EXFO Connect provides an automated, secure environment that links together your EXFO test instruments and centralizes captured data across your organization. With its powerful correlation engine, EXFO Connect enables you to convert captured data into actionable information through customized test-data reporting and features that streamline test operations from build-out to maintenance.

Test Equipment Manager

EXFO Connect's Test Equipment Manager is an automated application that centralizes the management of all EXFO test instruments. A repository for software loads, licenses and platform profiles, it helps managers handle constant demand for software updates. It also keeps track of equipment and ensures field technicians are equipped with up-to-date capabilities.





Test Data Manager

EXFO Connect's Test Data Manager is an automated application that provides a secure and centralized environment in which test data is collected, archived and referenced for future use. With test results at their fingertips, managers can create birth certificates, generate reports and set benchmarks.

FTB Anywhere: Floating test licenses

FTB Anywhere™ is a shared test-license capability for the award-winning FTB Ecosystem. This unique approach to delivering advanced test applications enables network operators to purchase a specific number of cloud-hosted licenses that can be shared instantly with their technicians, wherever they happen to be.





DESIGNED FOR HIGH-SPEED AND MULTISERVICE

- 1 Power on/off
- 2 Switch application
- 3 Keyboard/screen capture
- 4 Battery LED
- Stylus
- 6 Display port
- 7 Headset jack
- 8 Speaker
- 9 USB 2.0 port

- 1 GigE port
- USB 3.0 port
- 2 Power meter and VFL
- 13 Two slots to house modules
- 14 Module screws
- 15 AC adapter
- 16 Kensington security lock slot
- Back stand
- 18 Battery compartment













TECHNICAL SPECIFICATIONS ^a	FTB-2	FTB-2 PRO
Mainframe	Dual-core processor / 4 GB RAM / Windows 10	Quad-core processor / 4 GB RAM / Windows 10
Display	Touchscreen, color, 1280 \times 800 TFT 256 mm (10.1 in)	Touchscreen, color, 1280 \times 800 TFT 256 mm (10.1 in)
Interfaces	RJ45 LAN 10/100/1000 Mbit/s USB 2.0 ports (2) USB 3.0 port (1) Display port Headset jack	RJ45 LAN 10/100/1000 Mbit/s USB 2.0 ports (2) USB 3.0 port (1) Display port Headset jack
Storage (internal flash memory)	128 GB	128 GB
Battery	One rechargeable Li-ion smart battery	Two rechargeable Li-ion smart batteries
Power supply	AC/DC adapter, input:	AC/DC adapter, input:

GENERAL SPECIFICATIONS	
Size (H x W x D)	199 mm \times 333 mm \times 119 mm (7 13 /16 in \times 13 1 /8 in \times 4 11 /16 in)
Weight ^b	3 kg (6.6 lb)
Temperature Operating Storage °	0 °C to 50 °C (32 °F to 122 °F) -40 °C to 60 °C (-40 °F to 140 °F)
Relative humidity	≤95 % non-condensing

BUILT-IN POWER METER SPECIFICATIONS (GeX) (optional) d	
Calibrated wavelengths (nm)	850, 1300, 1310, 1490, 1550, 1625, 1650
Optional CWDM calibrated wavelengths (nm)	1270, 1290, 1310, 1330, 1350, 1370, 1390, 1410, 1430, 1450, 1470, 1490, 1510, 1530, 1550, 1570, 1590, 1610, 1383, 1625
Power range (dBm) ^e	27 to -50
Uncertainty (%) e, f	±5 % ± 10 nW
Display resolution (dB)	0.01 = max to -40 dBm 0.1 = -40 dBm to -50 dBm

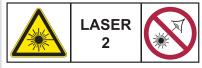
VISUAL FAULT LOCATOR (VFL) (optional)

Laser, 650 nm \pm 10 nm

CW/Modulate 1 Hz

Typical \boldsymbol{P}_{out} in 62.5/125 μm : > -1.5 dBm (0.7 mW)

LASER SAFETY



The test modules that you use with your unit may have different laser classes. Refer to the module's documentation for exact information.

- a. All specifications valid at 23 °C (73 °F).
- b. Platform without batteries or modules. FTB-2 weight with battery: 3.4 kg (7.6 lb); FTB-2 Pro weight with battery: 3.9 kg (8.6 lb).
- c. Not including internal batteries. Battery storage temperatures: -20 °C to 60 °C (-4 °F to 140 °F) for shipping and -20 °C to 45 °C (-4 °F to 113 °F) for long-term storage.
- d. At 23 $^{\circ}$ C \pm 1 $^{\circ}$ C, 1550 nm and FC connector. With modules in idle mode. Battery-operated after warm-up.
- e. Typical.
- f. At calibration conditions.



ORDERING INFORMATION FTB-2-XX-XX-XX-XX-XX-XX-XX Display ... Software option S1 = Standard display 00 = Without any software option S2 = Enhanced display for outdoor use IPT = Ping and traceroute functionalities EXpert-VolP = RTP-based call testing software application, including packet loss analysis, jitter measurement and complete voice quality 128G = 128 GB internal memory (flash) metrics EXpert-IP = IP/Ethernet test suite, with tests including FTP performance, WiFi/Bluetooth option HTTP availability, VLAN scan, LAN discovery, ping, traceroute 00 = Without RF option enabled and IP/Ethernet port statistics (license for a single platform) RF = With RF option/capability EXpert-IPTV = IPTV test suite NRF = Without RF hardware components a EXpert-TPP-Bundle = Triple-play bundle for voice, video and data testing; includes EXpert IP Test Tools, EXpert IPTV Test Tools, Power meter/VFL EXpert VoIP Test Tools and EXpert SIP 00 = Without power meter VPM2X = VFL platform; PM; GeX detector EXpert-SIP = SIP call-signaling support EXpert-SCCP = SCCP call-signaling support VPM2X-CWDM = VFL platform; PM; GeX detector; CWDM EXpert-H.323 = H.323 call-signaling support wavelengths calibrated EXpert-H.248 = H.248/Megaco call-signaling support of Connector adapter b FR2-PL = FastReporter 2 Software FOA-12 = Biconic Fiber characterization package FOA-14 = NEC D4: PC, SPC, UPC FR2-PL-LB = FastReporter 2 Software FOA-16 = SMA/905, SMA-906Fiber characterization package and iOLM Loopback mode FOA-22 = FC/PC, FC/SPC, FC/UPC, FC/APC Automation = Support of remote and local access to instrument using SCPI FOA-28 = DIN 47256, DIN 47256/APC FOA-32 = ST: ST/PC, ST/SPC, ST/UPC Inspection scope base tips d FOA-54 = SC: SC/PC, SC/SPC, SC/UPC, SC/APC) APC = Includes FIPT-400-U25MA and FIPT-400-SC-APC FOA-78 = Radiall EC UPC = Includes FIPT-400-U25M and FIPT-400-FC-SC FOA-96B = E-2000 E-2000/APC Inspection scope models FOA-98 = LC00 = Without inspection scope FOA-99 = MUFP430B = Automated analysis digital video inspection scope e Automated focus Automated pass/fail analysis Triple magnification Autocentering FP435B = Wireless analysis digital video inspection scope e, f Automated focus Automated pass/fail analysis Triple magnification Example: FTB-2-S1-128G-RF-VPM2X-CWDM-FOA-22-FP430B-APC-FR2-PL-LB Autocentering

- a. Only available with S1 standard display
- b. Available if EXpert VoIP is selected.
- c. Available if EXpert VoIP is selected.
- d. Available if inspection scope is selected.
- e. Includes ConnectorMax2 software.
- f. Requires RF capability (WiFi and Bluetooth hardware option).



ORDERING INFORMATION FTB-2-Pro-XX-XX-XX-XX-XX-XX-XX Display ... Software option S1 = Standard display 00 = Without any software option S2 = Enhanced display for outdoor use IPT = Ping and traceroute functionalities EXpert-VolP = RTP-based call testing software application, including packet loss analysis, jitter measurement and complete 128G = 128 GB internal memory (flash) voice quality metrics EXpert-IP = IP/Ethernet test suite, with tests including FTP performance, WiFi/Bluetooth option HTTP availability, VLAN scan, LAN discovery, ping, traceroute 00 = Without RF option enabled and IP/Ethernet port statistics (license for a single platform) RF = With RF option/capability EXpert-IPTV = IPTV test suite NRF = Without RF hardware components a EXpert-TPP-Bundle = Triple-play bundle for voice, video and data testing; includes EXpert IP Test Tools, EXpert IPTV Test Power meter/VFL Tools, EXpert VoIP Test Tools and EXpert SIP 00 = Without power meter VPM2X = VFL platform; PM; GeX detector EXpert-SIP = SIP call-signaling support EXpert-SCCP = SCCP call-signaling support VPM2X-CWDM = VFL platform; PM; GeX detector; CWDM EXpert-H.323 = H.323 call-signaling support wavelengths calibrated EXpert-H.248 = H.248/Megaco call-signaling support of Connector adapter to FR2-PL = FastReporter 2 Software FOA-12 = Biconic Fiber characterization package FOA-14 = NEC D4: PC, SPC, UPC FR2-PL-LB = FastReporter 2 Software FOA-16 = SMA/905, SMA-906 Fiber characterization package and iOLM Loopback mode FOA-22 = FC/PC, FC/SPC, FC/UPC, FC/APC FOA-28 = DIN 47256, DIN 47256/APC Inspection scope base tips of the last APC = Includes FIPT-400-U25MA and FIPT-400-SC-APC FOA-32 = ST: ST/PC, ST/SPC, ST/UPC FOA-54 = SC: SC/PC, SC/SPC, SC/UPC, SC/APC) UPC = Includes FIPT-400-U25M and FIPT-400-FC-SC FOA-78 = Radiall EC Inspection scope models FOA-96B = E-2000 E-2000/APC 00 = Without inspection scope FOA-98 = LCFP430B = Automated analysis digital video inspection scope e FOA-99 = MUAutomated focus Automated pass/fail analysis Triple magnification Autocentering FP435B = Wireless analysis digital video inspection scope e, f Automated focus Automated pass/fail analysis Triple magnification Example: FTB-2-Pro-S1-128G-RF-VPM2X-FOA-54-FP435B-APC-EXPERT-IP Autocentering

- a. Only available with S1 standard display
- b. Available if power meter is selected
- c. Available if EXpert VoIP selected
- d. Available if inspection scope is selected.
- e. Includes ConnectorMax2 software.

T+1 418 683-0211 Toll-free +1 800 663-3936 (USA and Canada) **EXFO** headquarters

EXFO serves over 2000 customers in more than 100 countries. To find your local office contact details, please go to www.EXFO.com/contact.

For the most recent patent marking information, please visit www.EXFO.com/patent. EXFO is certified ISO 9001 and attests to the quality of these products. EXFO has made every effort to ensure that the information contained in this specification sheet is accurate. However, we accept no responsibility for any errors or omissions, and we reserve the right to modify design, characteristics and products at any time without obligation. Units of measurement in this document conform to SI standards and practices. In addition, all of EXFO's manufactured products are compliant with the European Union's WEEE directive. For more information, please visit www.EXFO.com/recycle. Contact EXFO for prices and availability or to obtain the phone number of your local EXFO distributor.

For the most recent version of this spec sheet, please go to www.EXFO.com/specs.

In case of discrepancy, the web version takes precedence over any printed literature

