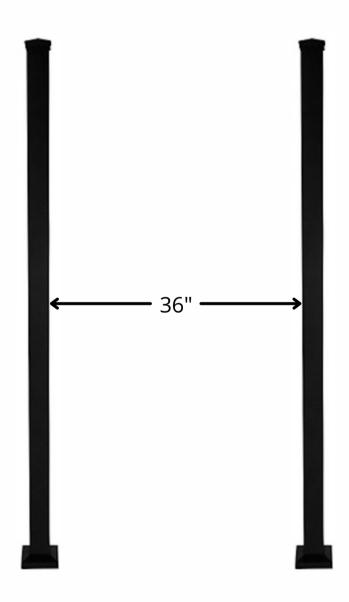
STEP ONE

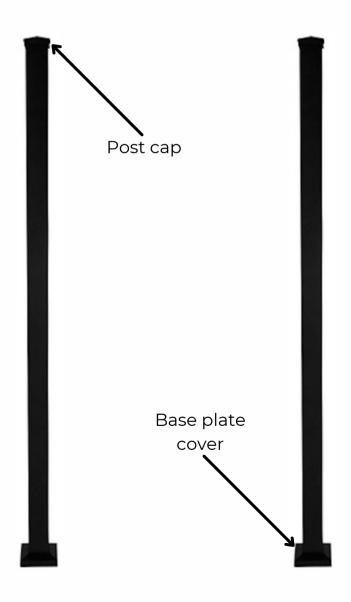
Space posts 36" apart, measuring from inside edge of post. Secure with (4) structural screws per post.



STEP TWO

Mount post caps over top of post and press down.

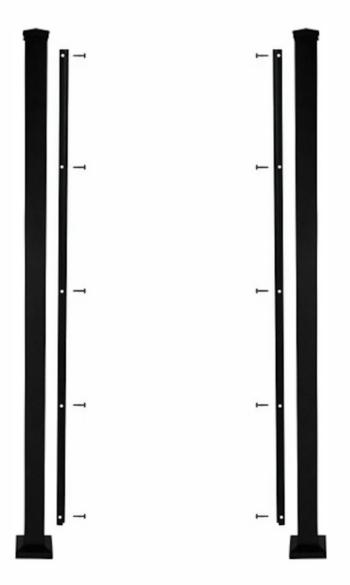
Install (2) piece base plate cover around base of post.



STEP THREE

Install mounting channel into each post with (10) self-tapping screws provided.

We recommend a 3.25" gap from surface to channel.



STEP FOUR

Secure privacy screen to mounting channels through pre-drilled holes with (10) screws and nuts provided.

