Key Limes and Palm Trees

A TOP DOWN SHAWL MADE WITH TANGLED POETS MINI SKEINS



Heather Breadner | © for personal use | December 2019

Materials:

5 x Tangled Poets Mini Skeins (30 grams/110 yards each) – sample was knit with 3 tonals, and 2 variegated colour ways

4.5 mm circular needles - 24 inch

Stitch Markers (4)

GAUGE: FINISHED MEASUREMENTS:

Not critical, we achieved 20 sts/4 inches 60 inch wingspan/42 inch depth after blocking

Arrange your mini skeins from darkest to lightest shades

(MC) begin the top down shawl with a Garter Tab:

Cast on 3 sts, k 11 rows. Turn your work 90 degrees and pick up 5 sts along the edge, turn your work 90 degrees and pick up 3 sts along the end, you will have 11 sts on your needle. The work the **Set Up Row:** k3, pm, p1, pm, k3, pm, p1, pm, k3

(All charts are on page 9 & 10)

BEACH LACE SECTION (CHART A)

Note: Written instructions are provided, as well as charted.

Row 1: k3, sm, yo, k to m, yo, sm, k3, sm, yo, k to m, yo, sm, k3 (15 sts)

Row 2 & all WS rows: k3, sm, p to m, sm, k3, sm, p to m, sm, k3

Row 3: k₃, sm, yo, k to m, yo, sm, k₃, sm, yo, k to m, yo, sm, k₃ (19 sts)

Row 5: k₃, sm, yo, k to m, yo, sm, k₃, sm, yo, k to m, yo, sm, k₃ (23 sts)

Row 7: k3, sm, yo, k2, yo, ssk, k3, yo, sm, k3, sm, yo, k3, k2tog, yo, k2, yo, sm, k3 (27 sts)

Row 9: k3, sm, yo, k1, k2tog, yo, k1, yo, ssk, k3, yo, sm, k3, sm, yo, k3, k2tog, yo, k1, yo, ssk, k1, yo, sm, k3 (31 sts)

Row 11: k3, sm, yo, k3, k2tog, yo, k6, yo, sm, k3, sm, yo, k6, yo, ssk, k3, yo, sm, k3 (35 sts)

Row 13:	Same as Row 5	(39 sts)
Row 15:	Same as Row 5	(43 sts)
Row 17:	k3, sm, y0, k2, (y0, ssk, k4) twice, y0, ssk, k1, y0, sm, k3, sm, y0, k1, (k2tog, y0, k4) twice, k2tog, y0, k2, y0, sm,	k3 (47 sts)
Row 19:	k3, sm, y0, k1, (k2tog, y0, k1, y0, ssk, k1) three times, y0, sm, k3, sm, y0, (k1, k2tog, y0, k1, y0, ssk, three times, l	kı, yo, sm, k3 (51 sts)
Row 21:	k3, sm, y0, k3, (k2tog, y0, k4) three times, y0, sm, k3, sm, y0, (k4, y0, ssk) three times, k3, y0, sm, k3	(55 sts)
Row 23:	Same as Row 5	(59 sts)
Row 25:	Same as Row 5	(63 sts)
Row 27:	k3, sm, y0, k1, (y0, ssk, k4) four times, y0, ssk, y0, sm, k3, sm, y0, (k2tog, y0, k4) four times, k2tog, y0, k1, y0, ss	m, k3 (67 sts)
Row 29:	k3, sm, yo, (k2tog, yo, k1, yo, ssk, k1) four times, k2tog, yo, k1, yo, ssk, yo, sm, k3, sm, yo, (k2tog, yo, k1, yo, ssk, k2tog, yo, k1, yo, ssk, yo, sm, k3	kı) four times, (71 sts)
Row 31:	k3, sm, y0, k2, (k2tog, y0, k4) four times, k2tog, y0, k3, y0, sm, k3, sm, y0, k3, (y0, ssk, k4) four times, y0, ssk, k	2, yo, sm, k3
		(75 sts)
Row 33:	Same as Row 5	(75 sts) (79 sts)
Row 33: Row 35:	Same as Row 5 Same as Row 5	
		(79 sts)
Row 35:	Same as Row 5	(79 sts) (83 sts) (87 sts)
Row 35: Row 37:	Same as Row 5 k3, sm, yo, (k4, yo, ssk) six times, k1, yo, sm, k3, sm, yo, k1, (ssk, yo, k4) six times, yo, sm, k3	(79 sts) (83 sts) (87 sts) , sm, k3

Row 45: Same as Row 5 (103 sts)

BEGIN FADING INTO YOUR NEXT MINI SKEIN (we used the darkest variegated in the sample) MC, and CC1

Attach CC1 (Second Mini Skein)

Row 46 (CC1):	knit, slipping markers as you come to them	
Row 47 (CC1):	k3, sm, yo, k to m, yo, sm, k3, sm, yo, k to m, yo, sm, k3	(107 sts)
Row 48 (MC):	knit, slipping markers as you come to them	
Row 49 (MC):	K ₃ , sm, yo, k to m, yo, sm, k ₃ , sm, yo, k to m, yo, sm, k ₃	(111 sts)
Row 50 (CC1):	knit, slipping markers as you come to them	
Row 51 (CC1):	k3, sm, yo, k to m, yo, sm, k3, sm, yo, k to m, yo, sm, k3	(115 sts)
Row 52 (MC):	knit, slipping markers as you come to them	
Row 53 (MC):	k3, sm, yo, k to m, yo, sm, k3, sm, yo, k to m, yo, sm, k3	(119 sts)
Row 54 (CC1):	knit, slipping markers as you come to them	
Row 55 (CC1):	k3, sm, yo, k to m, yo, sm, k3, sm, yo, k to m, yo, sm, k3	(123 sts)
Row 56 (MC):	knit, slipping markers as you come to them	
Row 57 (MC):	k3, sm, yo, k to m, yo, sm, k3, sm, yo, k to m, yo, sm, k3 (you can break MC at this point)	(127 sts)
Row 58 (CC1):	knit, slipping markers as you come to them	

BEGIN WAVES AND MORE WAVES LACE SECTION (CC1)-CHART B

k₃, sm, y₀, k₁, y₀, sl₁, k₂tog, psso, (k₃, y₀, k₁, y₀, k₃, sl₁, k₂tog, psso) rep five times, k₃, y₀, k₁, y₀, sm, k₃, sm, y₀, k₁, y₀, k₃, Row 59: (sl 1, k2tog, psso, k3, yo, k1, yo, k3) rep five times, sl 1, k2tog, psso, k3, yo, k1, yo, sm, k3 (131 sts) Row 60 and all WS rows in this section: k₃, sm, p to m, sm, k₃, sm, p to m, sm, k₃ Row 61: k₃, sm, y₀, k₃, y₀, k₂, sl₁, k₂tog, psso, k₁ (k₁, y₀, k₃, y₀, k₂, sl₁, k₂tog, psso, k₁) rep five times, k₁, y₀, k₃, y₀, sm, k₃, sm, y₀, k₃, y₀, k₁ (k₁, sl₁, k₂tog, psso, k₂, y₀, k₃, y₀, k₁) rep five times, k₁, sl₁, k₂tog, psso, k₂, y₀, k₃, y₀, sm, k₃ (135 sts) Row 63: k₃, sm, y₀, k₅, y₀, k₁, sl₁, k₂tog, psso, k₁, y₀ (k₅, y₀, k₁, sl₁, k₂tog, psso, k₁, y₀) rep five times, k₅, y₀, sm, k₃, sm, y₀, k₅, (y₀, kı, sl ı, k2tog, psso, kı, yo, k5) rep five times, k2, sl ı, k2tog, psso, kı, yo, k5, yo, sm, k3 (139 sts) Row 65: k3, sm, yo, k7, yo, sl 1, k2tog, psso, yo, k2, (k5, yo, sl 1, k2tog, psso, yo, k2) rep five times, k5, yo, sm, k3, sm, yo, k5 (k2, yo, sl 1, k2tog, psso, yo, k5) rep 5 times, k2, yo, sl 1, k2tog, psso, yo, k7, yo, sm, k3 (143 sts) Row 67: k₃, sm, y₀, k₅, y₀, k₃, sl₁, k₂tog, psso, k₃, y₀, (k₁, y₀, k₃, sl₁, k₂tog, psso, k₃, y₀) rep five times, k₅, y₀, sm, k₃, sm, y₀, k₅, (y₀, k₄, sm, y₀, k₅, y₀, sm, k₄, sm, y₀, k₅, (y₀, sm, k₄, sm, y₀, k₅, y₀, sm, k₅, y₀, sm, k₅, y₀, sm, k₇, sm, y₀, k₇, y₀, sm, k₈, sm, y₀, k₇, y₀, sm, k₈, sm, y₀, k₇, y₀, sm, k₈, sm, y₀, k₃, sl ₁, k₂tog, psso, k₃, yo, k₁) rep five times, yo, k₃, sl ₁, k₂tog, psso, k₃, yo, k₅, yo, sm, k₃ (147 sts) Row 69: k₃, sm, y₀, k₇, y₀, k₂, sl₁, k₂tog, pss₀, k₂, y₀, k₂, (k₁, y₀, k₂, sl₁, k₂tog, pss₀, k₂, y₀, k₂) rep five times, k₅, y₀, sm, k₃, sm, y₀, k₅, (k₂, y₀, k₂, sl₁, k₂tog, psso, k₂, y₀, k₁) rep five times, k₂, y₀, k₂, sl₁, k₂tog, psso, k₂, y₀, k₇, y₀, sm, k₃ (151 sts) Row 71: k₃, sm, y₀, k₉, y₀, k₁, sl₁, k₂tog, psso, k₁, y₀, k₄, (k₁, y₀, k₁, sl₁, k₂tog, psso, k₁, y₀, k₄) rep five times, k₅, y₀, sm, k₃, sm, y₀, k5, (k4, y0, k1, sl 1, k2tog, psso, k1, y0, k1) rep five times, k4, y0, k1, sl 1, k2tog, psso, k1, y0, k9, y0, sm, k3 (155 sts) Row 73: k₃, sm, y₀, k₁₁, y₀, sl₁, k₂tog, psso, y₀, k₆, (k₁, y₀, sl₁, k₂tog, psso, y₀, k₆) rep five times, k₅, y₀, sm, k₃, sm, y₀, k₅, (k₆, y₀, sl 1, k2tog, psso, yo, k1) rep five times, k6, yo, sl 1, k2tog, psso, yo, k11, yo, sm, k3 (159 sts) Row 75: k₃, sm, y₀, k to m, y₀, sm, k₃, sm, y₀, k to m, y₀, sm, k₃ (163 sts)

Attach your next tonal mini (CC2)

k₃, sm, y₀, k to m, y₀, sm, k₃, sm, y₀, k to m, y₀, sm, k₃

Row 77:

(167 sts)

BEGIN SECOND FADE SECTION (CC1 and CC2)

(RS) Row 79 (CC₂): k₃, sm, yo, k to m, yo, sm, k₃, sm, yo, k to m, yo, sm, k₃ (171 sts)

(WS) Row 80 (CC1): knit, slipping markers as you come to them

knit, slipping markers as you come to them

(WS) Row 78 (CC₂):

(RS) Row 81 (CC1): k3, sm, yo, k to m, yo, sm, k3, sm, yo, k to m, yo, sm, k3 (175 sts)

(WS) Row 82 (CC2): knit, slipping markers as you come to them

(RS) Row 83 (CC₂): k₃, sm, yo, k to m, yo, sm, k₃, sm, yo, k to m, yo, sm, k₃ (179 sts)

(WS) Row 84 (CC1): knit, slipping markers as you come to them

(RS) Row 85 (CC1): k3, sm, yo, k to m, yo, sm, k3, sm, yo, k to m, yo, sm, k3 (183 sts)

(WS) Row 86 (CC₂): knit, slipping markers as you come to them

(RS) Row 87 (CC₂): k₃, sm, yo, k to m, yo, sm, k₃, sm, yo, k to m, yo, sm, k₃ (187 sts)

(WS) Row 88 (CC1): knit, slipping markers as you come to them

(RS) Row 89 (CC1): k3, sm, yo, k to m, yo, sm, k3, sm, yo, k to m, yo, sm, k3 you can break CC1 at this point (191 sts)

(WS) Row 90 (CC2) knit, slipping markers as you come to them

BEGIN HAMMOCK LACE SECTION (CC2) - CHART C

Row 91: k3, sm, yo, k1, (yo,ssk, yo, ssk, k1, k2tog, yo, k2tog, yo, k1) rep to next marker, yo, sm, k3, sm, yo, (k1, yo, ssk, yo, ssk, k1, k2tog, yo, k2tog, yo) rep to 1 st before last marker, k1, yo, k3 (195 sts)

Row 93: k3, sm, yo, k3, (yo, ssk, yo, sl 1, k2tog, psso, yo, k2tog, yo, k3) rep to next marker, yo, sm, k3, sm, yo, (k3, yo, ssk, yo, sl 1, k2tog, psso, yo, k2tog, yo) rep to 3 sts before the last marker, k3, yo, k3 (199 sts)

Row 95: k3, sm, yo, k3, (yo, ssk, yo, ssk, k1, k2tog, yo, k2tog, yo, k1) repeat to 2 sts before the next marker, yo, ssk, yo, sm, k3, sm, yo, k2tog, yo, (k1, yo, ssk, yo, ssk, k1, k2tog, yo, k2tog, yo) rep to 3 sts before the last marker, k1, yo, ssk, yo, sm, k3 (203 sts)

Row 97: k3, sm, yo, k2tog, yo, k3, (yo, ssk, yo, sl 1, k2tog, psso, yo, k2tog, yo, k3) repeat to 2 sts before the next marker, yo, ssk, yo, sm, k3, sm, yo, k2tog, yo, (k3, yo, ssk, yo, sl 1, k2tog, psso, yo, k2tog, yo) repeat 5 sts before the last marker, k3, yo, ssk, yo, sm, k3 (207 sts)

Row 99: k3, sm, yo, k2tog, yo, k1, (yo, ssk, yo, ssk, k1, k2tog, yo, k2tog, yo, k1) repeat to 4 sts before the next marker, yo, ssk, yo, ssk, yo, ssk, yo, ssk, yo, ssk, yo, ssk, k1, k2tog, yo, ssk, k1, k2tog, yo, k2tog, yo, repeat to 5 sts before the last marker, k1, yo, ssk, yo, ssk, yo, sm, k3

(211 sts)

Row 101: k3, sm, yo, k2, k2tog, yo, k3, (yo, ssk, yo, sl 1, k2tog, psso, yo, k2tog, yo, k3) repeat to 3 sts before the next marker, yo, ssk, yo, k1, yo, sm, k3, sm, yo, k1, yo, k2tog, yo, (k3, yo, ssk, yo, sl 1, k2tog, psso, yo, k2tog, yo) repeat to 7 sts before the next marker, k3, yo, ssk, k2, yo, sm, k3

(215 sts)

Row 103: k3, sm, yo, ssk, k1, k2tog, yo, k2tog, yo, k1, (yo, ssk, yo, ssk, k1, k2tog, yo, k2tog, yo, k1) repeat to 7 sts before the next marker, yo, ssk, yo, ssk, k1, k2tog, yo, ssk, k1, k2tog, yo, k2tog, yo, (k1, yo, ssk, yo, ssk, k1, k2tog, yo, k2tog, yo, k2tog, yo, ssk, k1, k2tog, yo, k2tog, yo, k2tog, yo, ssk, k1, k2tog, yo, ssk, k1, k2tog, yo, ssk, k1, k2tog, yo, ssk, k2, yo, ssk, k2, yo, sm, k3 (219 sts)

Row 105: k3, sm, yo, k1, yo, sl 1, k2tog, psso, yo, k2tog, yo, k3, (yo, ssk, yo, sl 1, k2tog, psso, yo, k2tog, yo, k3) repeat to 6 sts before the next marker, yo, ssk, yo, sl 1, k2tog, psso, yo, k1, yo, sm, k3, sm, yo, k1, yo, sl 1, k2tog, psso, yo, k2tog, yo, (k3, yo, ssk, yo, sl 1, k2tog, psso, yo, k2tog, yo) repeat to 9 sts before the last marker, k3, yo, ssk, yo, sl 1, k2tog, psso, yo, k1, yo, sm, k3 (223 sts)

BEGIN THE NEXT FADE SECTION

(WS)	Row 106 (CC ₃)	knit, slipping all the markers as you come to them	
(RS)	Row 107 (CC ₃)	k3, sm, yo, k to m, yo, sm, k3, sm, yo, k to m, yo, sm, k3	(227 sts)
(WS)	Row 108 (CC2)	knit, slipping all the markers as you come to them	
(RS)	Row 109 (CC2)	k3, sm, yo, k to m, yo, m, k3, sm, yo, k to m, yo, sm, k3	(231 sts)
(WS)	Row 110 (CC ₃)	knit, slipping all the markers as you come to them	

BEGIN EDGING FADE (CC₃ and CC₄)

- (RS) Row 111 (CC₄) k₃, yo, sm, k to m, sm, yo, k₃, yo, sm, k to m, sm, yo, k₃ (235 sts)
- (WS) Row 112 (CC₃) knit, slipping markers as you come to them
- (RS) Row 113 (CC₃) k₃, yo, sm, k to m, sm, yo, k₃, yo, sm, k to m, sm, yo, k₃ (239 sts)
- (WS) Row 114 (CC4) knit, slipping markers as you come to them
- (RS) Row 115 (CC4) k3, yo, sm, k to m, sm, yo, k3, yo, m, k to m, sm, yo, k3 (243 sts)
- (WS) Row 116 (CC₃) knit, slipping markers as you come to them

BEGIN CRUMPLED SUNDRESS LACE EDGING (CC3 and CC4)

- (RS) Row 117 (CC4) k3, sm, yo, k7, [(k2tog) three times, (yo, k1) six times, (k2tog) three times] repeat until 6 sts before the next marker, k6, yo, sm, k3, sm, yo, k6, [(k2tog) three times, (yo, k1) six times, (k2tog) three times] repeat until 7 sts before the last marker, k7, yo, sm, k3 (247 sts)
- (WS) Row 118 (CC₄) knit all stitches, slipping markers as you come to them
- (RS) Row 119 (CC₃) k₃, sm, yo k to m, yo, sm, k₃, sm, yo, k to m, yo, sm, k₃ (251 sts)
- (WS) Row 120 (CC₃) k₃, sm, p to m, sm, k₃, sm, p to m, sm, k₃
- (RS) Row 121 (CC4) k3, sm, yo, k2, (yo, k1) three times, (k2tog) three times, [(k2tog) three times, (yo, k1) six times, (k2tog) three times] repeat until 6 sts before next marker, k6, yo, sm, k3, sm, yo, k6, [(k2tog) three times, (yo, k1) six times, (k2tog) three times] repeat until 11 sts before the last marker, (k2tog) three times, (k1, yo) three times, k2, yo, sm, k3 (255 sts)
- (WS) Row 122 (CC4) knit all stitches, slipping markers as you come to them


- (RS) Row 123 (CC₃) k₃, sm, yo, k to m, yo, sm, k₃, sm, yo, k to m, yo, sm, k₃ (259 sts)
- (WS) Row 124 (CC₃) k₃, sm, p to m, sm, k₃, sm, p to m, sm, k₃
- (RS) Row 125 (CC4) k3, yo, sm, k6, (yo, k1) three times, (k2tog) three times, [(k2tog) three times, (yo, k1) six times, (k2tog) three times] repeat until 6 sts before the next marker, k6, yo, sm, k3, sm, yo, k6, [(k2tog) three times, (yo, k1) six times, (k2tog) three times] repeat until 15 sts before the last marker, (k2tog) three times, (k1, yo) three times, k6, yo, sm, k3 (263 sts)
- (WS) Row 126 (CC₄) knit all stitches, slipping markers as you come to them
- (RS) Row 127 (CC₃) k₃, sm, yo, k to m, yo, sm, k₃, sm, yo, k to m, yo, sm, k₃ (267 sts)
- (WS) Row 128 (CC3) k3, sm, p to m, yo, sm, k3, sm, yo, p to m, yo, sm, k3 you can break CC3 at this point

This section is worked entirely in CC4

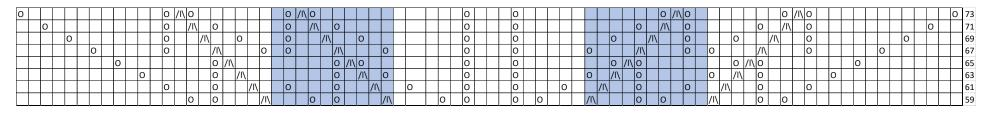
- Row 129 k3, sm, yo, (k2tog, yo) rep to 1 st before the marker, k1, yo, sm, k3, sm, yo, k1, (yo, ssk) rep to marker, yo, sm, k3 (271 sts)
- Row 130 k3, sm, p to m, sm, k3, sm, p to m, sm, k3
- Row 131 k3, sm, yo, (k2tog, yo) rep to 1 st before the marker, k1, yo, sm, k3, sm, yo, k1, (yo, ssk) rep to marker, yo, sm, k3 (273 sts)
- Row 132 knit, slipping all markers as you come to them

Bind off all stitches loosely (if you tend to bind off tightly, use a 5.0mm needle for the bind off row), block and weave in ends. Wear merrily!

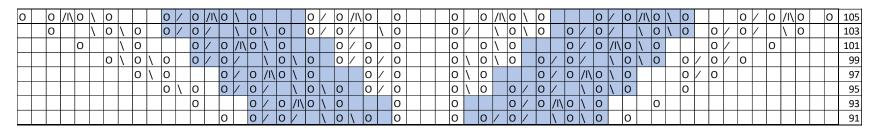
BEACH LACE - CHART A (Rows 1-45)



WAVES AND MORE WAVES LACE SECTION – CHART B (Rows 59-73)



HAMMOCK LACE SECTION - CHART C (BEGINS AT ROW 91)



/ - k2tog \backslash - ssk o – yarn over * - k on WS $/l \backslash$ -slip 1 st, k2tog, psso

CRUMPLED SUNDRESS LACE EDGING – CHART D (BEGINS AT ROW 117)

		П				$\overline{}$	П	_	_	Т	_																		_	_	П	\neg		П		_		\top	$\overline{}$																$\overline{}$		П		_	т		1	П		$\overline{}$	П	120
																																																												ш							128
0																																0			0																														0)	127
	*	* *	* *	*	* *	*	* *	*	*	*	* *	* *	*	*	* *	*	*	* *	*	*	* *	* *	*	*	* *	*	*	* '	* *	*	*	* *	*	*	* *	*	* *	*	*	*	* *	*	*	*	* *	*	*	* *	* *	*	* *	*	*	* *	*	*	*	* *	*	*	* *	*	* *	*			126
	0												/	/	/	0		0	0		0	С)	0	/ /	/						0			0					/	/ /	/	0		0	0		0	0		0 /	/	/	/ /	′ /		0	С)	0				0			125
									Т		П											Т				Т													П																												124
		(0	П																												0			0																				Т		П						0				123
				*	* *	*	* *	*	*	*	* *	* *	*	*	* *	*	*	* 4	*	*	* *	* *	*	*	* *	*	*	*	* *	*	*	* *	*	*	* *	*	* *	*	*	*	* *	*	*	*	* *	*	*	* *	* *	*	* *	*	*	* *	*	*	*	* *	*	*	* *						122
				0									/	/	/	0		0	0		0	С)	0	/ /	/						0			0					/	/ /	/	0		0	0		0	0		0 /	/	/	/ /	′ /		0	С)	0	О						121
																																																																			120
					О)																										0			0																									0							119
		П		П		T	* *	*	*	*	* *	* *	*	*	* *	*	*	* *	*	*	* '	* *	*	*	* *	*	*	* '	* *	*	*	* *	*	*	* *	*	* *	*	*	*	* *	*	*	*	* *	*	*	* *	* *	*	* *	*	*	* *	*	*	*	* *		П				Т			118
							0						/	/	/	0		0	О		0	С)	0	/ /	/						0			0					/	/ /	/	0		0	0		0	0		0 /	/	/					С)								117