EICHHOLTZ Ч

Assembly instruction

Item type Dining table

Item name

Bell Rive

Item no

113620

Attention! Place the item on a soft material on the floor before starting with the assembly, to prevent the item from being damaged.

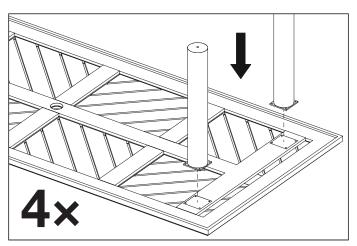
Care instructions:

Clean with a soft cloth with water or a mild detergent. Do not use abrasive cleaning materials.

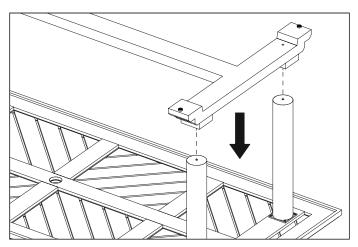


Delfweg 52 2211 VN Noordwijkerhout The Netherlands

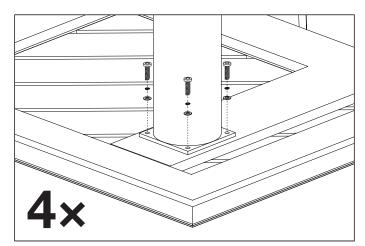
- www.eichholtz.com
- service@eichholtz.com
- **L** +31 (0)252 515 850



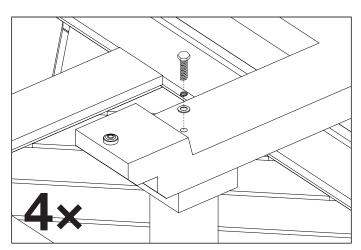
1. Carefully place the legs on the table top and align the holes of the legs with the holes in the table top.



3. Carefully place the foot frame on the legs and align the holes of the foot frame with the holes in the legs.



2. Fix the legs onto the table top by securing the screws with an allen key.



4. Fix the foot frame onto the legs by securing the screws with a wrench.