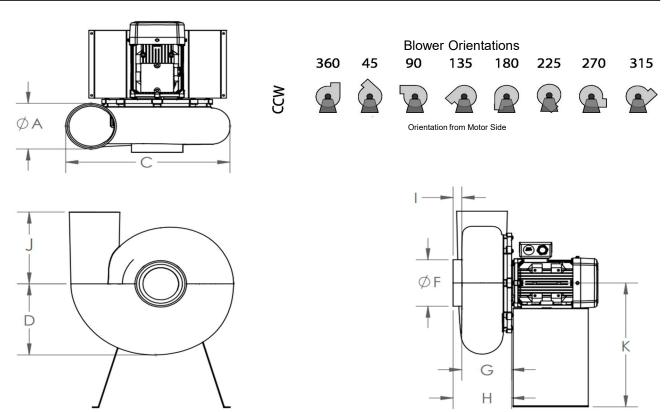


STORM 18



Blower shown with Optional Motor Support Stand

	Mechanical Data									
	ØA (OD)	С	D	ØF (OD)	G	Н	I	J		
in	7.86	25.19	13.28	7.86	6.68	8.25	1.57	11.00		
mm	200	641	338	200	170	210	40	280		

	Motor Height (K)
	10 Hp
in	17.34
mm	441

Project Name	
Date	
Engineer/Sales Rep	
Client	
Contractor	

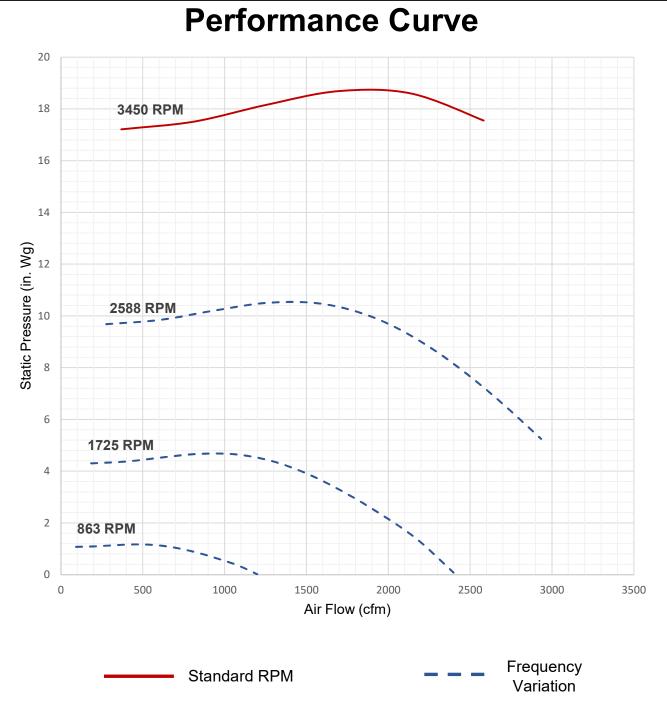


Model Numbers

Model Number	Max. Flow (cfm)	Min. Flow (cfm)	Max. Static (in. Wg)	Min. Static (in. Wg)	Phase	Power (hp)	RPM	Voltage (V)	FLA	Weight (lb)
S18XT2P1000	3000	800	18.5	8	Three Phase	10	3520	208- 230/460	22.7/11.3	139.5



STORM 18





STORM 18

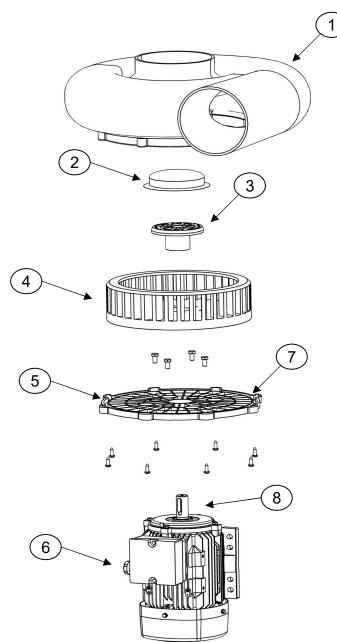
Acoustic Data

		Qv	Ps		Octave Band (Hz)						Lw	Lw(A)	Lp(A)	
		(cfm)	(inwg)	63	125	250	500	1000	2000	4000	8000	dB	dB(A)	dB(A)
	Inlet 1	4789	0.37	96.0	101.9	99.1	99.1	95.2	96.1	92.2	87	111	106.9	104.8
	Inlet 2	3464	12.82	91.6	94.5	95.3	93.8	90.6	91.4	87.2	81	105	102.1	100.1
5	Inlet 3	2172	18.70	91.7	89.0	88.8	90.7	88.0	89.6	84.5	76.6	102	99.5	97.5
RPM	Inlet 4	1395	18.33	93.2	88.4	87.9	89.5	87.4	89.9	84.5	76	103	99.4	97.4
3450	Outlet 1	4789	0.37	107.0	108.8	103	102.5	101.1	101.5	97.0	91	117	111.7	109.7
S	Outlet 2	3464	12.82	99.6	99.9	96.1	97.6	97.2	95.6	92.0	84.6	111	106.8	104.8
	Outlet 3	2172	18.70	98.0	95.7	89.6	94.5	95.0	94.2	90.1	80.3	108	104.5	102.5
	Outlet 4	1395	18.33	99.8	94.1	88.6	94.0	94.4	94.9	90.4	79.5	109	104.6	102.5





Expanded View



1	Housing
2	Hub Cap
3	Hub
4	Impeller
5	Motor Plate
6	Motor
7	Motor Plate Seal
8	Shaft Key