TYRELL ELECTRIC FIREPLACE





imported from the UK



SPECIFICATIONS

Powered by Electricity **FUEL TYPE POWER SUPPLY** 15 Amp, 120 Volt Circut

FLAME EFFECT Halo

VIEWABLE OPENING 31 ½"W x 21 5/16"H **HEAT OUTPUT** 3,400 - 6,800 BTU/hr

CONFIGURATIONS 3-Sided

> Corner Style Single-Sided

WEIGHT 87 lbs.

VENTING N/A

INTERIOR Mirrored Glass

REMOTE CONTROL E-touch App Control

CERTIFICATION UL E54813, UL E228455, UL E140692

PRODUCT OPTIONS & ACCESSORIES



- A multicolored LED flame animation projected onto a mirrored background.
- The bed is clear with multicolored LED lights projected from underneath.
- On top of the bed is a decorative mixture of clear glass crystals, orange crystals, and black vermiculite.
- A small amount of vermiculite is also sprinkled across the front.
- Can connect to your device through Wifi.

ALL HALO ELECTRIC FIREPLACES SHIP AS A 3-SIDED MODEL WITH A FIRE MEDIA CONVERSION KIT TO EASILY TRANSFORM IT INTO A CORNER STYLE OR SINGLE-SIDED UNIT.

FIREPLACE MODEL

PRODUCT	ITEM CODE
TYRELL	EV-FP-HALO-TYRELL

ACCESSORIES

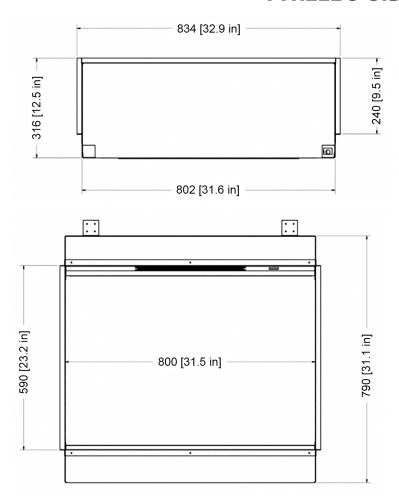
PRODUCT	ITEM CODE
E TABLET	EV-ES-TAB

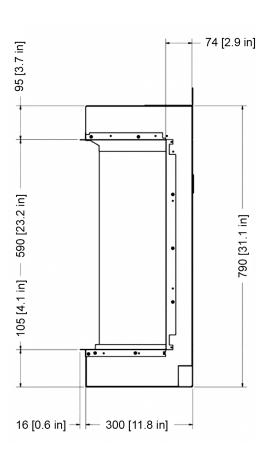


PRODUCT	ITEM CODE
SILVER BIRCH LOG SET 800	MDL-FM-SB-800

CUT SHEET

TYRELL 3-SIDED





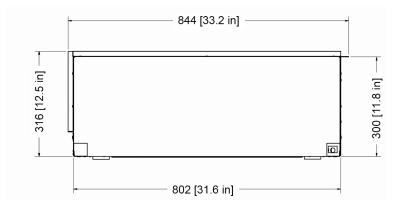
MODEL	HEIGHT	WIDTH	DEPTH
TYRELL	31 1/8"	31 9/16"	11 13/16"
	790mm	802mm	300mm

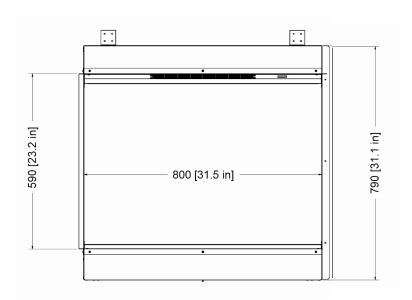
FIRE MEDIA	QUANTITY
Glass—Amber & Clear	X2 EACH
Vermiculite	X3

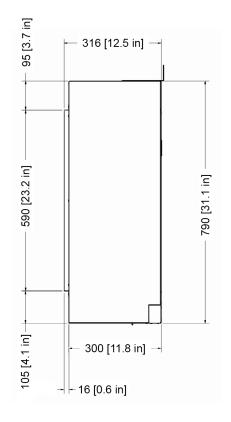
BOXED WEIGHT	UNBOXED WEIGHT
50KG (110 lbs)	39.55KG (87 lbs)

CUT SHEET

TYRELL CORNER STYLE







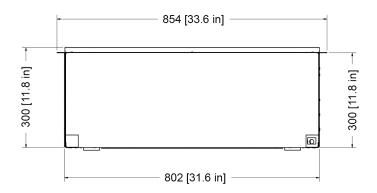
MODEL	HEIGHT	WIDTH	DEPTH
TYRELL	31 1/8"	31 9/16"	11 13/16"
	790mm	802mm	300mm

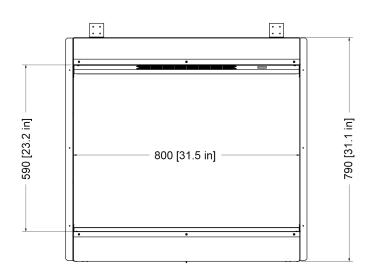
FIRE MEDIA	QUANTITY
Glass—Amber & Clear	X2 EACH
Vermiculite	X3

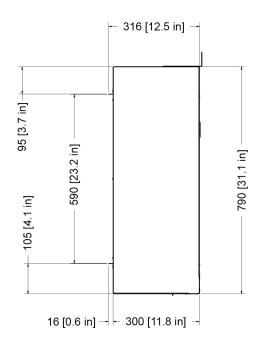
BOXED WEIGHT	UNBOXED WEIGHT
50KG (110 lbs)	39.55KG (87 lbs)

CUT SHEET

TYRELL SINGLE-SIDED







MODEL	HEIGHT	WIDTH	DEPTH
TYRELL	31 1/8"	31 9/16"	11 13/16"
	790mm	802mm	300mm

FIRE MEDIA	QUANTITY
Glass—Amber & Clear	X2 EACH
Vermiculite	Х3

BOXED WEIGHT	UNBOXED WEIGHT
50KG (110 lbs)	39.55KG (87 lbs)