compel [®]



HiLo Collection

HiLo Table in White with Basic White Top Hilo Hub in White Lucky Chair in Cadet Mesh and Sport Mercury Fabric





HiLo Base

Features	Options
Telescoping Functionality to Accommodate Surfaces from 48" to 72" Wide and 24" to 30" Deep	2 or 3 Leg
	Frame: White, Black or Silver
	In-Stock Surfaces: Basic Whi
Programmable Handset	American Cherry or Café
11- indet Deve ever 0.4" 40.7"	

Height Range: 24" - 49.7' Weight Capacity: 350lbs

tock Surfaces: Basic White, Grey Ash, erican Cherry or Café Made-to-Order Surfaces: Any Wilsonart or Formica Laminate

HiLo Hub

Features	Options
Per User	National and Chicago Code Power
	Frame: White, Black or Silver
4 Outlets Per User	In-Stock Surfaces: Basic White, Grey Ash, American Cherry or Café
20" High, 2" Deep	
48", 60" and 72" Lengths	Made-to-Order Surfaces: Any Wilsonart or Formica Laminate
	Talakala Falaria Caraana in any

Tackable Fabric Screens in any Grade 1, 2 or 3 Fabric in 28", 34" and 40" Heights and 48", 60" and 72" Widths





HiLo Benching

HiLo Table

Compel's HiLo Table is the perfect height adjustable solution for the demands of today's workforce. With a height range from 24" to 49.7", a lifting capacity of 350 lbs, and a quiet-as-a-mouse decibel level of 32.

HiLo Hub

The HiLo Hub is the perfect addition to your HiLo Table. This hub brings power and data to individual HiLo Tables and provides privacy when utilized with optional fabric screens.

HiLo Desking

Whether in a private office or open floor plan, HiLo Desking provides quick, quiet and quality height adjustability. The Universal Screen Clamp is a simple and secure way to add privacy with fabric and acrylic screens for above and below the surface.

Select either two or three leg options to best suit your needs. Pair with any In-Stock or Made-to-Order work surface,



HiLo Table in Black with Grey Ash Top HiLo Hub in Black / Mobile Ped in Black / Dot in Persimmon / Lucky with Celeste Mesh Tackable Fabric Screen, Ped Cushion and Lucky Cushion in Fuse Pristine



HiLo Table in Silver with Basic White Top / Pogo Stool in Flexi Alloy / Low Credenza in White Pivit 42" Conference Table in Grey Ash Sofie 4-Star Base in White Shell With Chrome Arms

HiLo Benching

HiLo Desking



Clamp-on Power



Slide-on Screen in Flexi Nautical

Slide-on Screen



Universal Screen Clamp

Accessories

Tailor each workstation to the needs of the user with simple, yet highly functional, accessories.

Clamp-on Power

Convenience is key with Compel's Clamp-on Power. Easily power multiple devices with 2 standard outlets and 2 USB ports. Adjustable clamp fits on any work surface and it's available in both Black and White to complement your aesthetic.

Slide-on Screen

Simple, easy and attractive, this privacy screen slides onto the front of any standard surface to provide personal privacy to the user. And because it is not a fixed attachment, the user can reposition whenever they want. Make it a decor statement by reupholstering in any Grade 1, 2 or 3 fabric.

Universal Screen Clamp

The Universal Screen Clamp is a simple and secure way to add privacy with fabric and acrylic screens for above and below the surface. The design allows flexibility upon installation to get the desired privacy and modesty coverage.

Wire Trough

Easily manage and conceal undersurface wires with Compel's Wire Trough. Flip down design with integrated grommets provides a tidy solution with easy access.

Vertebrae

Safely and effectively manage power and data cords with the Compel Vertebrae. Flexibility enables smooth movements and no binding or pulling. Four channels and a flexible design allow the Vertebrae to safely and effectively manage power and data cords in both static and height adjustable applications. Available in both grey and white to blend into your workstation.

Monitor Arms

Compel Monitor Arms allow the user to position their screen at the perfect height and distance. The articulating arms support a wide range of flatpanel screens and gas cylinder action allows for easy adjustments as well as an enhanced ergonomic workspace. Single and dual arm options available

Features

- 360° Rotation / Supports up to 18 lbs
- VESA Quick Release Mount
- Wire Management Slot
- Includes Grommet & Clamp Mount



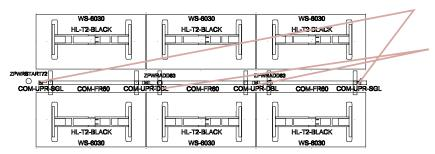
Wire Trough and Vertebrae

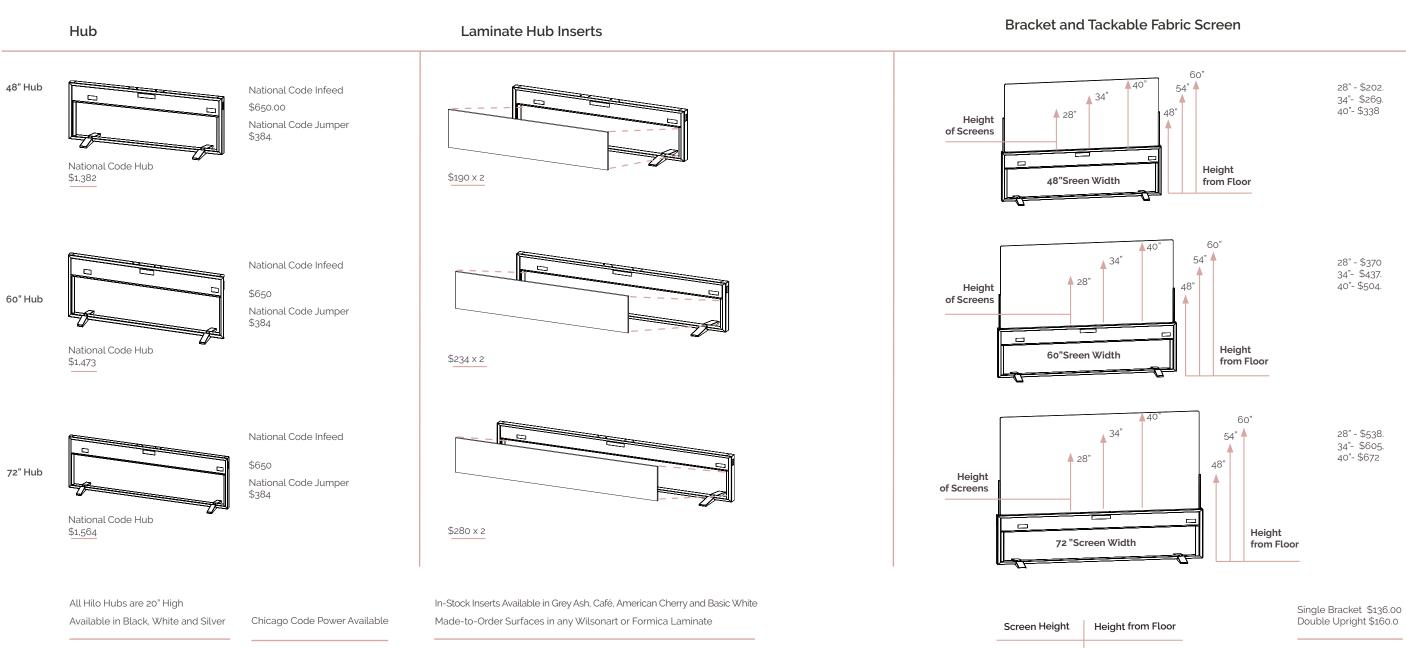


Monitor Arms

HiLo Hub Guide

Power and data distributor for HiLo Benching





Single Upright on Each End of Run for Screens

Double Upright to connect-Adjacent Screens

1 Infeed (ZPWRSTART72) to Start a Run/Pack

1 Jumper (ZPWRADD) for Each Beam

48"

54"

60"

28"


34"

40"

Grade 2 + \$45 each Grade 3 + \$90 each

HiLo Tech Specs

Soft Start and Stop, Overload and Built in safety features **Overheat Protection** Anti-Collision Sensors Foot length in inches 27.5" 4" Adjustment for Uneven Floors Foot leveling guide 3 Stage Leg stage Top 24" - 49.7" Height range excluding top Frame length expansion 42" - 73.6" 48" - 72" Top length - Range Minimum top length 44" Top depth - Range 24" - 30" 350 lbs Max lifting capacity Base weight without top 70 lbs 1.5" per Second Speed Total stroke 25.7" 0.1W Standby consumption 32 Decibels Noise Operating consumption 300W 100-240V AC Input voltage Output voltage 24V DC Frequency 50 Hz ANSI BIFMA Meets or Exceeds 10 Years Structural Warranty 5 Years Mechanical



* List Pricing as of 9/1/19. Future pricing subject to change. Please confirm with Customer Care.



compeloffice.com | 773.253.4758 | ©2019 Compel Office Furniture. All rights reserved.