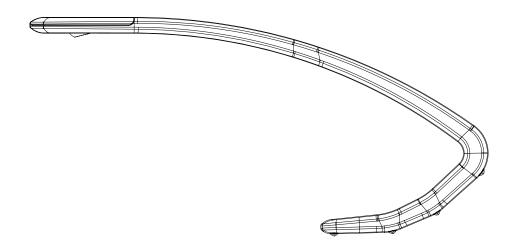
esi

Operation instructions

Amble™

LED task light

Classic
Model # AMB-CLSC-WHT
Performance
Model # AMB-PERF-___
__ = SLV, BLK, WHT, GRY
Designer
Model # AMB-DESI-___
= SLV, BLK, WHT, GRY





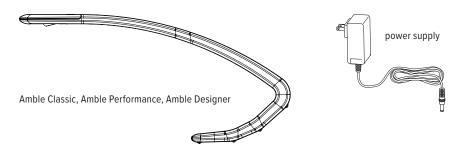


Safety instructions/warning

- Save these instructions. The light source of this luminaire is not replaceable; when the light source reaches its end of life the whole luminaire shall be replaced. Keep product dry.
 - Do NOT attempt to open.
 - Do NOT short circuit.
- Dimming feature not compatible with external dimmer controls. Performance
 of product is dependent upon battery (if applicable) and usage. Optional
 USB port is intended for use with mobile devices requiring less than 1.2A.
- · About the battery (Designer series)
 - Do NOT charge or handle product if it is hot to the touch.
 - Do NOT incinerate or expose to temperatures above 130°F.
 - DO NOT SHIP damaged product unless directed to do so.
- Only the Amble Designer Series is equipped with a rechargeable, non-replaceable Lithium-lon polymer battery. Initial battery charging is required before use. Always charge product in an open area away from flammable materials, liquids and conductive surfaces. Allow 3.5 hours for a full charge. Charge battery per these instructions, recommended temperature between 40°F-110°F. Do not use or charge battery if product appears to be damaged.

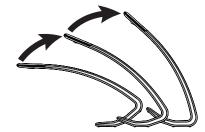
Please review these instructions before beginning the installation. Check that all the components shown below were provided with your order. No other parts are required. Do not discard the packaging until content that the product operates to your satisfaction.

Parts provided



Adjusting illumination

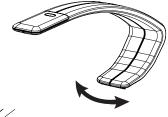
 Rock Amble back and forth for larger, or more concentrated pools of light.





Adjusting light position

• Amble rotates from side-to-side in all three positions.



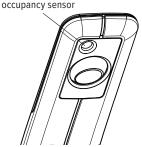
On/off and dimming

 Tap to turn on or off. Touch and hold to dim.



Optical feature: occupancy sensor

 Amble will automatically shut off after 30 minutes of inactivity, and then back on as the user re-enters the space.



Optional feature: battery

 Amble's rechargeable battery will supply illumination for approximately 6 hours. When battery has approximately 30 minutes of life remaining, Amble will dim and pulse twice- then will automatically reduce brightness for the remaining life of the charge. Brightness can be increased again, but will use the remaining battery charge more quickly. To recharge, simply connect to included DC power supply as shown (power requirements 24V DC, 0.75A). Under typical usage, the battery pack is expected to operate for up to 500 charge/discharge cycles. Available only on the Amble Designer series



Optional feature: USB charging

 Charge your mobile devices with the built in 5V, 1.2A max. dedicated USB charging Type-A port located in Amble's base. Amble must be plugged in for USB charging to occur. Available only on the Amble Performance and Amble Designer series



esi



Please contact Customer Service with any questions or comments at 800.833.3746 or visit our website at esiergo.com

LIMITED WARRANTY

ESI warrants this product to be free from defects in manufacturing for a period of 1 year on the LED transformer and 15 years on all other components from the date of original purchase. This warranty extends only to the original purchaser, and does not apply if the product has been damaged or fails to function properly as a result of misuse, abuse, modification, alteration, or improper cleaning or maintenance. This warranty does not apply to damage in shipment caused by carriers, damage caused during installation, normal wear and tear, or excessive use (meaning consistent use in excess of an eight hour shift). ANY IMPLIED WARRANTIES OF MERCHANTABILITY OR FITNESS FOR A PARTICULAR PURPOSE ARE LIMITED IN DURATION TO ONE YEAR FROM THE DATE OF ORIGINAL RETAIL PURCHASE. ESI's sole obligation under this warranty or any implied warranty, and the purchaser's sole remedy, is limited to the repair or replacement, at ESI's option, of the product or any defective part. Costs (such as installation or express shipping) incurred due to replacement of products are not covered under warranty. IN NO EVENT SHALL FELLOWES, ITS AFFILIATES, SUBSIDIARIES, RELATED ENTITIES OR THEIR RESPECTIVE OFFICERS, DIRECTORS, OR EMPLOYEES, BE LIABLE FOR INCIDENTAL, CONSEQUENTIAL, PUNITIVE, EXEMPLARY, OR SPECIAL DAMAGES.

To make a warranty claim, contact ESI at 800-833-3746 or customerservice@esiergo.com. You must provide proof of purchase, such as the original purchase order number.

The duration, terms and conditions of this warranty are valid worldwide, except where different limitations, restrictions or conditions may be required by local law.

© 2019 Fellowes, Inc. Revised 12/2019