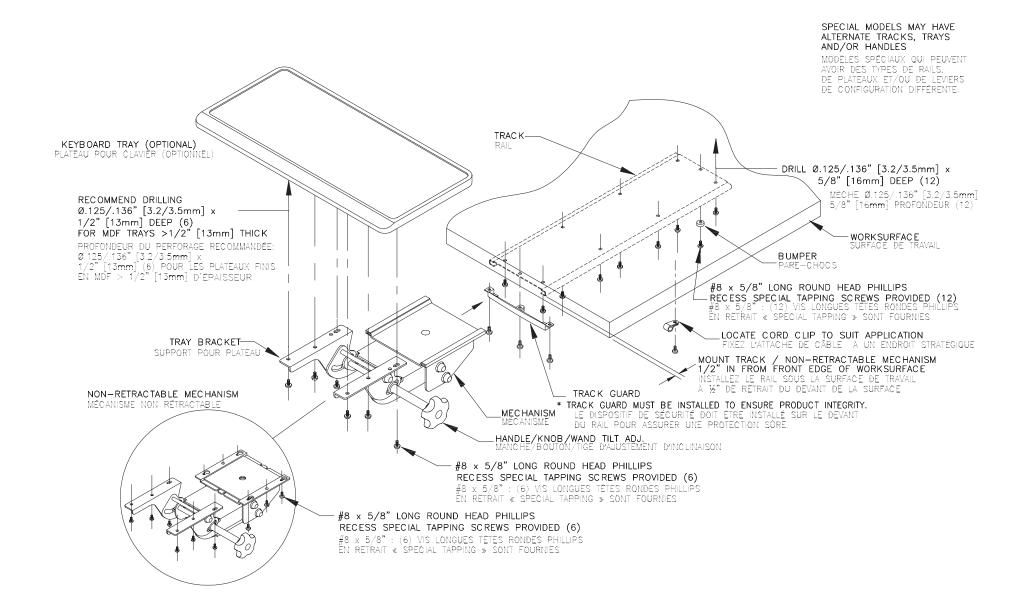


## MODEL 8493 Installation Instructions





# MODEL 8494 Installation Instructions

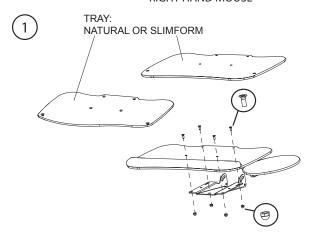
#### Hardware Included:

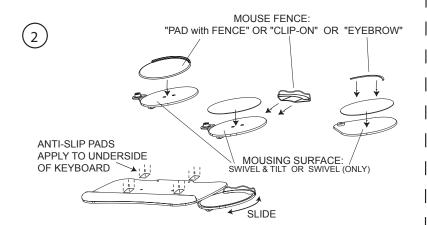
- (4) Acorn Nuts
- (4) Screws
- (4) Anti-Slip Keyboard Pads
- (1) Mouse Pad \*
- (1) Mouse Catcher \*
- \* only with Mouse Set

## Tools Needed:

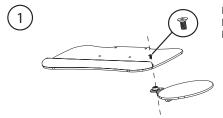
Phillips Head Screwdriver Wrench Allen Wrench

### RIGHT HAND MOUSE

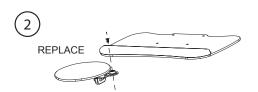


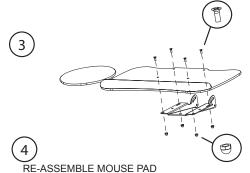


### LEFT HAND MOUSE



REMOVE.
MAY BE ON TOP or BOTTOM
DEPENDING ON TRAY MODEL.





RE-ASSEMBLE MOUSE PAD AND APPROPRIATE MOUSE FENCE

