post & porch

Package Contents:

1x - 8" x 14" x 3 ½" mailbox

4x - 2" mounting screws

4x - wall anchors





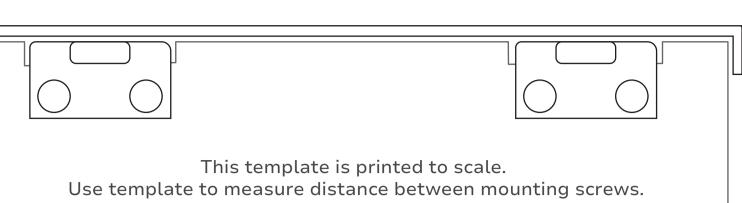
Step by Step Installation:




postandporch.com/ pages/installation

The City Wall-Mounted Mailbox

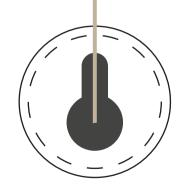
Product Template and installation aid

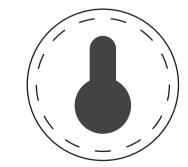






7 7/8" from center of one mounting screw to the other (horizontal).





post δ porch

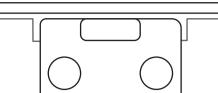
Package Contents:

4x - wall anchors

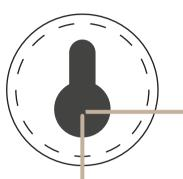
1x - 8" x 14" x 3 ½" mailbox

4x - 2" mounting screws


Product Template and installation aid



This template is printed to scale. Use template to measure distance between mounting screws.



The City Wall-Mounted Mailbox



4 7/8" from center of one mounting screw to the other (horizontal).



Step by Step Installation:



postandporch.com/ pages/installation



7 7/8" from center of one mounting screw to the other (horizontal).

