7150 North Park Drive, Suite 410, Pennsauken, NJ 08109 PHONE 856-478-0010 www.enviroteklab.com EPA ID # NJ01298 NJ DEP ID # 08012

#### UV-VIS ABSORPTION TEST REPORT

Report # 13-24-Adya Clarity Mineral Solution UV-Vis Absorption test)

Customer Name: Adya, Inc. Report Date: February 5, 2013.

#### **SUMMARY**

Adya Clarity mineral solution was tested for Ultraviolet/Visible absorption compare to the absorption of tap and Ultrapure water. The mineral solution shows a high absorption in the range of 190 to 380 nm (Ultraviolet), and very low absorption in the range of 380 to 750 nm (visible range).

#### INTRODUCTION

Adya Clarity mineral solution was scanned for Ultraviolet/Visible absorption and compared to the absorption of Tap and Ultrapure water. The Clarity mineral solution shows a high absorption in the range of 190 to 380 nm (Ultraviolet), and very low absorption in the range of 380 to 750 nm (visible range). The high absorbance of the Adya Clarity Mineral solution could be related to the formation of crystalline water mentioned in the research work of Dr. Gerald Pollack of the University of Washington.

### REAGENTS AND LAB EQUIPMENT

Shimadsu UV/Vis Spectrometer model 1601 with Data system Ten Centimeters Quartz cells Ultrapure Water (ASTM Reagent Type IV water) Tap water Adya Clarity Mineral Solution.

#### **PROCEDURE**


The Adya Clarity mineral solution was prepared diluting 2 mL of Adya Clarity in 1L of Tap water. The solution was tested after 6 days of sitting undisturbed in the laboratory bench. A scan in the range of 190 to 810 nm was performed with the Ultrapure water (ASTM Reagent Type IV water) to establish the baseline, then the Tap water was scan in the same range, and finally the diluted Adya Clarity Mineral Solution. The spectra are included in the Results section.

### **RESULTS:**



7150 North Park Drive, Suite 410, Pennsauken, NJ 08109 PHONE 856-478-0010 www.enviroteklab.com EPA ID # NJ01298 NJ DEP ID # 08012

Figure 1. Ultrapure water (ASTM Reagent Type IV) UV-Vis scan range 190-810 nm.

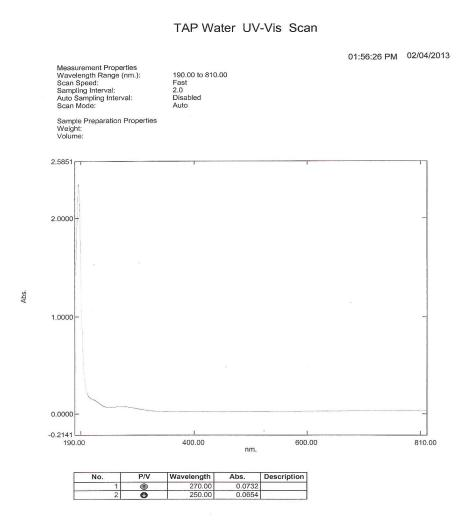


CONFIDENTIAL Report # 13-24 Page 2 of 6



7150 North Park Drive, Suite 410, Pennsauken, NJ 08109 PHONE 856-478-0010 www.enviroteklab.com EPA ID # NJ01298 NJ DEP ID # 08012

Figure 2. Tap water UV-Vis scan range 190-810 nm.

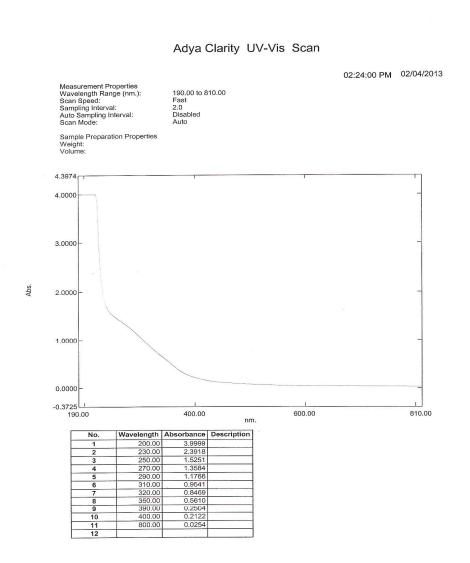


Page 1 / 1



7150 North Park Drive, Suite 410, Pennsauken, NJ 08109 PHONE 856-478-0010 www.enviroteklab.com EPA ID # NJ01298 NJ DEP ID # 08012

Figure 3. Adya Clarity Mineral Solution UV-Vis scan range 190-810 nm.

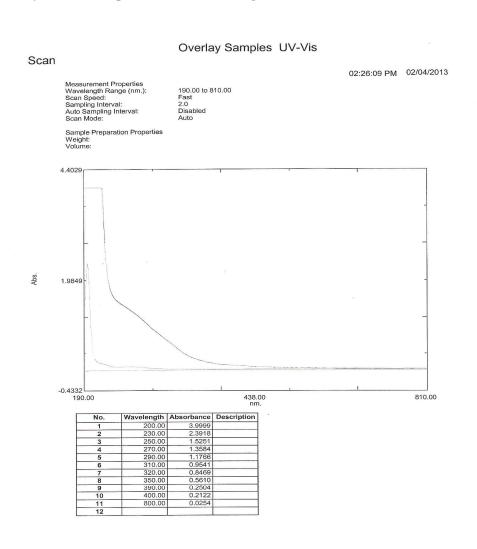


Page 1 / 1



7150 North Park Drive, Suite 410, Pennsauken, NJ 08109 PHONE 856-478-0010 www.enviroteklab.com EPA ID # NJ01298 NJ DEP ID # 08012

Figure 4. Overlay of the three spectra UV-Vis scan range 190-810 nm.



Page 1 / 1



7150 North Park Drive, Suite 410, Pennsauken, NJ 08109 PHONE 856-478-0010 www.enviroteklab.com EPA ID # NJ01298 NJ DEP ID # 08012

#### **CONCLUSION**

Adya Clarity Mineral Solution shows high absorption of UV light with a maximum in the range of 190 to 200 nm, the Tap water shows a maximum absorption at 270 nm of 0.0732 which is very small compare to the Adya Clarity solution absorption, the Ultrapure water does not show any absorption in the range of 190 to 810 nm. The high absorbance of the Adya Clarity Mineral solution could be related to the formation of crystalline water mentioned in the research work of Dr. Gerald Pollack of the University of Washington (G. H. Pollack and J. Clegg, Unexpected linkage between unstirred layers, exclusion zones, and water, *In* Phase Transitions in Cell Biology, G.H. Pollack and W.-C. Chin (eds.), (Springer Science+Business Media B.V., 2008) pp. 143-152).

Jaime A. Young
Jaime A. Young
Lab Director