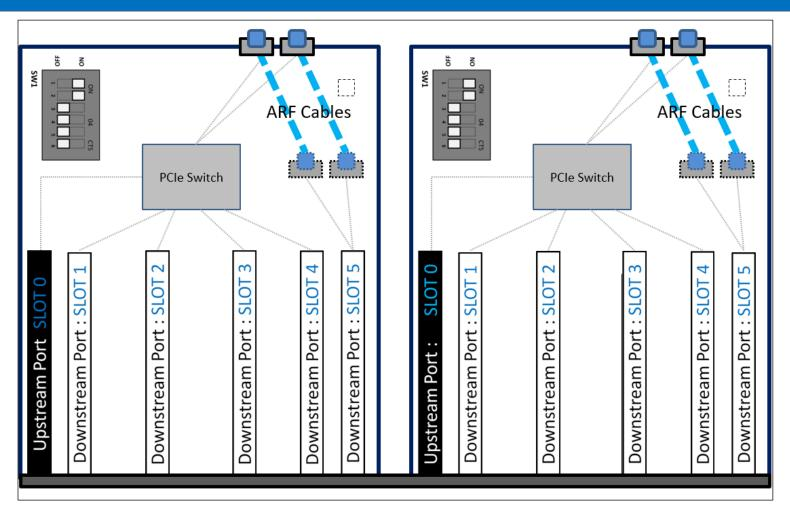


OSS-538 Gen4 Backplane Slot Configurations

OSS-538 Slot Configurations

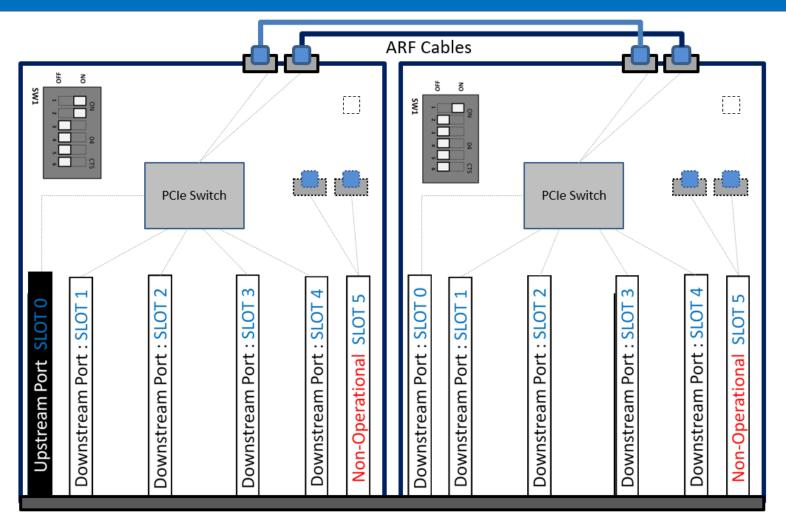
10 SLOT: OSS-538 with Two Uplinks (Default Setting)



2 Upstream Slots10 Downstream Slots



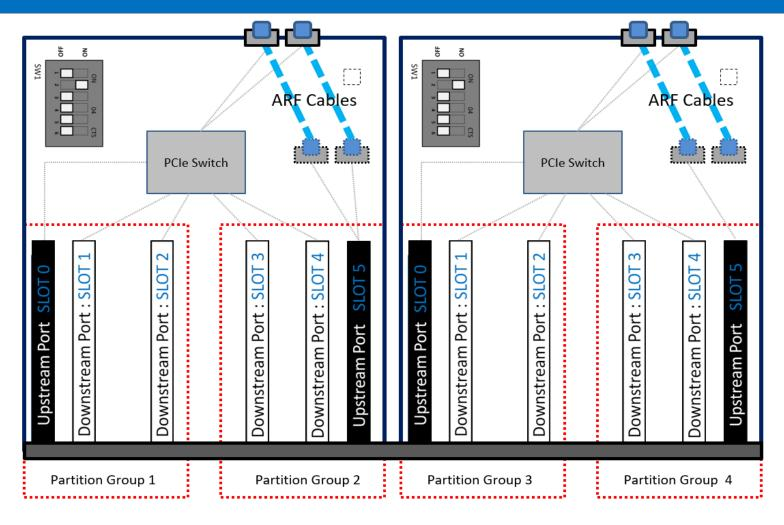
10 SLOT: OSS-538 Daisy Chain – One Uplink



- 1 Upstream Slot
- 9 Downstream slots
- 2 Non-operational slots



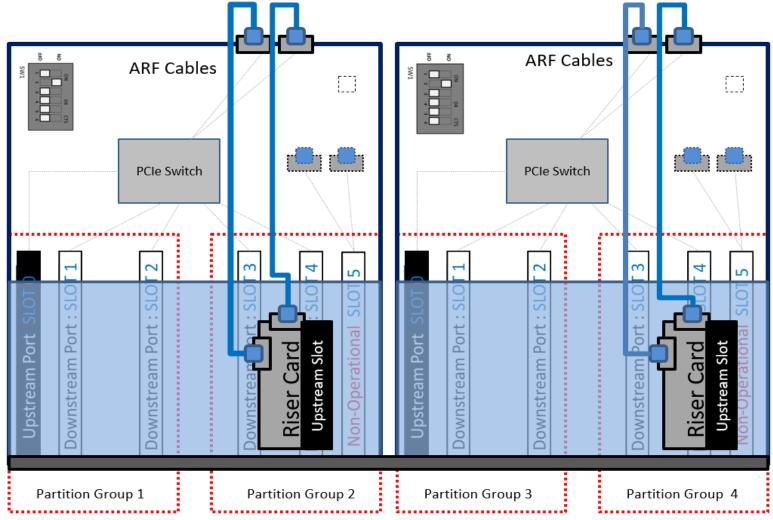
Two 538 Backplanes + Four Partitions (4 Uplinks)



- 4 Upstream Slots (Four partitions)
- 8 Downstream slots
 - 2 Downstream slots per partition (partitions #1, #2, #3 and #4)



Two OSS-538 Backplanes + Four Uplinks I Two Riser Cards

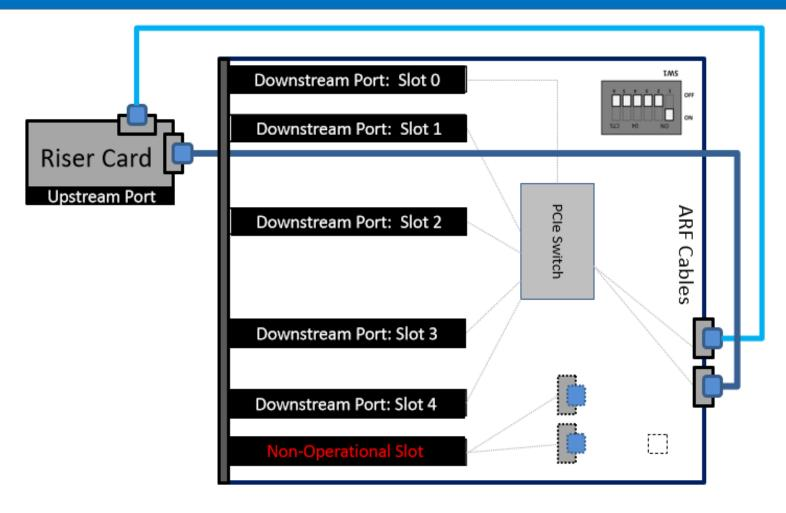


Using riser card / Upstream Slot with OSS-518

- 4 Upstream Slots (Four partitions)
- 8 Downstream slots
 - 2 Downstream slots per partition (partitions #1, #2, #3 and #4)



Single Backplane OSS-538 with One Uplink + Riser Card



Using riser card as Upstream Port

- 1 Upstream Slot
- 5 Downstream slots
 - SLOT# 0, 1, 2, 3 and 4



Backplane Dipswitch Settings

