

THE WOOD VENEER HUB ACOUSTICAL PERFORMANCE TEST REPORT

SCOPE OF WORK

ASTM C423 SOUND ABSORPTION TESTING ON SLATPANEL, ACOUSTICAL WALL PANELS

REPORT NUMBER

N5313.01-113-11-R0

TEST DATE

03/30/22

ISSUE DATE

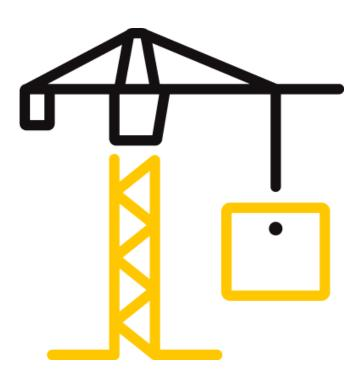
04/08/22

PAGES

14

DOCUMENT CONTROL NUMBER

RT-R-AMER-Test-2755 (08/27/21) © 2017 INTERTEK





Telephone: 717-764-7700 Facsimile: 717-764-4129 www.intertek.com/building

TEST REPORT FOR THE WOOD VENEER HUB

Report No.: N5313.01-113-11-R0

Date: 04/08/22

REPORT ISSUED TO

THE WOOD VENEER HUB

831 North Tatnall Street, Suite M #104 Wilmington, Delaware 19801

SECTION 1

SCOPE

Architectural Testing, Inc. (an Intertek company) dba Intertek Building & Construction (B&C) was contracted by The Wood Veneer Hub to perform a sound absorption test. Results obtained are tested values and were secured by using the designated test methods. The complete test data is included herein. The client provided the test specimen. All measurements were conducted in the HT test chambers at Intertek B&C located in York, Pennsylvania.

This report does not constitute certification of this product nor an opinion or endorsement by this laboratory. Intertek B&C will service this report for the entire test record retention period. The test record retention period ends four years after the test date. Test records, such as detailed drawings, datasheets, representative samples of test specimens, or other pertinent project documentation, will be retained for the entire test record retention period.

Unless differently required, Intertek reports apply the "Simple Acceptance" rule, also called "Shared Risk approach," of ILAC-G8:09/2019, Guidelines on Decision Rules and Statements of Conformity.

For INTERTEK B&C:

Zachary P. Golden Kurt A. Golden **COMPLETED BY: REVIEWED BY:** Technician Team Leader Senior Project Lead TITLE: **Acoustical Testing** TITLE: **Acoustical Testing SIGNATURE: SIGNATURE:** 04/08/22 04/08/22 DATE: DATE:

ZPG:jmcs

This report is for the exclusive use of Intertek's Client and is provided pursuant to the agreement between Intertek and its Client. Intertek's responsibility and liability are limited to the terms and conditions of the agreement. Intertek assumes no liability to any party, other than to the Client in accordance with the agreement, for any loss, expense or damage occasioned by the use of this report. Only the Client is authorized to permit copying or distribution of this report and then only in its entirety. Any use of the Intertek name or one of its marks for the sale or advertisement of the tested material, product or service must first be approved in writing by Intertek. The observations and test results in this report are relevant only to the sample(s) tested. This report by itself does not imply that the material, product, or service is or has ever been under an Intertek certification program.





Telephone: 717-764-7700 Facsimile: 717-764-4129 www.intertek.com/building

TEST REPORT FOR THE WOOD VENEER HUB

Report No.: N5313.01-113-11-R0

Date: 04/08/22

SECTION 2

SUMMARY OF TEST RESULTS

SERIES/MODI	EL	SLATPANE	SLATPANEL					
SAMPLE TYPE		Acoustical Wall Panel						
MOUNTING T	YPE	Α	A					
DATA FILE	-	TAVE SOUND ABSORPTION COEFFICIENTS AT THE BAND FREQUENCIES NRC S					SAA	
NO.	125	250	500	1000	2000	4000		
N5313.01A	0.05	0.07	0.23	0.64	1.02	0.84	0.50	0.50

SERIES/MODI	EL	SLATPANE	SLATPANEL					
SAMPLE TYPE		Acoustical Wall Panel with 2" mineral wool insulation						
MOUNTING T	YPE	C50	C50					
DATA FILE	_	CTAVE SOUND ABSORPTION COEFFICIENTS AT THE VE BAND FREQUENCIES				NRC	SAA	
NO.	125	250	500	1000	2000	4000		
N5313.01B	0.44	0.95	0.98	1.00	0.96	0.80	0.95	0.97

SECTION 3

TEST METHODS

The specimens were evaluated in accordance with the following:

ASTM C423-17, Standard Test Method for Sound Absorption and Sound Absorption Coefficients by the Reverberation Room Method

ASTM E795-16, Standard Practices for Mounting Test Specimens During Sound Absorption Tests



Telephone: 717-764-7700 Facsimile: 717-764-4129 www.intertek.com/building

TEST REPORT FOR THE WOOD VENEER HUB

Report No.: N5313.01-113-11-R0

Date: 04/08/22

SECTION 4

SPECIMEN MOUNTING

OPTION N5313.01A

For the Type A mounting, the test specimen was placed directly against the floor of the reverberation room with the absorptive side facing the sound field. The perimeter of the specimen was sealed to the floor with plywood and duct tape.

OPTION N5313.01B

For the Type C50 mounting, the 24" by 48" mineral wool bats were placed directly against the floor of the reverberation room with wood furring strips between each mineral wool cavity. The acoustical wall panels were placed over the mineral wool and on top of the wood furring strips. A furring strip was placed at the end of each system to act as an "end cap" and completely enclose the airspace below the specimen. The perimeter of the specimen was sealed to the floor with duct tape.

SECTION 5

EQUIPMENT

The equipment listed below meets the requirements of the test methods stated in Section 3 of this report.

INSTRUMENT	MANUFACTURER	MODEL	DESCRIPTION	ASSET#	CAL DATE
2-Channel Analog Input	National Instruments	NI-9250	2-Channel Analog Input	INT02581	03/22
2-Channel Analog Input	National Instruments	NI-9250	2-Channel Analog Input	INT02583	03/22
2-Channel Analog Input	National Instruments	NI-9250	2-Channel Analog Input	INT02584	03/22
2-Channel Analog Output	National Instruments	NI-9260	2-Channel Analog Output	INT02582	03/22
Receive Room Microphone	PCB Piezotronics	378B20	Microphone and Preamplifier	64907	01/22
Receive Room Microphone	PCB Piezotronics	378B20	Microphone and Preamplifier	64908	01/22
Receive Room Microphone	PCB Piezotronics	378B20	Microphone and Preamplifier	64909	01/22
Receive Room Microphone	PCB Piezotronics	378B20	Microphone and Preamplifier	64910	01/22
Receive Room Microphone	PCB Piezotronics	378B20	Microphone and Preamplifier	64911	01/22
Receive Room Environmental Indicator	Comet	T7510	Receive Room	64915	02/22
Microphone Calibrator	Norsonic	1251	Acoustical Calibrator	Y002919	04/21

st- Note: The calibration frequency for this equipment is every two years per the manufacturer's recommendation.

TEST CHAMBER

	VOLUME	DESCRIPTION
RECEIVE ROOM	234 m³	Rotating vane and stationary diffusers
		Temperature and humidity controlled
		Isolation pads under the floor



Telephone: 717-764-7700 Facsimile: 717-764-4129 www.intertek.com/building

TEST REPORT FOR THE WOOD VENEER HUB

Report No.: N5313.01-113-11-R0

Date: 04/08/22

SECTION 6

LIST OF OFFICIAL OBSERVERS

NAME	COMPANY
Zachary P. Golden	Intertek B&C

SECTION 7

TEST PROCEDURE

The sensitivity of the microphones was checked before measurements were conducted. Empty room sound absorption measurements were conducted before the specimen was installed. Full room sound absorption measurements were conducted after the specimen was installed.

For the empty and full room measurements, ten decay measurements were conducted at each of the five microphone positions. Data was obtained at 1/3 octave band frequencies ranging from 80 to 5000 hertz. The air temperature and relative humidity conditions were monitored and recorded during the measurements.

Intertek B&C will store samples of test specimens for four years.

SECTION 8

TEST CALCULATIONS

The Sound Absorption Coefficient is the full room absorption minus the empty room absorption divided by the area of the sample in m². The Sound Absorption Coefficient is dimensionless.

The Noise Reduction Coefficient (NRC) rating is the arithmetic average of the sound absorption coefficients at 250, 500, 1000 and 2000 hertz. The average is rounded to the nearest multiple of 0.05.

The Sound Absorption Average (SAA) rating is the arithmetic average of the sound absorption coefficients at the frequencies ranging from 200 to 2500 hertz. The average is rounded to the nearest multiple of 0.01.



Telephone: 717-764-7700 Facsimile: 717-764-4129 www.intertek.com/building

TEST REPORT FOR THE WOOD VENEER HUB

Report No.: N5313.01-113-11-R0

Date: 04/08/22

SECTION 9

TEST SPECIMEN DESCRIPTION

OPTION N5313.01A

SERIES/MODEL	SLATPANEL
SAMPLE TYPE	Acoustical Wall Panel
MOUNTING TYPE	Α

Nine, 2.40 m by 0.32 m (94-1/2" by 12-5/8"), panels were arranged to produce the 2.40 m by 2.74 m (94-1/2" by 108") test specimen. The total weight of the specimen was 42.64 kg (94 lbs).

DESCRIPTION	THICKNESS	DENSITY	WEIGHT
Medium Density Fiberboard	9.68. mm	N/A	0.19 kg/linear m
(MDF)	0.381"		0.13 lbs/linear ft
Felt	8.89. mm	142.86 kg/m ³	1.27 kg/m ²
	0.350"	8.91. lbs/ft ³	0.26 lbs/ft ²

OPTION N5313.01B

SERIES/MODEL	SLATPANEL
SAMPLE TYPE	Acoustical Wall Panel with 2" mineral wool insulation
MOUNTING TYPE	C50

Nine, 2.40 m by 0.32 m (94-1/2" by 12-5/8"), panels were arranged to produce the 2.40 m by 2.74 m (94-1/2" by 108") test specimen. The acoustical panels were placed over one layer of 2" mineral wool insulation. The total weight of the specimen was 93.44 kg (206 lbs).

DESCRIPTION	THICKNESS	DENSITY	WEIGHT
Medium Density Fiberboard	9.68. mm	N/A	0.19 kg/linear m
(MDF)	0.381"		0.13 lbs/linear ft
Felt	8.89. mm	142.86 kg/m ³	1.27 kg/m ²
	0.350"	8.91. lbs/ft ³	0.26 lbs/ft ²
2" Mineral wool insulation	50.80 mm	100.39 kg/m ³	5.10 kg/m ²
	2"	6.27 lbs/ft ³	1.045 lbs/ft ²

Photographs are included in Section 11.

The client did not supply a report drawing of the test specimen.



Telephone: 717-764-7700 Facsimile: 717-764-4129 www.intertek.com/building

TEST REPORT FOR THE WOOD VENEER HUB

Report No.: N5313.01-113-11-R0

Date: 04/08/22

SECTION 10

RH %

B.P. (mb)

TEST RESULTS

N5313.01A DATA, Acoustical Wall Panel

50

1023

TECHNICIAN	Zachary Golde	Zachary Golden				
SPECIMEN AREA	6.94 m²	5.94 m ²				
MOUNTING TYPE	Туре А					
	EMPTY	FULL				
TEMP °C	20.6	21.7				

FREQ	EMPTY ROOM	FULL ROOM	ABSORPTION
	ABSORPTION	ABSORPTION	COEFFICIENT
(Hz)	(m ²)	(m ²)	
80	5.25	5.26	0.00
100	6.04	6.02	0.00
125	5.24	5.62	0.05
160	4.59	4.87	0.04
200	5.06	5.38	0.05
250	5.41	5.91	0.07
315	5.30	6.02	0.10
400	5.24	6.35	0.16
500	5.26	6.86	0.23
630	5.06	7.57	0.36
800	5.30	8.75	0.50
1000	5.23	9.68	0.64
1250	5.51	11.14	0.81
1600	5.53	12.24	0.97
2000	5.45	12.54	1.02
2500	5.78	13.16	1.06
3150	6.40	12.82	0.93
4000	6.95	12.77	0.84
5000	7.35	12.41	0.73

48

1023

NRC RATING	0.50	(Noise Reduction Coefficient)
SAA RATING	0.50	(Sound Absorption Average)

Notes: 1) The NRC rating is the arithmetic average of the sound absorption coefficients at 250, 500, 1000, and 2000 hertz. The average is rounded to the nearest multiple of 0.05.

2) The SAA rating is the arithmetic average of the sound absorption coefficients at the frequencies ranging from 200 to 2500 hertz. The average is rounded to the nearest multiple of 0.01.



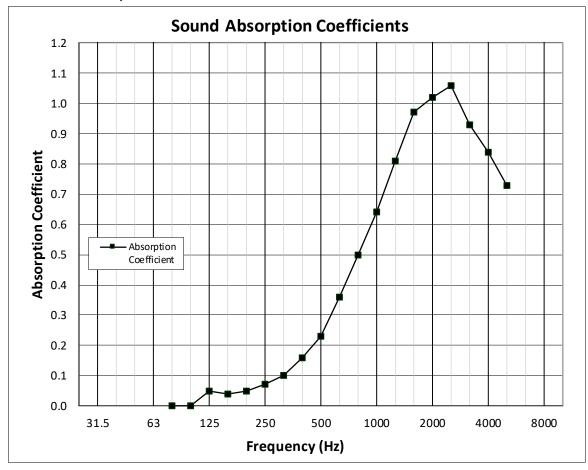
Telephone: 717-764-7700 Facsimile: 717-764-4129 www.intertek.com/building

TEST REPORT FOR THE WOOD VENEER HUB

Report No.: N5313.01-113-11-R0

Date: 04/08/22

N5313.01A GRAPH, Acoustical Wall Panel





Telephone: 717-764-7700 Facsimile: 717-764-4129 www.intertek.com/building

TEST REPORT FOR THE WOOD VENEER HUB

Report No.: N5313.01-113-11-R0

Date: 04/08/22

N53613.01B DATA, Acoustical Wall Panel with 2" mineral wool insulation

TECHNICIAN	Zachary Golden		
SPECIMEN AREA	6.94 m ²		
MOUNTING TYPE	Type C		
	EMPTY	FULL	

	EMPTY	FULL
TEMP °C	20.6	20.7
RH %	50	49
B.P. (mb)	1023	1023

FREQ	EMPTY ROOM	FULL BOOM	ABSORPTION
TREQ	ABSORPTION	ABSORPTION	COEFFICIENT
			COEFFICIENT
(Hz)	(m ²)	(m ²)	
80	5.25	6.02	0.11
100	6.04	7.68	0.24
125	5.24	8.30	0.44
160	4.59	8.24	0.53
200	5.06	10.26	0.75
250	5.41	11.97	0.95
315	5.30	12.22	1.00
400	5.24	12.10	0.99
500	5.26	12.09	0.98
630	5.06	11.93	0.99
800	5.30	12.22	1.00
1000	5.23	12.17	1.00
1250	5.51	12.51	1.01
1600	5.53	12.54	1.01
2000	5.45	12.12	0.96
2500	5.78	12.37	0.95
3150	6.40	12.27	0.85
4000	6.95	12.50	0.80
5000	7.35	12.47	0.74

NRC RATING	0.95	(Noise Reduction Coefficient)
SAA RATING	0.97	(Sound Absorption Average)

Notes:

¹⁾ The NRC rating is the arithmetic average of the sound absorption coefficients at 250, 500, 1000, and 2000 hertz. The average is rounded to the nearest multiple of 0.05.

²⁾ The SAA rating is the arithmetic average of the sound absorption coefficients at the frequencies ranging from 200 to 2500 hertz. The average is rounded to the nearest multiple of 0.01.



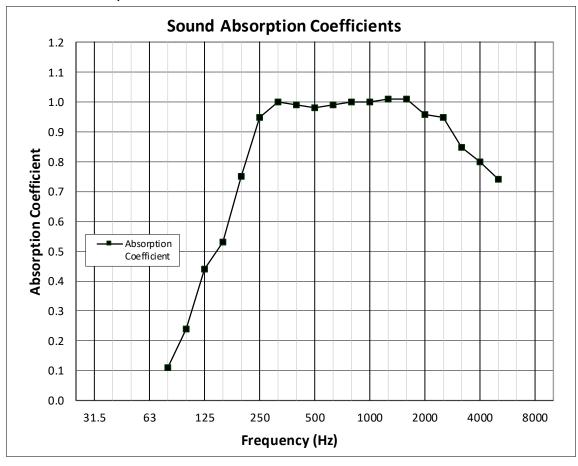
Telephone: 717-764-7700 Facsimile: 717-764-4129 www.intertek.com/building

TEST REPORT FOR THE WOOD VENEER HUB

Report No.: N5313.01-113-11-R0

Date: 04/08/22

N5313.01B GRAPH, Acoustical Wall Panel with 2" mineral wool insulation





Telephone: 717-764-7700 Facsimile: 717-764-4129 www.intertek.com/building

TEST REPORT FOR THE WOOD VENEER HUB

Report No.: N5313.01-113-11-R0

Date: 04/08/22

SECTION 11

PHOTOGRAPHS



Photo No. 1
View of Installed Type A Mount - Test Option N5313.01A



Photo No. 2 Side View of Type A Mount - Test Option N5313.01A



Telephone: 717-764-7700 Facsimile: 717-764-4129 www.intertek.com/building

TEST REPORT FOR THE WOOD VENEER HUB

Report No.: N5313.01-113-11-R0

Date: 04/08/22



Photo No. 3
View of Type C50 Mount Setup – Test Option N5313.01B



Photo No. 4
View of Installed Type C50 Mount - Test Option N5313.01B



Telephone: 717-764-7700 Facsimile: 717-764-4129 www.intertek.com/building

TEST REPORT FOR THE WOOD VENEER HUB

Report No.: N5313.01-113-11-R0

Date: 04/08/22



Photo No. 5
Side View of Type C50 Mount - Test Option N5313.01B



Telephone: 717-764-7700 Facsimile: 717-764-4129 www.intertek.com/building

TEST REPORT FOR THE WOOD VENEER HUB

Report No.: N5313.01-113-11-R0

Date: 04/08/22

SECTION 12

REVISION LOG

REVISION #	DATE	PAGES	REVISION
0	04/08/22	N/A	Original Report Issue