# VNM SHIFTER Quick Guide






#### Content



- 1. Shifter with grid SEQ
- 2. Grid H7
- 3. Knob SEQ
- 4. Knob H
- 5. Nut M18 for knob
- 6. USB cable
- 7. Hexagon alley key
- 8. Update firmware cable

### Connection

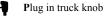




- Plug in USB cable to connect to PC

  H shifter mode (select
- H shifter mode (select by swich to H)
  Sequence mode

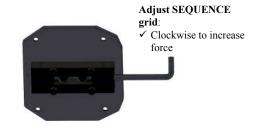
Plug in to update







**Adjust Spring** 



## **Table Clamp**



**Exchange face**