PAXTON ROCKING CHAIR ASSEMBLY GUIDE



CODE	COLOUR	
39401623	W& Warm Grey	
39401624	W& Light Grey	
39401625	Light Oak& Mustard	

sleep well with...KUB

/kubdirect Follow us on Instagram and share your beautiful nursery with us!

/kubdirect Like us on Facebook for sleep tips and advice...

PO Number: 470 20221018



Thank you for purchasing KUB nursery furniture.
This simple guide should ensure you have your furniture up in no time!

Once your KUB furniture is done, why not join us on facebook or visit our website where you will find lots of sleep advice, top tips & fact packed features to ensure that you & your baby get that perfect night's sleep.



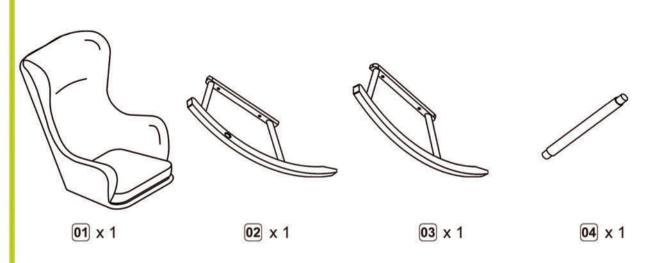


www.kubdirect.co.uk
www.facebook.com/kubdirect

Should you have any problems with your KUB product, Please visit our websites above or email: customercare@kubproducts.com

YOUR SIMPLE PARTS LIST

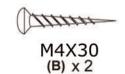


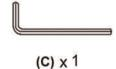




ALL THE FITTINGS YOU WILL NEED



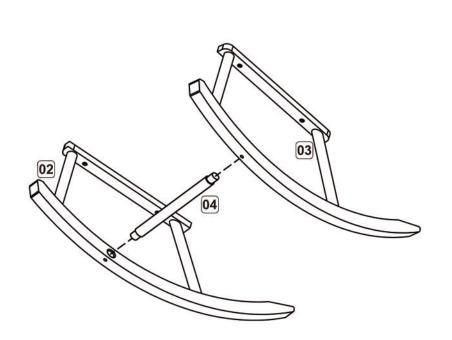


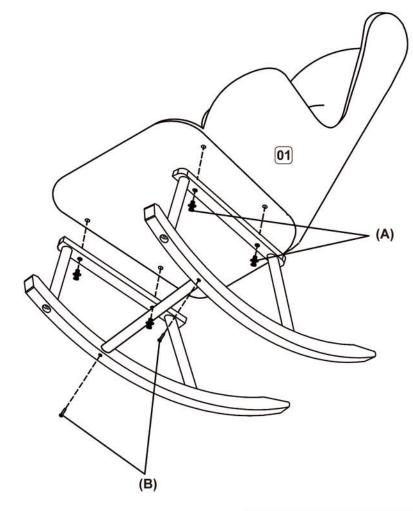


1.

2.







A		4
В	() Tillin	2
С		1

The serious Bit



IMPORTANT, RETAIN FOR FUTURE REFERENCE: READ CAREFULLY Warnings:

- a) Warning: Care should be taken as the underside mechanism of this rocking chair could present a hazard to other people when in use.
- b) Warning: Do not sit on the edge of the seat, armrests or on the backrest as this could cause the chair to tip over.
- c) Warning: Do not use the chair as a step stool.
- d) Warning: Do not leave children unattended on or beside the rocking chair.
- e) Warning: Do not use when bottom screws (fittings B) protrude the top surface of the countersunk hole.

Care and Cleaning

Wipe away spills immediately to prevent staining.

Do not scratch or chip the finish.

Use a cloth dampened with water and/or mild soap or a professional product to clean the fabric.

Always test an inconspicuous area first.

Allow upholstery to dry and brush lightly.

Keep away from the heat to avoid glazing, melting or scorching.

Cushions are to be dry cleaned only.

Do not machine wash the cushions.