

Collection: Foundation Former name: Plati 024



# Inset above counter basin, rectangular

This contemporary inset basin has generous capacity with a low above counter profile and most of the basin sitting below the benchtop. The wide rim enables this inset basin to be used with a variety of benchtop materials.

### Order codes

191458 Kyra 024, 1 taphole Kyra 024, No taphole Old code: SBC-024

191459

Old code: SBC-024-3T 191460 Kyrai 024, 3 tapholes

### **Product details**

TAPHOLE 0, 1 or 3 tapholes.

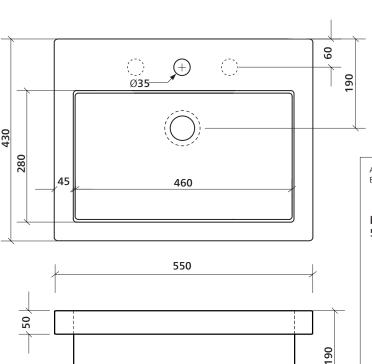
WASTE Suits standard 32 mm waste with overflow (not supplied).

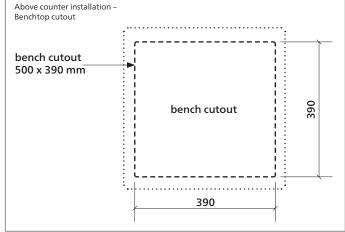
OVERFLOW Standard with overflow. MATERIAL White vitreous china.

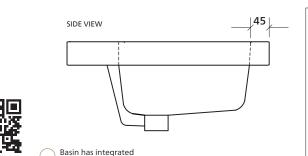
COLOUR White.

FIXING Always use the actual basin to verify cutout.

Use silicone sealant. Do not use epoxy type adhesives.







Premium Basin Wastes (AVAILABLE SEPARATELY)

### POP-OUT BASIN WASTE - WITH CERAMIC CAP AND CHROME BASE

192258 Ceramic Pop-out Basin Waste, White Gloss

(Note: Ceramic caps are also available in other colours and finishes)

## POP-OUT BASIN WASTE – WITH METAL CAP AND MATCHING BASE

192010 Pop-out Basin Waste — Chrome Pop-out Basin Waste — Brushed Nickel 192012 192199 Pop-out Basin Waste — Gunmetal Pop-out Basin Waste — Brushed Gold 192013 192009 Pop-out Basin Waste — White Matte 192011 Pop-out Basin Waste — Black Matte



basin wastes



kitchen + laundry + bathroom ware

- All measurements are in millimetres.
- Dimensions are nominal and subject to normal ceramic manufacturing variations of ±5mm.
- Wastes, taps and bottle traps shown in images are not included unless specified.
- Fixing: Use silicone sealant. Do not use epoxy type adhesives.
- Always use the actual basin to verify cutout.
- $Specifications \ may \ vary \ without \ notice \ as \ part \ of \ our \ continuous \ improvement \ practices.$
- Clean with a damp cloth. Do not use abrasive cleaners, liquids or pastes.