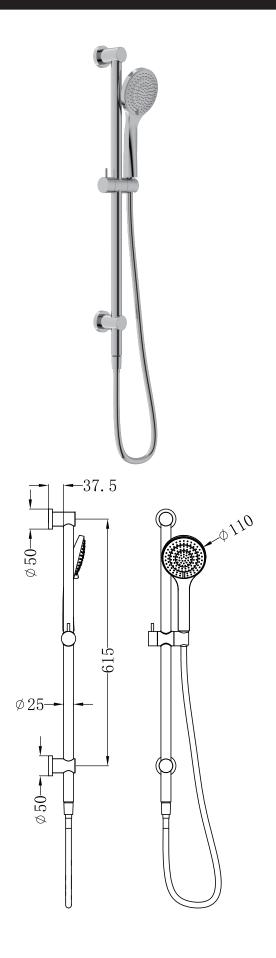


Mecca Rail Shower With Air Shower



SPECIFICATION

PRODUCT CODE YSW2219-05A

WELS RATING 3Star 9L/Min

WATERMARK LICENSE WM-060093

TEMPERATURE RATING Min 1°C-Max 75°C

PERSSURE RATING Min 150KPa-Max 500Kpa

AVAILABLE FINISH

CHROME	N	BRUSHED BRONZE
NR221905aCH		NR221905aBZ
MATTE BLACK		BRUSHED NICKEL
NR221905aMB		NR221905aBN
GUN METAL		BRUSHED GOLD
NR221905aGM		NR221905aBG
GRAPHITE		MATTE WHITE
NR221905aGR		NR221905aMW

MAINTENANCE AND CARE

All surfaces should be cleaned with mild liquid detergent or soap and water. Do not use cream cleaners or citrus based cleaning products, as they are abrasive. Use of unsuitable cleaning agents may damage the surface. Any damage caused in this way will not be covered by warranty

PACKING INCLUDES

- -1x hand shower (built-in check valve)
- -1x shower rail
- -1x adapter
- -1x shower bracket
- -1x 1.5m PVC hose
- -2x back plates
- -1x installation kit









Important

All products must be installed by licensed plumbers.

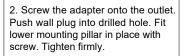
All pipework must be thoroughly flushed prior to installation, as foreign materials may block the flow regulating device and reduce the flow of water.

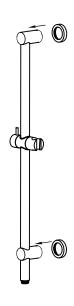


1.Drill a φ6mm hole at the downwards outlet vertical downward position in the recomendation range.

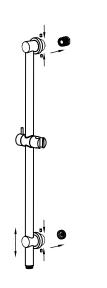




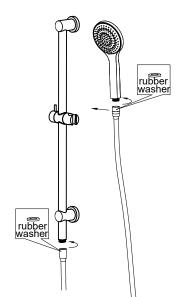




3. Slide both top and bottom back plate onto the rail assembly, as shown on the picture.



4. Push shower rail assembly onto the wall/tile face. Tighten grub screws firmly. Slide the back plates against the wall/tile face properly.



5. Connect shower rail and hand shower with hose. TEST & CHECK FOR LEAKS.