## **FRESH** PREMIUM RANGE BRUSHED NICKEL

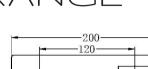


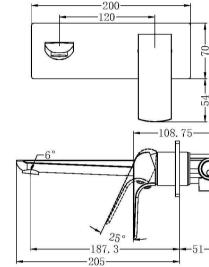
- SLIMLINE DESIGN
- MODERN ROUNDED EDGE LOOK
- 35MM CARTRIDGE
- AVAILABLE IN BRIGHT CHROME / MATTE BLACK OR BRUSHED NICKEL FINISH
- MATCHES EITHER ROUND OR SQUARE ACCESSORIES
- DURABLE STURDY RANGE
- 15 YEAR WARRANTY ON CARTRIDGE





PREMIUM RANGE





1630820 BASIN MIXER 5 STAR 5LPM

-50

118

55.

1630821 HIGH RISE BASIN MIXER FIXED 5 STAR 5LPM

-178.9

cr.

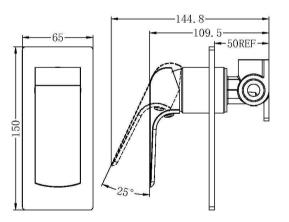
219.

07 C

2 273.

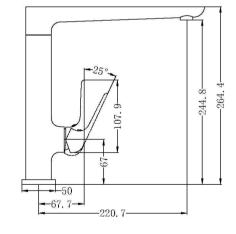
04.

1630823 BASIN / BATH MIXER & SPOUT HANDLE ALWAYS ON RHS



107.4

1630822 BATH OR SHOWER WALL MIXER



1630824 LAUNDRY OR SINK MIXER 6 STAR 4.5 LPM

Disclaimer: Products in this specification manual must by regulation be installed by licensed and registered trade people. The manufacturer/distributor reserves the right to vary specifications or delete models from their range without prior notification. Dimensions and set-outs listed are correct at time of publication however the manufacturer/distributor takes no responsibility for printing errors. Have actual item onsite before commencing any works

Allow +/- variations to the measurements listed here