

AS1428.1 ACCESSIBLE CARE COMPLIANT










AS1428.1 ACCESSIBLE CARE COMPLIANT



III



AS1428.1 AMBULANT COMPLIANT



VITREOUS CHINA CISTERN

RIMLESS INTERNAL PAN RIM





450MM HIGH TO

TOP OF PAN

<u>SUITE INCLUDES:</u> CHROME RAISED BUTTON, VC CISTERN, STAINLESS STEEL FLUSHPIPE, SKIRTED PAN, SINGLE FLAP SEAT

- WITH **BLUE** SEAT
- CODE 1654722
- WITH GREY SEAT
- CODE 1654723

- CONNECTOR SUITE
- VITREOUS CHINA CISTERN
- ROUND CHROME RAISED HEIGHT BUTTON
- 4 STAR WELS 3L
- RIMLESS RIM PAN FOR EASE OF CLEANING
- 310MM PREFERRED SETOUT
- BTM WATER INLET CISTERN
- SINGLE FLAP SEAT
- STAINLESS STEEL FLUSHPIPE

Disclaimer: Products in this specification manual must by regulation be installed by licensed and registered trade people. The manufacturer/distributor reserves the right to vary specifications or delete models from their range without prior notification. Dimensions and set-outs listed are correct at time of publication however the manufacturer/distributor takes no responsibility for printing errors. Have actual item onsite before commencing any works Allow +/- variations to the measurements listed here



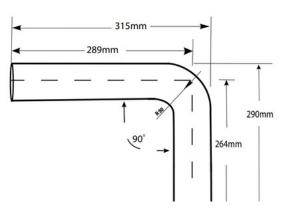


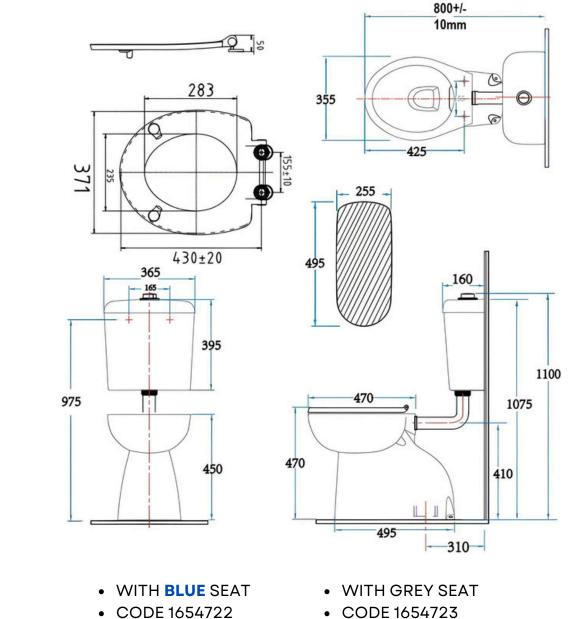
AS1428.1 ACCESSIBLE CARE COMPLIANT



AS1428.1 AMBULANT COMPLIANT

CARE + CASEY CONNECTOR





SUITE INCLUDES: CHROME RAISED BUTTON, VC CISTERN, STAINLESS STEEL FLUSHPIPE, SKIRTED PAN, SINGLE FLAP SEAT

Disclaimer: Products in this specification manual must by regulation be installed by licensed and registered trade people. The manufacturer/distributor reserves the right to vary specifications or delete models from their range without prior notification. Dimensions and set-outs listed are correct at time of publication however the manufacturer/distributor takes no responsibility for printing errors. Have actual item onsite before commencing any works Allow +/- variations to the measurements listed here

