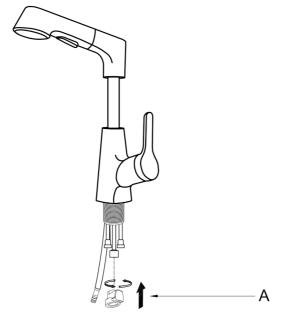
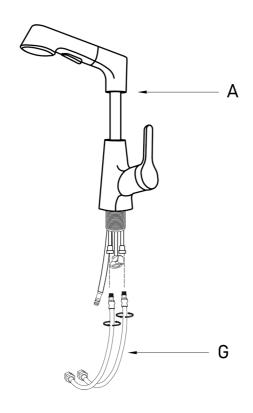


Step 2. Installing the faucet assembly

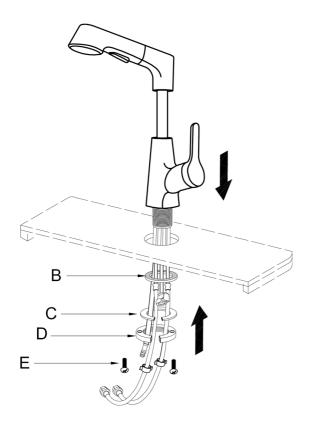


Connect the adapter of the gravity hammer rope to the faucet body.

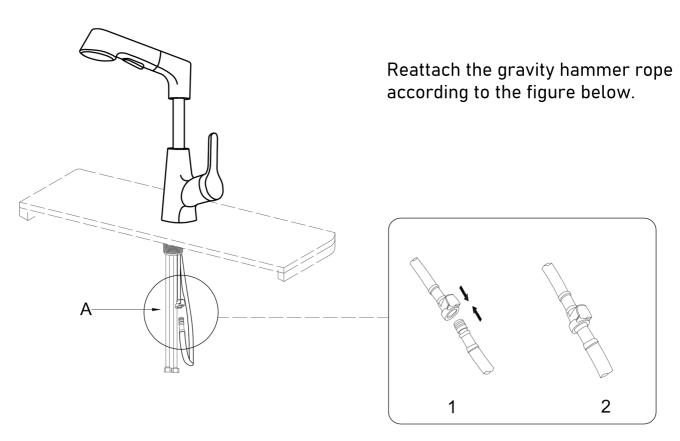


Swivel the hot and cold water pipes (G) into the faucet body (A).

Step 4. Install faucet body to countertop



Insert faucet body through the hole in the sink or the countertop.



Step 6. Install gravity hammer

