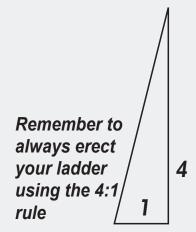


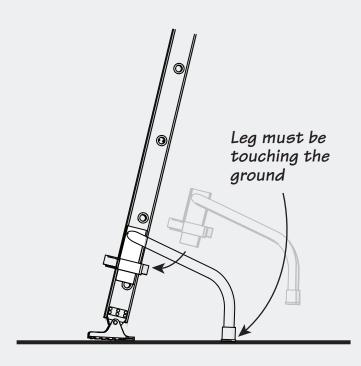
Safety Rail Source®

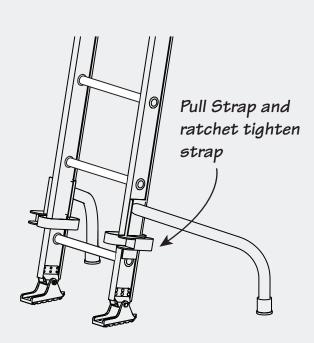
LADDER SAFETY-LEGS

INSTALLATION INSTRUCTIONS

- · Point Safety-Leg toward the wall
- · Set mounting plate against ladder rail
- Wrap strap around ladder rail and thru ratchet axle slot
- Pull strap tight
- Operate ratchet to tighten strap
 (Note: make sure leg is touching the ground)







Warning: Do not attempt to climb the ladder unless the ladder is installed per manufacturer's requirements. Do not alter or use the Ladder Safety-Legs for any reason other than what is depicted in the instructions and shown in the images. If you have any questions, please contact Safety Rail Source at (877) 723-3766.

