SIEMENS

Data sheet 3RV1041-4HA10



Circuit breaker size S3 for motor protection, Class 10 A-release 36...50 A Short-circuit release 650 A Screw terminal Standard switching capacity !!! Phased-out product !!! Successor is SIRIUS 3RV2 Preferred successor type is >>3RV2031-4WA10<<

Figure similar

Product brand name	SIRIUS
Product designation	circuit breaker
Design of the product	for motor protection

Seneral technical data Product extension	
Auxiliary switch	Yes
Power loss [W] total typical	20 W
Surge voltage resistance rated value	6 000 V
Protection class IP	
• on the front	IP20
Shock resistance	25g / 11 ms
Mechanical service life (switching cycles)	
• of the main contacts typical	50 000
Continuous current rated value	50 A

Ambient conditions	
Installation altitude at height above sea level	
• maximum	2 000 m

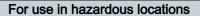
Ambient temperature	
during operation	-20 +60 °C
during storage	-50 +80 °C
during transport	-50 +80 °C
Main circuit	
Number of poles for main current circuit	3
Adjustable pick-up value current of the current-	36 50 A
dependent overload release	
Operating voltage	
• rated value	690 V
 at AC-3 rated value maximum 	690 V
Operating current	
• at AC-3	
— at 400 V rated value	50 A
Operating power	
• at AC-3	
— at 400 V rated value	22 kW
Operating frequency	
• at AC-3 maximum	15 1/h
Auxiliary circuit	
Number of CO contacts	
• for auxiliary contacts	0
Protective and monitoring functions	
Product function	
Ground fault detection	No
Phase failure detection	Yes
Trip class	CLASS 10
Maximum short-circuit current breaking capacity (Icu)	
● at AC at 240 V rated value	100 kA
● at AC at 400 V rated value	50 kA
● at AC at 500 V rated value	12 kA
• at AC at 690 V rated value	6 kA
Short-circuit protection	
Design of the overcurrent release and short-circuit	thermomagnetic
release	
Installation/ mounting/ dimensions	
Mounting position	any
Mounting type	
meaning type	screw and snap-on mounting onto 35 mm standard mounting rail according to DIN EN 50022
Height	

Depth	174 mm
Required spacing	
with side-by-side mounting	
— Backwards	0 mm
— at the side	0 mm

— at the side	0 mm
Connections/Terminals	
Product function	
 removable terminal for auxiliary and control circuit 	No
Type of electrical connection	
• for main current circuit	screw-type terminals with box terminals
 for auxiliary and control current circuit 	screw-type terminals
Arrangement of electrical connectors for main current circuit	front side
Type of connectable conductor cross-sections	
• for main contacts	
— solid	2x (2.5 16 mm²)
— stranded	2x (10 50 mm²), 1x (10 70 mm²)
— finely stranded with core end processing	2x (2.5 35 mm²), 2.5 50 mm²
• at AWG conductors for main contacts	2x (10 1), 1x (10 2)

Certificates/approvals

General Product Approval















IECEx

Declaration of Conformity

Test Certificates

Marine / Shipping













Marine / Ship-

other

ping

Confirmation

Miscellaneous



Further information

Information- and Downloadcenter (Catalogs, Brochures,...)

http://www.siemens.com/industrial-controls/catalogs

Industry Mall (Online ordering system)

https://mall.industry.siemens.com/mall/en/en/Catalog/product?mlfb=3RV1041-4HA10

Cax online generator

http://support.automation.siemens.com/WW/CAXorder/default.aspx?lang=en&mlfb=3RV1041-4HA10

Service&Support (Manuals, Certificates, Characteristics, FAQs,...)

https://support.industry.siemens.com/cs/ww/en/ps/3RV1041-4HA10

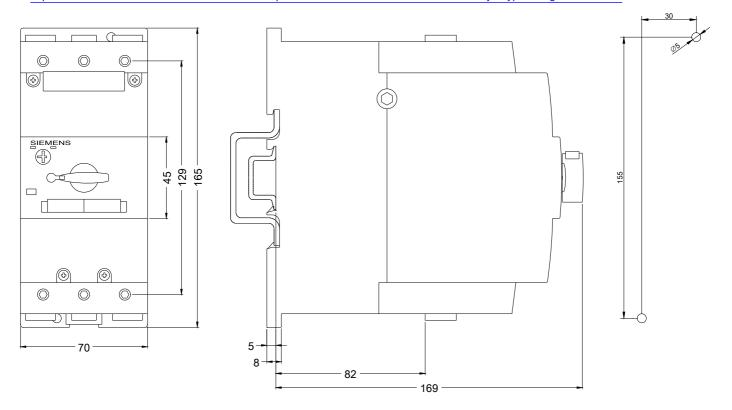
Image database (product images, 2D dimension drawings, 3D models, device circuit diagrams, EPLAN macros, ...) http://www.automation.siemens.com/bilddb/cax_de.aspx?mlfb=3RV1041-4HA10&lang=en

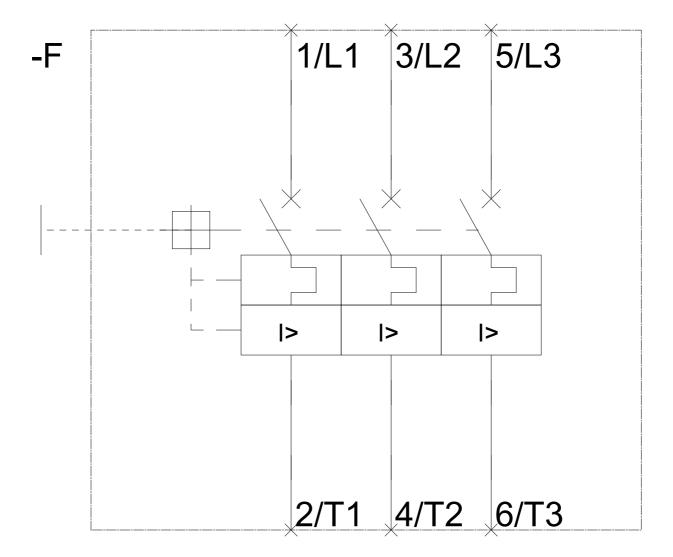
Characteristic: Tripping characteristics, I2t, Let-through current

https://support.industry.siemens.com/cs/ww/en/ps/3RV1041-4HA10/char

Further characteristics (e.g. electrical endurance, switching frequency)

http://www.automation.siemens.com/bilddb/index.aspx?view=Search&mlfb=3RV1041-4HA10&objecttype=14&gridview=view1





last modified: 07/25/2018 🗗