SIEMENS

Data sheet 3RV1031-4GA10



Circuit breaker size S2 for motor protection, Class 10 A-release 36...45 A Short-circuit release 585 A Screw terminal Standard switching capacity !!! Phased-out product !!! Successor is SIRIUS 3RV2 Preferred successor type is >>3RV2031-4VA10<<

Figure similar

Product brand name	SIRIUS
Product designation	circuit breaker
Design of the product	for motor protection

General technical data		
Product extension		
Auxiliary switch	Yes	
Power loss [W] total typical	20 W	
Surge voltage resistance rated value	6 000 V	
Protection class IP		
• on the front	IP20	
Shock resistance	25g / 11 ms	
Mechanical service life (switching cycles)		
 of the main contacts typical 	50 000	
Continuous current rated value	45 A	

Ambient conditions	
Installation altitude at height above sea level	
• maximum	2 000 m

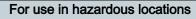
Ambient temperature	
during operation	-20 +60 °C
during storage	-50 +80 °C
during transport	-50 +80 °C
Main circuit	
Number of poles for main current circuit	3
Adjustable pick-up value current of the current-	36 45 A
dependent overload release	
Operating voltage	
• rated value	690 V
 at AC-3 rated value maximum 	690 V
Operating current	
• at AC-3	
— at 400 V rated value	45 A
Operating power	
• at AC-3	
— at 400 V rated value	22 kW
Operating frequency	
• at AC-3 maximum	15 1/h
Auxiliary circuit	
Number of CO contacts	
● for auxiliary contacts	0
Protective and monitoring functions	
Product function	
 Ground fault detection 	No
 Phase failure detection 	Yes
Trip class	CLASS 10
Maximum short-circuit current breaking capacity (Icu)	
● at AC at 240 V rated value	100 kA
• at AC at 400 V rated value	50 kA
• at AC at 500 V rated value	10 kA
• at AC at 690 V rated value	4 kA
Short-circuit protection	
Design of the overcurrent release and short-circuit	thermomagnetic
release	
Installation/ mounting/ dimensions	
Mounting position	any
Mounting type	screw and snap-on mounting onto 35 mm standard mounting rail according to DIN EN 50022
Height	

Depth	149 mm
Required spacing	
 with side-by-side mounting 	
— Backwards	0 mm
— at the side	0 mm

0 mm
No
screw-type terminals with box terminals
screw-type terminals
front side
2x (0.75 16 mm²)
2x (0.75 25 mm²), 1x (0.75 35 mm²)
2x (0.75 16 mm²), 0.75 25 mm²
2x (18 2), 1x (18 2)

Certificates/approvals

General Product Approval















IECEx

Declaration of Conformity

Test

Certificates

Marine / Shipping













other

Confirmation

Miscellaneous



Further information

Information- and Downloadcenter (Catalogs, Brochures,...)

http://www.siemens.com/industrial-controls/catalogs

Industry Mall (Online ordering system)

https://mall.industry.siemens.com/mall/en/en/Catalog/product?mlfb=3RV1031-4GA10

Cax online generator

http://support.automation.siemens.com/WW/CAXorder/default.aspx?lang=en&mlfb=3RV1031-4GA10

Service&Support (Manuals, Certificates, Characteristics, FAQs,...)

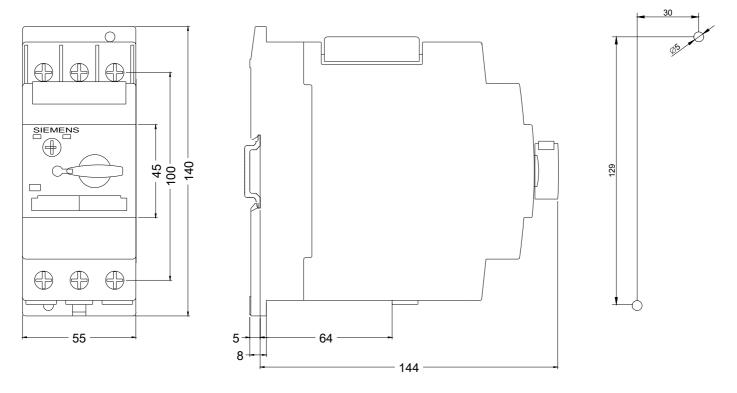
https://support.industry.siemens.com/cs/ww/en/ps/3RV1031-4GA10

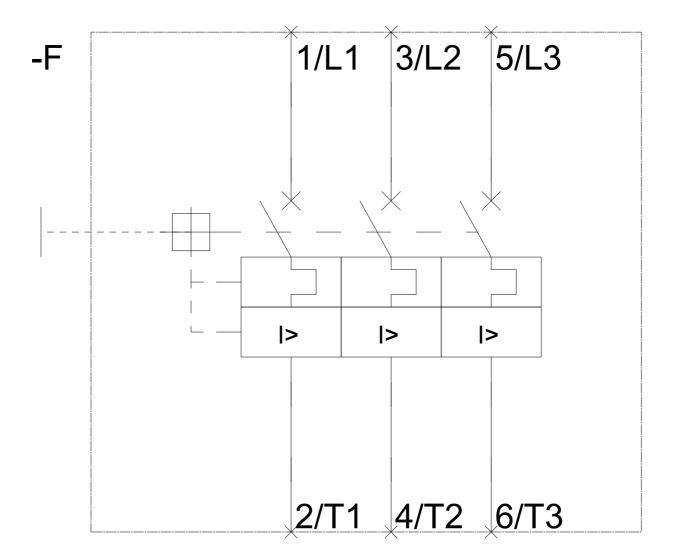
Image database (product images, 2D dimension drawings, 3D models, device circuit diagrams, EPLAN macros, ...) http://www.automation.siemens.com/bilddb/cax_de.aspx?mlfb=3RV1031-4GA10&lang=en

Characteristic: Tripping characteristics, I2t, Let-through current

https://support.industry.siemens.com/cs/ww/en/ps/3RV1031-4GA10/char

Further characteristics (e.g. electrical endurance, switching frequency)
http://www.automation.siemens.com/bilddb/index.aspx?view=Search&mlfb=3RV1031-4GA10&objecttype=14&gridview=view1





last modified: 07/25/2018 🗗