201801 VER 1.0



65W LED Slim Canopy Light





Features

- Lumileds LED, high luminous efficiency and long working life.
- High efficiency LED Driver, the wide range input voltage AC120-277V.
- Die Cast aluminium cooling design, high quality and better cooling for LED Tj < 85° C.
- Excellent Optics design, greatly improve the light utilization and evenness.
- Motion sensor Control Available (Option)

Product Applications

WSD LED Slim Canopy Light series can be widely used in outdoor lighting(Wet location), Excellent for Museums, Art Galleries, Parking Gragre, Buildings, The lawn, Industrial areas, Residential areas, Sidewalks, Schools and etc, and many more applications.



WSD LED INC Add: 1250 Wattley Way, STE100, McKinney, TX 75069.

The Brighter Choice

211

LISTED E354939

WET LOCATION



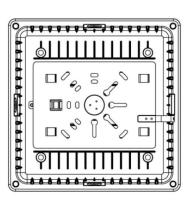
Product family data sheet

Specifications

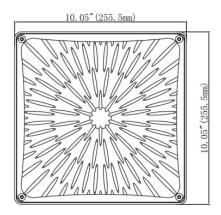
Unit:inch(mm)

Structure FeaturesShell materials: Aluminum & PC.

- Finish: Dark Bronze/White
- Net weight : 2.7Kg (6.0 lbs)
- Product Size:255.5mm*255.5mm*83.7mm
- Carton Size:270mm*270mm*110mm



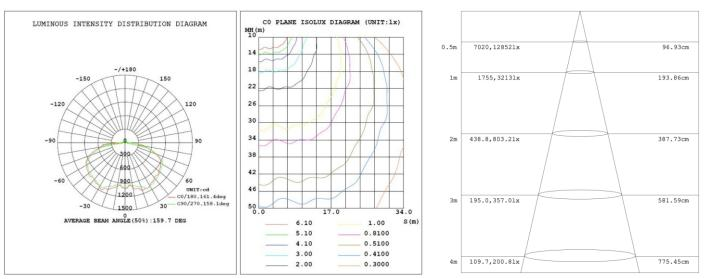




Technical Parameters

WSD-CP65W27-XXK-Z[D,W,B,S]-*[Blank,M]								
Power	65W	Lighting Angle	159°					
Input Voltage	AC120-277V	LED Brightness Decay	<5%/6000 hrs					
PF	>0.95	Working Life	>50000 hrs					
Driver Efficiency	>90%	Working Temperature	-30 - +45℃					
Luminous Flux	8450 Lm	Storage Temperature	-40 -+80°C					
Color Temperature	4000K/5000K	Protection Level	Wet Location/IP65					
CRI	Ra>70	Cable	Input Connect, 0.3m					
Optional dimming function	1-10Vdc							

Photometry



Example:WSD-CP65W27-XXK-Z[D,W,B,S]-*[Blank,M]								
WSD	CP	65W	27	ХХК	Z	*		
Conmpany	Product	Power	Voltage	Color Temp	Finish	Motion sensor		
	CP	65W(65W)	27	40K(4000K)	D (Dark Bronze)	М		
	Slim Canopy		AC120-277V	50K(5000K)±500K	W (White)	Motion sensor		
INC					B (Black)			
					S (Silvery)			