

45W LED Slim Canopy Light





Features

- · Lumileds LED, high luminous efficiency and long working life.
- High efficiency LED Driver, the wide range input voltage AC120-277V/AC200-480V/347V.
- Die Cast aluminium cooling design, high quality and better cooling for LED Tj < 85℃. Excellent
- Optics design, greatly improve the light utilization and evenness.
- Motion sensor Control Available (Option)

Product Applications

WSD LED Slim Canopy Light series can be widely used in outdoor lighting(Wet location), Excellent for Museums, Art Galleries, Parking Gragre, Buildings, The lawn, Industrial areas, Residential areas, Sidewalks, Schools and etc, and many more applications.





















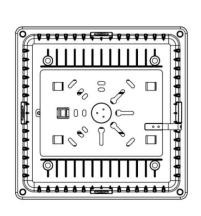
www.wsdled.cc

Specifications

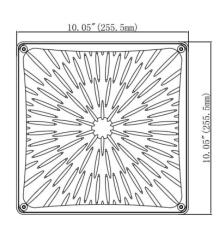
Unit:inch(mm)

Structure Features

- Shell materials: Aluminum & PC.
- Finish: Dark Bronze/White
- Net weight: 2.47Kg (5.5 lbs)
- Product Size: 255.5mm*255.5mm*83.7mm
- Carton Size:270mm*270mm*110mm



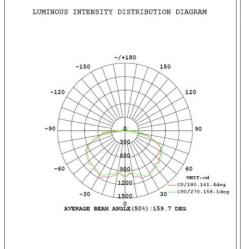


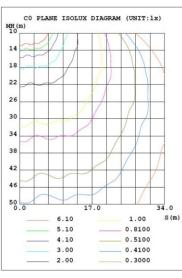



Technical Parameters

WSD-CP45W27-XXK-Z[D,W,B,S]-*[Blank,M]								
Power	45W	Lighting Angle	159°					
Input Voltage	AC120-277V/AC200-480/347V	LED Brightness Decay	<5%/6000 hrs					
PF	>0.95	Working Life	>50000 hrs					
Driver Efficiency	>90%	Working Temperature	-30 - +45℃					
Luminous Flux	5850 Lm	Storage Temperature	-40 -+80°C					
Color Temperature	4000K/5000K	Protection Level	Wet Location/IP65					
CRI	Ra>70	Cable	Input Connect, 0.3m					
Optional dimming function	1-10Vdc							

Photometry







Example:WSD-CP45W27-XXK-Z[D,W,B,S]-*[Blank,M]								
WSD	CP	45W	27	XXK	Z	*		
Conmpany	Product	Power	Voltage	Color Temp	Finish	Motion sensor		
	CP	45W(45W)	27	40K(4000K)	D (Dark Bronze)	М		
	Slim Canopy		AC120-277V	$50K(5000K)\pm500K$	W (White)	Motion sensor		
INC			48		B (Black)			
			AC200-480V		S (Silvery)			

www.wsdled.cc