LED Cylinder Light - Single RGB

LOT-CL-12-12/LOT-CL-18-12/LOT-CL-24-12 LOT-CL-30-12/LOT-CL-36-12/LOT-CL-48-12



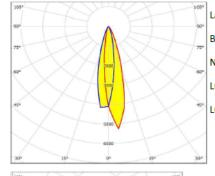


LED Cylinder Light - Single RGB

LOT-CL-12-12/LOT-CL-18-12/LOT-CL-24-12 LOT-CL-30-12/LOT-CL-36-12/LOT-CL-48-12

Product Number	LOT-CL-12-12/LOT-CL-18-12/LOT-CL-24-12/LOT-CL-30-12/LOT-CL-36-12/LOT-CL-48-12
Lumen Output	360lm - 540lm - 720lm - 900lm - 1080lm - 1440lm
Wattage	12W - 18W - 24W - 30W - 36W - 48W
Lumen Efficacy	30-50lm/w
ССТ	RGB
Beam Angle	15° 30° 45° 60° 90°
Input Voltage	100 - 277v
IP Rating	IP65
Size	90x260mm 108x300mm 145x300mm 160x240mm
LED Chip	Epileds

Light output:



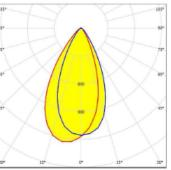
Lamp type: LED

Beam angle: 15°

Nominal lamp power: 12W

Luminous efficacy: 77.8lm/W

LOR: 100%



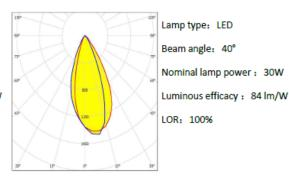
Lamp type: LED

Beam angle: 60°

Nominal lamp power: 30W

Luminous efficacy: 80 lm/W

LOR: 100%



Lamp type: LED

Beam angle: 90°

Nominal lamp power: 48W

Luminous efficacy: 81 lm/W

LOR: 100%

Product Description

The LED Cylinder Light - Single RGB provides dramatic LED lighting for entryway pillars, restaurant lighting, condominiums, hotels, lobbies, and luxury commercial properties. This cylinder light is rated IP65, has a Mean Well driver, an Epileds chip, and comes in multiple angle options, with various wattages available. LED technology is UV-free and mercury-free, providing a safe environment for your property.



www.Lightingoftomorrow.com 1 - 800 - 538 - 4446