Video | MIC IP starlight 7100i

# **MIC IP starlight 7100i**

www.boschsecurity.com





The MIC IP starlight 7100i camera is an advanced PTZ surveillance platform for mission-critical applications. With starlight imaging technology and excellent low-light sensitivity, the camera is the perfect solution for robust and high-quality imaging needs.

The camera's ruggedized design meets customer expectations in demanding environments that exceed the capabilities of conventional IP cameras. Even in installations subject to harsh shock/vibration conditions and/or extreme weather, the camera provides high-quality video images.

The camera is the ideal choice for:

- Transportation: highways, bridges/tunnels, and ports
- Critical infrastructure: power generation/ transmission, refineries/pipelines, and mining
- High-security: government facilities and data centers
- Mission-critical applications involving harsh environments that require high-resolution imaging



- Starlight camera technology with excellent low-light sensitivity (color = 0.0053 lx) and High dynamic range (120 dB) (to see details in bright and dark areas simultaneously)
- Exceptional strength and ruggedness for any outdoor application including traffic monitoring (bridges, tunnels, or highways), perimeter protection, city surveillance, and mining
- Built-in Camera Trainer to train the camera to recognize user-specified target objects, such as moving and non-moving objects, to alert operators of unusual scene activity
- Edge intelligence with Intelligent Tracking and object detection even when the camera is moving
- Optional illuminator with multispectrum LEDs that distribute IR light uniformly in the field (up to 550 m (1804.50 ft)) to avoid dark spots or an overilluminated scene
  - Complex scenes with many details under any lighting condition
  - Installations where downtime is undesired because of high service costs

#### Functions

#### **Exceptional low-light performance**

The latest sensor technology combined with the sophisticated noise suppression results in an exceptional sensitivity in color. The low-light performance is so good that the camera continues to provide excellent color performance even with a minimum of ambient light.

#### High dynamic range

The dynamic range of the camera is outstanding and is obvious in real-world performance comparisons. In extended dynamic range mode, the camera uses an electronic shutter to capture four images with different exposure time and reproduce a high-contrast frame. The result is that you can view details in both the bright areas (highlights) and the dark areas (shadows) of a scene at the same time. You can easily distinguish objects and features (for example, faces) with bright backlight.

#### Ruggedized design for extreme applications

The camera is designed to last in surveillance applications that are beyond the mechanical capabilities of conventional positioning systems. The entire metal body is anodized and has been engineered to withstand high-impact, low-frequency vibration. The camera models comply to IK10 rating for impact resistance and to the IEC 60068 standards applicable to vibration and shock.

The camera has a closed-loop positioning system. The system allows the camera to maintain its position under continuous vibration or after an extreme shock event, even without homing or pre-position calibration. The camera benefits from Bosch domain knowledge in material engineering and coatings. As a result, the superior metallurgy and the finish of the camera provide unprecedented protection against corrosion. The camera has been tested for 2000 hours for salt spray per ISO 12944-6: C5-M (High); Aluminum Housing Components.

#### Defroster on the viewing window

The window defroster helps to decrease or to prevent a build-up of ice on the camera window. Even in very cold environments, where other cameras suffer from frosted windows, the MIC camera lets you see more and see better.

Note: This feature is available on enhanced models only.

#### Robust design rated to an industry-leading IP68, Type 6P, IK10

Subjected and certified to rigorous dust and immersion tests (IP68, Type 6P) and impact test (IK10), MIC cameras are perfectly suited for installation in even the most unforgiving environments. Anodized aluminum housing and robust, powder coat paint give unequalled corrosion protection to each MIC camera. Reliable O-ring seals completely protect the internal components from the external environment, meaning that there is no need to pressurize the camera. To guarantee unit integrity, the factory tests each MIC camera for leaks before shipping.

#### Pan and tilt drive mechanism

The pan and tilt mechanism is a ruggedized, directdrive system. The brushless motors directly control the pan and tilt movement using a finely-tuned gear train designed to minimize backlash and support continuous operation without significant wear and tear.

**Note**: The anti-backlash drivetrain is available on enhanced models only.

With a full 360° continuous rotation pan and 290° tilt control (on upright models without illuminators) and super-quick pan (120°/second) and tilt (90°/second) for exceptional viewing capability, the camera outperforms other cameras in its class.

#### Snap to zoom

Drawing a box in the image will trigger the camera to zoom to the correct position.

#### **Dual-mode Illumination**

The field-installable MIC illuminator accessory (sold separately) has IR LEDs and White light LEDs. IR LEDs enable Detection of objects 550 m (1804.50 ft) away. **Note**: The cameras in this product family are compatible with MIC-ILx-400 models only. The following table identifies the application for each type of LED.

Application	Type of illuminator
Close-range illumination	940 nm IR LEDs
Long-range detection	850 nm IR LEDs
Identification and deterrent	White light LEDs

The MIC camera can steer the IR beam dynamically to match the illumination intensity with the camera's field of view according to the zoom level.

Beam intensity is controlled automatically or manually, depending on user preference. Decreasing intensity reduces overexposure.

The patented, integrated Constant Light technology delivers a consistent level of illumination performance throughout the life of the product, even in fluctuating temperatures.

White light mode allows operators to capture full scene details in color or use the light as a deterrent effect.

#### H.265 high-efficiency video encoding

The camera is designed on the most efficient and powerful H.264 and H.265/HEVC encoding platform. The camera is capable of delivering high-quality and high-resolution video with very low network load. With a doubling of encoding efficiency, H.265 is the new compression standard of choice for IP video surveillance systems.

#### Intelligent streaming

Smart encoding capabilities, together with Intelligent Dynamic Noise Reduction technology and analytics, reduce the bandwidth consumption to extremely low levels. Only relevant information in the scene, like motion, or objects found with the analytics, need to be encoded.

The camera is capable of quad streaming which allows the camera to deliver independent, configurable streams for live viewing, recording, or remote monitoring via constrained bandwidths.

#### **Recording and storage management**

Control recording management with the Bosch Video Recording Manager application, or use the local storage and iSCSI targets in the camera directly without any recording software. Use a memory card of a maximum of 2 TB for

recording "at the edge" or for Automatic Network Replenishment (ANR) technology to improve the reliability of the recording.

Pre-alarm recording in RAM reduces bandwidth consumption on the network and extends the effective life of the memory card.

Note: The memory card feature is available for enhanced models only.

#### Intelligent Video Analytics on the edge

The camera includes the latest release of Intelligent Video Analytics application for use on prepositions.

Designed for mission-critical applications, the video analytics can reliably detect, track, and analyze moving objects while suppressing unwanted alarms from spurious sources in the image, even in harsh weather conditions.

Advanced tasks like multiple line crossing, loitering, idle / removed object detection, crowd density estimation, occupancy and people counting are available for live alarming and forensic search. Object filters based on size, speed, direction, aspect ratio, and color can be defined.

A simplified calibration mode reduces installation time significantly, because you only need to enter the installation height once for each camera, independent of pre-positions.

After the camera is calibrated, the analytics engine can automatically classify objects as upright person, car, bike, or truck.

#### Support for specific use cases

The video analytics software offers easy setup by providing optimal default values for several applications. Calibrate the camera, then simply select the desired use case and adapt the offered alarm fields and lines to your field of view. This is available for the following scenarios:

- Intrusion detection: small area, single alarm field
- Intrusion detection: long distance, two alarm fields have to trigger
- People counting
- Traffic monitoring: wrong way detection
- Traffic monitoring: automatic incident detection with wrong way detection, pedestrian detection, slow vehicles, stopped vehicles and dropped objects

#### Video analytics while camera is moving

Outside of pre-positions and even while the PTZ camera is moving, whether on guard tours or manually, the Intelligent Video Analytics application can detect and start alarms when objects are in alarm fields. These alarm fields are defined once across all PTZ camera views. The camera can automatically trigger an alarm if any part of a field within the camera's view becomes active while on a guard tour sweeping across the monitored areas.

#### **Camera Trainer**

Based on examples of target objects and non-target objects, the new Camera Trainer program uses machine learning to allow the user to define objects of interest and generate detectors for them. In contrast to the moving objects that the Intelligent Video Analytics application detects, the Camera Trainer program detects both moving and non-moving objects and classifies them immediately. Using Configuration Manager, you can configure the Camera Trainer program using both live video as well as recordings available through the respective camera. The resulting detectors can be downloaded and uploaded for distribution to other cameras.

A free of charge license is required to activate the Camera Trainer program.

#### Intelligent Tracking

When the Intelligent Video Analytics application in the camera detects objects or individuals, the camera can automatically activate the Intelligent Tracking feature, which controls the pan/tilt/zoom actions of the camera to track objects and keep them in view. The newest generation of the Intelligent Tracking feature ensures smoother camera motion for more comfortable viewing and more reliable tracking of objects even under challenging scenes. Areas with potentially interfering background motion (moving trees, pulsating lights, and busy roads) can be masked out.

The camera supports 2 Intelligent Tracking modes:

- Auto mode: In this mode, the camera follows any object that has triggered an alarm in the Intelligent Video Analytics application. This mode is most useful for scenarios where the alarm cases can be clearly defined, for example, when no motion is expected at all.
- Click mode: In this mode, users can click on any object detected by the Intelligent Video Analytics application to enable the camera to track the movement of the selected object. This mode is most useful for scenarios where normal scene activity is expected.

#### Image Stabilization

As PTZ cameras continue to increase their optical zoom capabilities, image stabilization becomes critical to eliminate movement caused by unstable camera mounts. Minor movement of the camera mount can shift the field of view by a large distance when the camera is zoomed to a high value. This can render images unusable. The camera incorporates an Image Stabilization algorithm that allows the camera to detect continuous vibration. If it detects vibration, the camera dynamically corrects the shaky video in both the vertical and horizontal axis, resulting in exceptional image clarity and a stable field of view on the monitor.

#### Simple set-up

The camera has a very intuitive user interface that allows fast and easy configuration. Configurable scene modes are provided with the best settings for a variety of applications.

#### Standard

This mode is optimized for most standard scenes both indoor and outdoor.

Color Only (Traffic)

In this mode, the camera does not switch to monochrome mode at low light levels. The mode is optimized to minimize motion artifacts and to capture the color of vehicles/pedestrians and traffic lights, even at night, for scenarios such as city surveillance and traffic monitoring.

Indoor

This mode is ideal for indoor applications where lighting is constant and does not change. Auto white balance will be mainly focused on low color temperature 3200K.

- Vibrant
- Illuminator

This mode gives optimized performance when using the MIC illuminator accessory.

#### AE region and Focus region

With the Auto AE function, the camera computes the lighting condition of the entire scene. Then the camera determines the optimum level of iris, gain, and shutter speed.

In AE region mode, users can designate a specified area of the scene, based on pre-positions. The camera computes the lighting condition of the specified area. Then the camera determines the optimum level of iris, gain, and shutter speed to get an image.

Focus region mode, unlike normal auto focus mode, allows users to focus on a specified area of the scene.

#### **Data security**

Special measures are necessary to ensure the highest level of security for device access and data transport. On initial setup, the camera is only accessible over secure channels. You must set a service-level password in order to access camera functions. Web browser and viewing client access can be protected using HTTPS or other secure protocols that support state-of-the-art TLS 1.2 protocol with updated cipher suites including AES encryption with 256 bit keys. No software can be installed in the camera, and only authenticated firmware can be uploaded. A threelevel password protection with security recommendations allows users to customize device access. Network and device access can be protected using 802.1x network authentication with EAP/TLS protocol. Superior protection from malicious attacks is guaranteed by the Embedded Login Firewall, on-board Trusted Platform Module (TPM) and Public Key Infrastructure (PKI) support.

The advanced certificate handling offers:

Self-signed unique certificates automatically created
 when required

- Client and server certificates for authentication
- Client certificates for proof of authenticity
- Certificates with encrypted private keys

#### Software sealing

After camera configuration is set and should not be changed, system administrators can enable software protection that seals the camera configuration. Any change of the sealing status and any change to static configuration, accidentally or intentional, will break the seal. The camera then sends an alarm message that the video management system can use to start an appropriate alarm scenario. The camera creates a separate log file of all changes that have an effect on the sealing status.

#### System integration and ONVIF conformance

The camera conforms to the specifications for ONVIF Profile S and ONVIF Profile G. (ONVIF is the acronym for Open Network Video Interface Forum.) For H.265 configuration, the camera also supports Media Service 2, which is part of ONVIF Profile T. Compliance with these standards guarantees interoperability between network video products, regardless of manufacturer. Third-party integrators can easily access the internal feature set of the camera for integration into large projects. For more information, see the Bosch Integration Partner Program (IPP) website (ipp.boschsecurity.com).

#### Ease of installation

The camera has been designed for quick and easy installation, a key feature from Bosch IP video security products.

The camera supports mounting in upright, inverted, or canted orientation. The on-site canting functionality lets installers tilt down the upper section of the camera at a 35° angle. At this angle, operators can see the scene directly below the camera.

#### **Power options**

The camera can be powered by a network compliant to High Power-over-Ethernet using a Bosch model of High PoE Midspan (sold separately). With this configuration, only a single cable connection (Cat5e/ Cat6 Shielded Twisted Pair (STP)) is needed to view, to power, and to control the camera.

For maximum reliability, the camera can operate with a redundant power system of a High PoE Midspan and a separate 24 VAC power source connected simultaneously. If either the High PoE or 24 VAC power source fails, the camera seamlessly transitions to the remaining power source.

The 60 W midspan can supply power to models without an illuminator accessory. The 95 W midspans can supply power to all models of MIC IP starlight 7100i, including models with the illuminator accessory.

The camera can also accept a standard 24 VAC power source if a High PoE network interface will not be used. User-supplied wiring must be in compliance with electrical codes (Class 2 power levels). Refer to the table in the Installation/configuration notes section for more information.

#### **Camera Diagnostics**

The camera has several built-in sensors / advanced diagnostics that display warnings on the camera's OSD about the health of the camera. The diagnostics log records the events such as:

- Low voltage a drop in incoming power below the level where the camera becomes non-functional
- High temperature the internal temperature exceeds
   specifications
- Low temperature the internal temperature exceeds
   minimum levels
- High humidity the internal humidity exceeds 70%
- High vibration the acceptable level of acceleration forces was exceeded
- Total hours of camera operation
- Illuminator aging history

Certain events also appear on the camera's OSD. These diagnostic records are available for the installation or service technician to review.

#### **Unsurpassed reliability**

As with all Bosch products, the camera is designed using the industry's best design process and is subjected to the most stringent testing standards such as HALT (highly accelerated life testing), which pushes the limits of products to ensure reliability throughout their lifetime.

#### **Project Assistant**

**Project Assistant** by Bosch is the market's most easyto-use app for initial installation and basic configuration of IP cameras. Off-site and without connection to the camera, basic configurations can already be covered and shared with colleagues. Onsite, these pre-configurations can simply be pushed onto the camera, making the installation procedure easier and less time consuming. Already configured cameras can be integrated as well. The app allows easy viewing and adjustment of the camera's field of view. The app automatically generates a comprehensive report of the commissioned cameras.

#### **Certifications and approvals**

For a full list of all related certifications/standards, refer to the Product Tests Report, available on the online catalog, on the Documents tab of the product page for your device. If the document is unavailable on the product page, contact your sales representative.

Electromagnetic Compatibility (EMC)	Complies with FCC 47 CFR Part 15, ICES-003, and CE regulations, including latest versions of: EN 50130-4 EN 50121-4 (Railway applications) EN 55032 CISPR 32
--	--

Product Safe	ety	Complies with UL, CE, CSA, EN, and IEC Standards including: UL 62368-1 UL 60950-1, Ed. 2 CAN/CSA-C22.2 No. E60950-1B-07 EN 62368-1 EN 60950-1 CAN/CSA-C22.2 No. 62368-1-14 IEC 62368-1 Ed.2 IEC 60950-1 Ed.2 IEC 60950-22 Ed.2
Marks		UL, CE, WEEE, RCM, EAC, VCCI, FCC, RoHS

#### Installation/configuration notes

In the table below, an "X" identifies the power source options for MIC IP camera models.

Camera models	60 W midspan	95 W midspan	24 VAC PSU*
Models with illuminator		Х	Х
Models without illuminator	Х	Х	Х

\* recommended: 24V at 100VA, 4A with a slow blow fuse

#### Technical specifications

Imager	1/2 in. CMOS sensor
Effective Picture Elements (Pixels)	1937 x 1097 (2.12 MP)
Lens	30x motorized Zoom 6.6 mm to 198 mm F1.5 to F4.8
Field of View (FOV)	2.1° to 58.3°
Focus	Automatic with manual override
Iris	Automatic with manual override
Digital Zoom	12x
Day/Night switch	Automatic IR cut filter

#### **Video performance - Sensitivity**

(3100K, reflectivity 89%, 1/30, F1.6, 30 IRE)		
Color		0.0053 lx
Monochrome		0.0017 lx
Video performance - Dynamic range		
High dynamic range	120	dB
Measured according to IEC 62676 Part 5)	104	dB

#### Additional Camera Settings

Gain control	AGC, Fixed
Aperture Correction	Horizontal and vertical
Electronic Shutter Speed (AES)	1/1 sec to 1/10000 sec (22 steps)
Signal-to-Noise Ratio (SNR)	>55 dB
Day/Night switch	Automatic IR cut filter
Backlight compensation (BLC)	On / Off / Intelligent Auto Exposure (IAE)
White balance	2000 K to 10,000 K ATW, AWB Hold, Extended ATW, Manual, Sodium Lamp Auto, Sodium Lamp
Day/Night	Monochrome, Color, Auto
Defog mode feature	Improves visibility when viewing foggy or other low-contrast scenes.
Noise Reduction	Intelligent Dynamic Noise Reduction

### Video content analysis

Analysis type	Intelligent Video Analytics
Configurations	Off / Global VCA / Profiles 1 - 16
Calibration	Automatic self-calibrating when height is set
Alarm rules (combinable)	Any object Object in field Crossing line Entering field Leaving field Loitering Following route Idle object Removed object Counter Occupancy Crowd detection Condition change Similarity search Tampering
Object filters	Duration Size Aspect ratio v/h Speed Direction Object classes (Upright persons, Bikes, Cars, Trucks) Color

DORI	Definition	Distance	to	Object
		WIDE 1X	TELE 30X	Scene width
Detection	25 pixels/m	69 m	2895 m	77 m
	(8 pixels/ft)	(226 ft)	(6873 ft)	(252 ft)
Observation	63 pixels/m	27 m	834 m	31 m
	(19 pixels/ft)	(89 ft)	(2726 ft)	(100 ft)
Recognition	125 pixels/m	14 m	419 m	15 m
	(38 pixels/ft)	(46 ft)	(1375 ft)	(50 ft)
Identification	250 pixels/m	7 m	210 m	8 m
	(76 pixels/ft)	(23 ft)	(689 ft)	(25 ft)

#### Miscellaneous

Sectors	4, 6, 8, 9, 12, or 16 user-selectable, independent Sectors, each with 20 characters per Title
Privacy Masks	32 individually configurable Privacy Masks; maximum 8 per Pre-position; programmable with 3, 4 or 5 corners; selectable color of Black, White, or Gray, as well as an "Auto" option in which the camera selects the most prevalent of the three colors in the background scene as the pattern color.
Virtual Masks	24 individually configurable Virtual Masks to hide parts of the scene (background motion such as moving trees, pulsating lights, busy roads, etc.) which should not be considered for flow analysis to trigger Intelligent Tracking.
Pre-positions	256 Pre-positions, each with 20 characters per Title
Guard Tours	Custom Recorded Tours - two (2), total duration 30 minutes: Pre-position tour - one (1), consisting of up to 256 scenes consecutively, and one (1) customized with up to 256 user-defined scenes
Supported Languages	English, Czech, Dutch, French, German, Italian, Polish, Portuguese, Russian, Spanish, Japanese, Chinese
Alarm control	Rules-based logic supports basic and complex pre- defined user-specified commands In its most basic form, a "rule" could define which input(s) should activate which output(s).
Washer Pump Interface	Control functions integrated. Alarm/Washer Interface Unit (MIC-ALM-WAS-24, sold separately ) provides electrical interface to a washer pump device (user-supplied ).
Camera status monitoring	Integrated sensors monitor operational status such as internal temperature, humidity level, incoming voltage level, vibration, and shock events.
Diagnostics	

#### Network

Standard/Video	H.265, H.264 (ISO/IEC 14496), M-JPEG,
compression	JPEG
Streaming	Four (4) streams: Two (2) configurable streams in H.264 or H.265 One (1) I-frames-only stream based on first stream One (1) M-JPEG Stream

#### Resolution (H x V)

1080p HD	1920 x 1080
720p HD	1280 x 720
1.3 MP 5:4 (cropped)	1280x 1024
D1 4:3 (cropped)	704 x 480
640x 480	640 x 480
432p SD	768 x 432
288p SD	512 x 288
144p SD	256 x 144

Protocols	IPv4, IPv6, UDP, TCP, HTTP, HTTPS, RTP/
	RTCP, IGMP V2/V3, ICMP, ICMPv6, RTSP,
	FTP, ARP, DHCP, APIPA (Auto-IP, link local
	address), NTP (SNTP), SNMP (V1, V3, MIB-II),
	802.1x, DNS, DNSv6, DDNS (DynDNS.org,
	selfHOST.de, no-ip.com), SMTP, iSCSI,
	UPnP (SSDP), DiffServ (QoS), LLDP, SOAP,
	Dropbox <sup>™</sup> , CHAP, digest authentication

**Note**: Dropbox is a trademark of Dropbox, Inc.

Ethernet	10BASE-T/100BASE-TX, auto-sensing, half/ full duplex
Encryption	TLS 1.2, SSL, DES, 3DES, AES
Ethernet connector	RJ45
GOP Structure	IP, IBP, IBBP
Overall IP Delay	60 fps: 166 ms (typical) 30 fps: 233 ms (typical)
Interoperability	ONVIF Profile S ONVIF Profile G ONVIF Profile T GB/T 28181 Auto-MDIX

#### Mechanical

Drive Unit	Brushless, integral pan/tilt motor drive
Supported mounting orientation	Upright Inverted Canted
Pan Range	360° continuous rotation

Tilt Angle	Without illuminators (Upright): 290° Without illuminators (Inverted): 250° With illuminators: 186.6°
Tilt Range	<ul> <li>Without illuminator:</li> <li>Upright/Inverted: -55° to +90°</li> <li>Canted: -90° to +90°</li> <li>With illuminator:</li> <li>Canted: -90° to +64°</li> <li>Upright/Inverted: -95° to +35°</li> </ul>
Variable Pan Speed	0.2°/second - 120°/second
Variable Tilt Speed	0.2°/second - 90°/second
Intelligent Tracking Speed	>0.2°/second (minimum)
Pre-position Speed	120°/second
Pre-position Accuracy	+/-0.17°
Proportional Pan / Tilt to Zoom	Yes
Audible Noise	<65 dB
Electrical	
Input voltage	21-30 VAC, 50/60 Hz High Power over Ethernet 56VDC nominal
Power Consumption (typical)	Without illuminator: 40 W With illuminator: 70 W
Current consumption	~3.15A (24 VAC) ~1.5A (High PoE)
Redundant configuration	Connect both a High PoE Midspan and a separate 24 VAC power source. If either power source fails, the camera automatically switches to the other power source.
Surge protection	Built-in surge protection for power, data, and network interfaces (Refer to the A&E Specifications for details.)
Communicatio	ns / Software Control
Serial protocols	Bosch OSRD, Pelco P/D, Forward Vision, and Cohu ( <b>Note</b> : For Pelco, Forward Vision, and Cohu protocols, a separate license (MVS-FCOM- PRCL) is required.)
Local Storage	
Memory card slot	User-supplied full SD card (maximum 2 TB) on enhanced models only Recommended: Sony Industrial SD cards

#### **User Connections**

RS-485, Simplex, half and full duplex, user- selectable baud rate or auto-baud Used to communicate with optional Alarm/ washer interface box (MIC-ALM-WAS-24) or with Bosch OSRD, Pelco P/D, Forward Vision, and Cohu serial protocols.
Ground wire with connector lug
With illuminator: RJ45 connector to High PoE Midspan - 60 W (NPD-6001B) or 95 W (NPD-9501A or NPD-9501-E) Without illuminator: 95 W High PoE Midspan (NPD-9501A or NPD-9501-E)* or 21-30 VAC, 50/60 Hz; Female-to-female RJ45 coupler included
24 VAC (power supply)
RJ45 100BASE-TX Ethernet RS-485 half-duplex 57600 baud (dedicated for MIC-ALM-WAS-24)

 $^{\ast}$  Must purchase NPD-9501A or NPD-9501-E in order to use the High PoE solution.

#### Audio

Compression	G.711, AAC, and L16 (live and recording)
Signal-to-Noise Ratio (SNR)	Audio-in: 47 dBA (A-weighting) Audio out: 50 dBA (A-weighting)
Mode	Two-way, full duplex audio communication
User connections	Line in: 15k ohm typical, 1.0Vrms, max Line out: 0.8Vrsm at 12K ohm, typical

#### Environmental

The customer is responsible for making sure that the installation complies with the specified stresses that follow.

Note: Unit includes internal heater and fan.

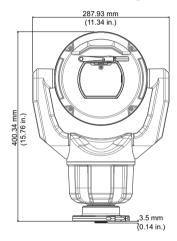
Ingress Protection Rating/Standard	IEC 60529 IP66 / IP68 / Type 6P (dust and immersion) when installed on a MIC-DCA, or on a MIC wall mount with a MIC-SCA. IP67 (moisture and dust) with the IP67 Connector Kit (MIC-9K-IP67-5PK) on the connectors in the camera base. This kit is also required when using non-Bosch mounts.
External Mechanical Impact (IK Code / Impact rating)	IEC 62262 IK10 (excluding glass window)
Operating temperat	-40 °C to +65 °C (-40 °F to +149 °F)

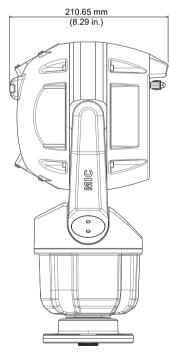
NEMA TS 2-2003	-34 °C to +74 °C (-30 °F to +165 °F) for 15
(R2008), para 2.1.5.1 using fig. 2.1 test profile	hours
Cold Start-up Temperature	-40 °C (-40 °F) (Requires 60-minute warm-up prior to PTZ operations.)
Storage temperature	-45 °C to +70 °C (-49 °F to +158 °F)
Humidity	0-100%
Wind Load	161 km/h (100 mph) (sustained; camera will hold its position) (Camera can endure gusts up to 241 km/h (150 mph) but may not hold its position.) Camera with illuminator Coefficient of Drag: TBD drag Effective Projected Area (EPA): TBD (EPA m) m <sup>2</sup> (TBD (EPA ft) ft <sup>2</sup> )
Vibration	IEC 60068-2-6, Test Fc: Vibration (sinusoidal), 10m/s <sup>2</sup> (1.0G) NEMA TS2 Section 2.2.8 Vibration: 5-30 Hz, (0.5G) Sinusoidal vibration test IAW MIL-STD-167-1A
Shock	IEC 60068-2-27, Test Ea: Shock, half sine impulse, 11 ms, 40G (20G on canted unit), non-repetitive shocks (three shocks in each axis and in each direction) NEMA TS 2 Section 2.2.9 Shock (Impact) Test Half sine wave 11 ms, 10G
MIL-STD-810 Military Standard Test Methods	MIL-STD-810-G, 501.5 High Temperature MIL-STD-810-G, 502.5 Low Temperature MIL-STD-810-G, 503.5 Temperature Shock MIL-STD-810-G, 505.5 Solar Radiation MIL-STD-810-G, 506.5 Rain MIL-STD-810-G, 509.5 Salt Fog MIL-STD-810-G, 510.5 Sand and Dust
Salt Mist Spray (Corrosion Test)	ISO 12944-6: C5-M (High); Aluminum Housing Components
Construction	
Dimensions (W x H x D)	287.93 mm x 400.34 mm x 210.65 mm (11.34 in. x 15.76 in. x 8.29 in.)
Weight	8.7 Kg (19.2 lb)
Window	Flat glass with defroster
Construction Material	Anodized cast aluminum
Window Wiper	Integrated, long-life silicone wiper

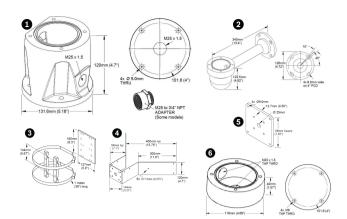
#### 9 | MIC IP starlight 7100i

Sunshield (to prevent sun load in hot climates)	Optional; sold separately
Canting	On-site canting functionality
Color	Black (RAL 9005)
Color	White (RAL 9003)
Color	Grey (RAL 7001)
Standard Finish	Corrosion-resistant, powder coat paint, sand finish

#### **Dimensional Drawings**







#### MIC 7000i series Optional Mounts

- 1 Deep conduit adapter
- 4 Corner mount bracket
- 2 Wall mount bracket3 Pole mount bracket
- 5 Wall mount spreader plate
- 6 Shallow conduit adapter

For more options, refer to the MIC IP cameras Accessory Quick Selection Guide (https:// media.boschsecurity.com/fs/media/pb/media/ support 1/tools/

mic\_ip\_cameras\_accessory\_quick\_selection\_guide.pdf).

#### **Ordering information**

#### MIC-7522-Z30BR PTZ 2MP HDR 30x IP68 enhanced black

Ruggedized PTZ camera; 1080p, 30x, starlight imaging, defroster, SD card slot. Black (RAL 9005). Sand finish. Order number **MIC-7522-Z30BR** 

### MIC-7522-Z30WR PTZ 2MP HDR 30x IP68 enhanced white

Ruggedized PTZ camera; 1080p, 30x, starlight imaging, defroster, SD card slot. White (RAL 9010). Sand finish. Order number **MIC-7522-Z30WR** 

## MIC-7522-Z30GR PTZ 2MP HDR 30x IP68 enhanced gray

Ruggedized PTZ camera; 1080p, 30x, starlight imaging, defroster, SD card slot. Grey (RAL 7001) color. Sand finish. Order number **MIC-7522-Z30GR** 

#### MIC-7522-Z30B PTZ 2MP HDR 30x IP68 black

Ruggedized, outdoor PTZ camera; 1080p HD, 30x, starlight imaging, H.265, IVA Black (RAL 9005). Sand finish. Order number **MIC-7522-Z30B** 

#### MIC-7522-Z30W PTZ 2MP HDR 30x IP68 white

Ruggedized, outdoor PTZ camera; 1080p HD, 30x, starlight imaging, H.265, IVA White (RAL 9010). Sand finish. Order number **MIC-7522-Z30W** 

#### MIC-7522-Z30G PTZ 2MP HDR 30x IP68 gray

Ruggedized, outdoor PTZ camera; 1080p HD, 30x, starlight imaging, H.265, IVA Grey (RAL 7001) color. Sand finish. Order number **MIC-7522-Z30G** 

#### Accessories

#### MIC-ILB-400 Illuminator, white-IR light 450m, black

Illuminator accessory for certain MIC IP cameras, IR (850 nm/940 nm) + White light LEDs Black (RAL 9005). Sand finish. Order number **MIC-ILB-400** 

#### MIC-ILW-400 Illuminator, white-IR light 450m, white Illuminator accessory for certain MIC IP cameras, IR (850 nm/940 nm) + White light LEDs

White (RAL 9010). Sand finish. Order number **MIC-ILW-400** 

#### MIC-ILG-400 Illuminator, white-IR light 450m, gray

Illuminator accessory for certain MIC IP cameras, IR (850 nm/940 nm) + White light LEDs Grey (RAL 7001) color. Sand finish. Order number **MIC-ILG-400** 

#### NPD-6001B High PoE midspan

60~W indoor midspan for cameras without illuminators Order number  $\ensuremath{\textbf{NPD-6001B}}$ 

#### NPD-9501A Midspan, high PoE, single port, AC in

95 W indoor midspan for AUTODOME 7000 and MIC IP cameras with or without illuminators Order number **NPD-9501A** 

#### NPD-9501-E Midspan 95W 1 port outdoor

95 W outdoor midspan for AUTODOME 7000 and MIC IP cameras with or without illuminators Order number **NPD-9501-E** 

#### VG4-A-PSU1 PSU, 120VAC, for AUTODOME, MIC7000 Power supply for AUTODOME 7000, MIC IP cameras without illuminators. 120VAC in, 24VAC out

Order number VG4-A-PSU1

### VG4-A-PSU2 Power supply, 230VAC, AUTODOME, MIC7000

Power supply for AUTODOME 7000, MIC IP cameras without illuminators. 230VAC in, 24VAC out Order number **VG4-A-PSU2** 

### MIC-ALM-WAS-24 Interface box, alarm, washer pump, 24VAC

Grey polycarbonate interface box for alarms and washer pump connections for MIC IP cameras Order number **MIC-ALM-WAS-24** 

#### MIC-DCA-HB Deep conduit mount, M25 holes, black

DCA mount for MIC7000 family and MIC IP fusion 9000i cameras. Aluminum. Two M25 holes for conduit/ cable glands. Black (RAL 9005) color. Order number **MIC-DCA-HB** 

#### MIC-DCA-HBA Deep conduit mount, M25 holes, black

DCA mount for MIC7000 and MIC IP fusion 9000i cameras. Aluminum. Two M25 holes for conduit/cable glands. Includes an conduit adapter (male M25 to female 3/4" NPT). Available in specific regions only. Black (RAL 9005) color.

#### Order number MIC-DCA-HBA

### MIC-DCA-HW Deep conduit mount, two M25 holes, white

DCA mount for MIC7000 family and MIC IP fusion 9000i cameras. Aluminum. Two M25 holes for conduit/ cable glands. White (RAL 9010) color.

Order number MIC-DCA-HW

#### MIC-DCA-HWA Deep conduit mount, M25 holes,white

DCA mount for MIC7000 and MIC IP fusion 9000i cameras. Aluminum. Two M25 holes for conduit/cable glands. Includes an conduit adapter (male M25 to female 3/4" NPT). Available in specific regions only. White (RAL 9010) color. Order number **MIC-DCA-HWA** 

### MIC-DCA-HG Deep conduit mountt, two M25 holes, grey

DCA mount for MIC7000 family and MIC IP fusion 9000i cameras. Aluminum. Two M25 holes for conduit/ cable glands. Grev (RAL 7001) color.

Order number MIC-DCA-HG

#### MIC-DCA-HGA Deep conduit mount, M25 holes,grey

DCA mount for MIC7000 and MIC IP fusion 9000i cameras. Aluminum. Two M25 holes for conduit/cable glands. Includes an conduit adapter (male M25 to female 3/4" NPT). Available in specific regions only. Grey (RAL 7001) color. Order number **MIC-DCA-HGA** 

#### MIC-WMB-BD Wall mount bracket , black

Wall mount bracket, black sand finish (RAL9005) Order number **MIC-WMB-BD** 

### MIC-WMB-WD Wall mount bracket, white

Wall mount bracket, white sand finish (RAL9010) Order number **MIC-WMB-WD** 

### MIC-WMB-MG Wall mount for rugged PTZ camera, grey

Wall Mount Bracket. Grey (RAL 7001) color. Sand finish. Order number **MIC-WMB-MG** 

#### MIC-SCA-BD Shallow conduit adapter, black sand

Shallow conduit adapter for a MIC-WMB, a MIC-PMB, or a MIC-SPR, black sand finish (RAL9005) Order number **MIC-SCA-BD** 

#### MIC-SCA-WD Shallow conduit adapter, white sand

Shallow conduit adapter for a MIC-WMB, a MIC-PMB, or a MIC-SPR mount, white sand finish (RAL9010) Order number **MIC-SCA-WD** 

#### MIC-SCA-MG Conduit adapter, shallow, grey sand

Shallow conduit adapter for a MIC-WMB, a MIC-PMB, or a MIC-SPR. Grey (RAL 7001) color. Sand finish.

Order number MIC-SCA-MG

#### **MIC-PMB** Pole mount bracket

Pole mount bracket (includes 2 x 455 mm stainless steel banding straps for pole diameters 75 to 145 mm) Order number **MIC-PMB** 

#### MIC-CMB-BD Corner mount bracket, black

Corner mount bracket, black sand finish (RAL9005) Order number **MIC-CMB-BD** 

MIC-CMB-WD Corner mount bracket, white Corner mount bracket, white sand finish (RAL9010) Order number MIC-CMB-WD MIC-CMB-MG Corner mount bracket, grey sand Corner mount bracket. Grey (RAL 7001) color. Sand finish. Order number MIC-CMB-MG

#### MIC-SPR-BD Wall mount spreader plate, black sand

Aluminum spreader plate suitable for brickwork surface mounting, black sand finish (RAL9005) Order number **MIC-SPR-BD** 

MIC-SPR-WD Wall mount spreader plate, white sand Aluminum spreader plate suitable for brickwork surface mounting, white sand finish (RAL9010) Order number MIC-SPR-WD

#### MIC-SPR-MG Wall mount spreader plate, grey sand Aluminum spreader plate suitable for brickwork

surface mounting. Grey (RAL 7001) color. Sand finish.

Order number MIC-SPR-MG

### MIC-M25XNPT34 Adapter, M25 to 3/4"NPT, stainless steel

Stainless Steel M25 to <sup>3</sup>/<sub>4</sub>" NPT thread adapter Order number **MIC-M25XNPT34** 

#### MIC-WKT-IR Washer kit, MIC IR

Washer kit for MIC IP starlight 7000i and MIC IP fusion 9000i camera models Washer kit for analog infrared MIC camera models Order number **MIC-WKT-IR** 

#### MIC-9K-IP67-5PK Connector kit thermal PTZ IP67 5pieces

5-pack weather protection kit for MIC IP fusion 9000i thermal cameras. Provides an IP67-rated barrier against dust or moisture. White color. Order number **MIC-9K-IP67-5PK** 

MIC-7100I-SNSHLD-W Sunshield for MIC 7100i white Sunshield for MIC IP ultra 7100i camera models Order number MIC-7100I-SNSHLD-W

#### **Software Options**

**MVS-FCOM-PRCL License key for serial protocol** Serial Protocol Software License (e-license) for IP Cameras

Order number MVS-FCOM-PRCL

#### **MVC-CT-PTZ License for PTZs**

Camera Trainer license for Intelligent Video Analytics 7.10 on PTZ cameras. Free-of-charge software module. Order number **MVC-CT-PTZ** 

#### Represented by:

Europe, Middle East, Africa: Europe, Middle East, Africa: Bosch Security Systems B.V. P.O. Box 80002 5600 JB Eindhoven, The Netherlands Phone: + 31 40 2577 284 emea.securitysystems@bosch.com emea.boschsecurity.com

© Bosch Security Systems 2019 | Data subject to change without notice 68540570251 | en, V1, 02. Jul 2019

**Germany:** Bosch Sicherheitssysteme GmbH Robert-Bosch-Ring 5 85630 Grasbrunn Germany www.boschsecurity.com

North America: North America: Bosch Security Systems, Inc. 130 Perinton Parkway Fairport, New York, 14450, USA Phone: +1 800 289 0096 Fax: +1 585 223 9180 onlinehelp@us.bosch.com www.boschsecurity.us

Asia-Pacific: Robert Bosch (SEA) Pte Ltd, Security Systems 11 Bishan Street 21 Singapore 573943 Phone: +65 6571 2808 Fax: +65 6571 2699 apr.securitysystems@bosch.com www.boschsecurity.asia