




National Public Seating



EASY-FOLD UNITS IN USE











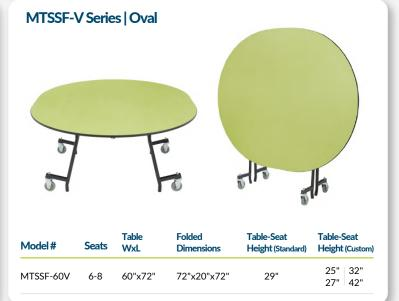
EASY-FOLD SHAPES & DIMENSIONS

MTSSF-R Series | Round





Model #	Seats	Table WxL	Folded Dimensions	Table-Seat Height (Standard)	Table-Seat Height (Custom)
MTSSF-48R	4-6	48"x48"	48"x20"x62"	29"	25" 32"
MTSSF-60R	6-8	60"x60"	60"x20"x72"	29"	27" 42"



MTSSF-H Series | Hexagon





Model #	Seats	Table WxL	Folded Dimensions	Table-Seat Height (Standard)	Table-Seat Height (Custom)
MTSSF-48H	4-6	48"x48"	48"x20"x65"	29"	25" 32"
MTSSF-60H	6-8	60"x60"	60"x20"x72"	29"	27" 42"



MTSSF-Q Series | Square



	j.
214	the

Model #	Seats	Table WxL	Folded Dimensions	Table-Seat Height (Standard)	Table-Seat Height (Custom)
MTSSF-48Q	4-6	48"x48"	48"x20"x62"	29"	25" 32"
MTSSF-60Q	6-8	60"x60"	60"x20"x72"	29"	27" 42"





National Public Seating

800.261.4112 | www.nationalpublicseating.com



EASY-FOLD UNITS SPECIFICATIONS

Features





EASY-FOLD UNITS ADVANTAGES & BENEFITS

Sophistication made Simple with Safety in mind.

NPS Mobile Tables are sophisticated in design yet simple to operate. Offering enhanced safety features giving you complete peace of mind.



Frame Design Intelligent steel understructure design supports table tops and seating providing ease of operation and maintenance.

Table Top Apron Support

• Each top is supported by 2" deep, 14-gauge steel aprons capped at the ends with riveted plastic protectors.



National

Public

- Aprons and brackets are fastened to wood with custom designed tamper-resistant screws with superior holding power while still easily serviceable if the need arises.
- Tops are supported between the leg top tubes and wood with spacers.

Leg Assembly



- Structural leg components are comprised of 11/4" diameter, 14-gauge steel tubing.
- Legs and stool columns are constructed of 1¹/₄" diameter, 14-gauge steel tubing and braced horizontally to the stool support column on the opposite side of the table to resist bending.

Lock Rod



- Heavy duty 7/16" diameter lock rod is chrome plated to resist wear.
- Tamper resistant lock nuts on all down lock assemblies with a self-adjusting hinge lock ensure that the down lock engages every time.

Table Top & Seats

Core



- Available in MDF, Particleboard, or Plywood.
- Tops and benches are surfaced with high pressure laminate bonded to a 3/4" thick AC grade core, sealed underneath with a poly backer for T-molded tabletops and a phenolic backer sheet for tabletops with Protect Edge. This is especially helpful when cleaning the underside of the table.

Edge (for table tops and benches)

- Available with Protect Edge or Vinyl T-Molding.
 - Protect Edge is sealed with a polyure than e epoxy resin, chemically bound to the edge of the laminate, core and phenolic backing sheet.
 - Vinyl T-molding is secured by staples to the top's underside approximately every 10".









Hardware

Table Top Screws



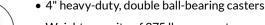
• Serrated head and thick threading provides superior holding power to frame with the ability to be serviced easily in the field.

• Tamper resistant

Flower Glides and Tube Closures

• Made from glass-infused nylon and spring steel, will not break or fall out.

Casters



- Weight capacity of 275 lbs. per caster
- Hard rubber, non-marring wheels

Operation

Locking - Opening

• A gravity lock automatically locks the table in the open position. The lock is disengaged manually, capable of being operated from both sides of the table.

Locking - Folding



- The storage lock latch automatically locks the table in the folded storage position. The lock is disengaged manually, capable of being operated from both sides of the table and within easy reach.
- EasyLift handle underneath the table assists with opening and folding.

Gas Spring



- When opening the table the gas spring with damper helps prevent the tabletop from slamming.
- The gas spring helps make folding the table easy.

Safety

Lift-Off Casters



- Mobile tables incorporate the beneficial caster lift-off design in which casters lift off the floor in the open position.
- Lift-off casters do not protrude past the seats so they are not a tripping hazard.

Midway Position Lock



- Secures the unit in a partially folded position for ease of movement during floor cleaning and to prevent finger or hand pinching.
- Allows for easy movement without the need to fold the table.

Storage Lock Latch



• UL CERTIFIED: Tested for 7,000 open/close cycles exceeding the UL testing standard of 6,000 cycles.

DESIGN OPTIONS - EDGES & CUSTOM LOGO



National Public Seating

National Public Seating

800.261.4112 | www.nationalpublicseating.com

Est send in an Alfie

National Public Seating 🔞

DESIGN OPTIONS - LAMINATES



National Public Seating

 \mathbf{z}

800.261.4112 | www.nationalpublicseating.com

National Public Seating

DESIGN OPTIONS - LAMINATES



May be subject to minimum quantity and upcharge

Milsonart[®]





