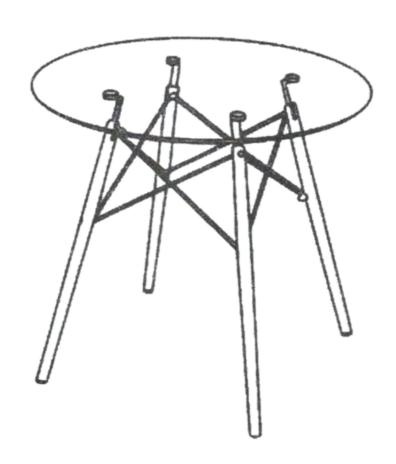
# aykah



## **Eiffel Glass Dining Table**









NO power tools required.



Time: 25 minutes



Use a damp cloth to clean.



Level of difficulty: 2/4

#### ASSEMBLY INSTRUCTIONS

Thank you for making a purchase with Aykah. The goal of this assembly sheet is to help you assemble the product in a way that will contribute to its longevity and durability. Kindly follow all the instructions carefully to ensure a safe and accurate assembling process.

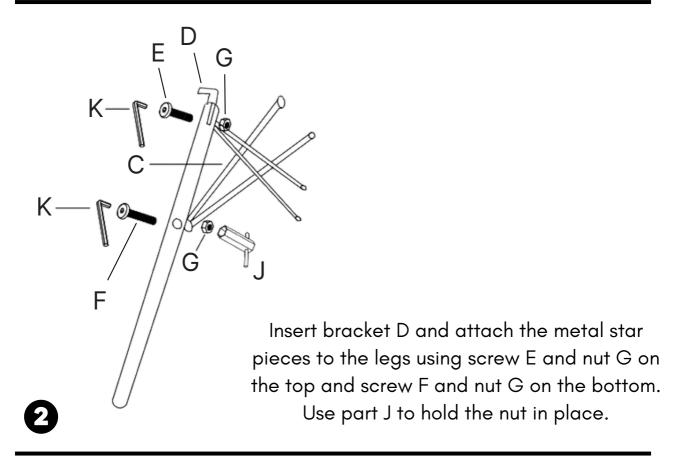
#### A few important things to note:

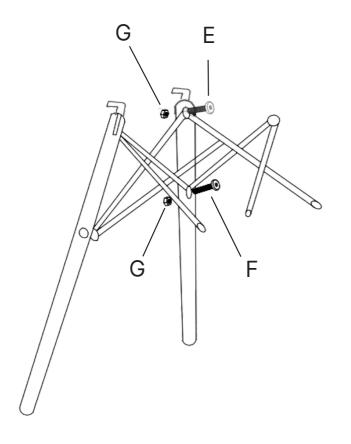
- Please do not use a power tool to assemble this product. Using one may hinder and/or damage the item and will invalidate any claims for warranty.
- Depending on the amount of use this product receives, it may be recommended to tighten up the fixings from time to time. This is completely normal!

ID	Description		Qty
A	Тор		1
В	Legs =		4
С	Metal Star	$\times$	4
D	Brackets		4
E	M6 X35 MM Bolt	0	4
F	M6 X40 MM Bolt	0	4
G	Nut		8
H	M6 X8 MM Bolt	9	4

ID	Description		Qty
	Washer		4
1	Nut Tight		1
К	Allen Key		1
D	Сар	9	8

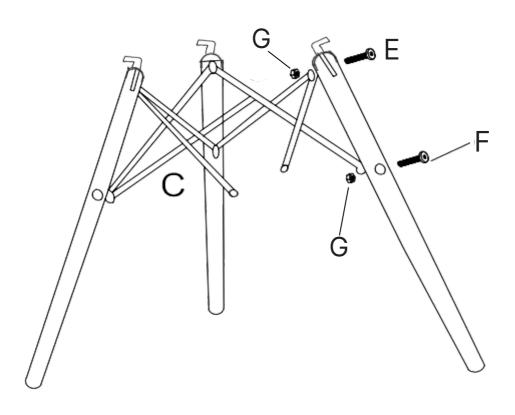
0



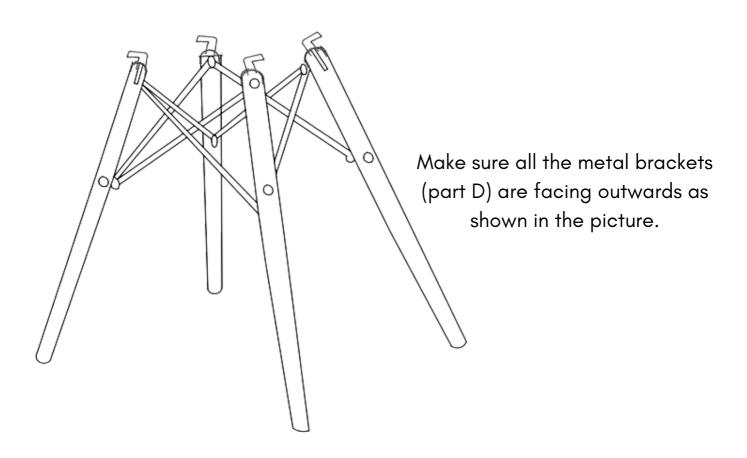


Repeat for all legs.

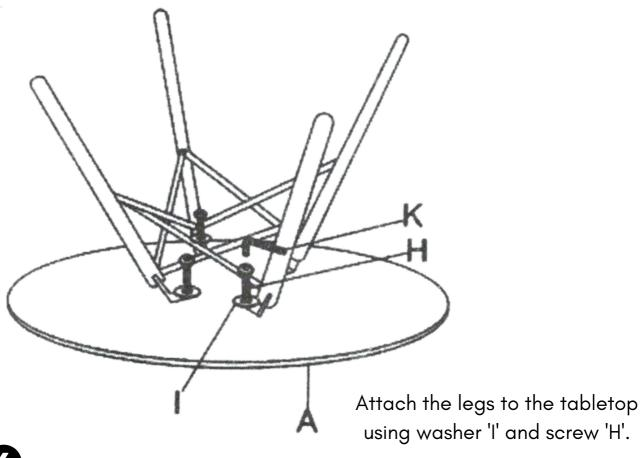
**3** 



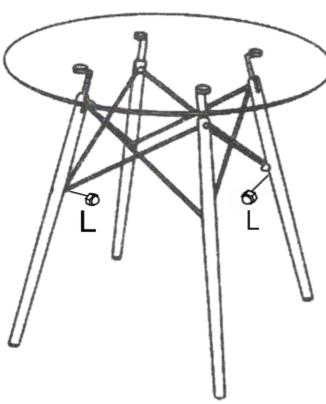
4



### **5**







Tighten all the screws at the end using the Allen key (part K) to adjust the legs. Attach the screw caps (Part L) to all the screws.