
### **UNBOXING GUIDE**

Follow the steps on the guide (included) to open all the boxes and to setup for play.







- When removing the hands to dress doll, pinch the wrists' joints and gently pull. DO NOT PULL FROM THE FINGERS.
- · Your doll is articulated, but the knee joint will need to be loosened. To loosen the knee joint, use slight force to pull the leg forward until the knee clicks. Then, push the leg back and it will click again.





AGES 3+ ADULT SUPERVISION REQUIRED

Not for children under 3 years.

Illustrations are for reference only. Styles may vary from actual contents. Please remove all packaging including tags, ties & tacking stitches before giving this product to a child.

#### SCAN TO VIEW UNBOXING VIDEO:



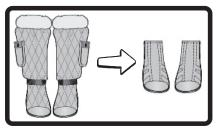
#### **FASHION STYLES**



Stylez's skirt is reversible allowing for different fashion looks.



Sashay's sleeves can be removed and used as leg warmers. Her halter dress is also reversible.



Stylez's boot covers can be removed to create a different shoe style. Each cover is marked with L, for left, or **R**, for right, to place on the correct boot.

#### IMPORTANT INFORMATION

- Do not store the dolls or pets in direct sunlight for extended periods of time.
- Keep water away from your OMG dolls as it can damage flocking on the doll.
- Doll stand(B) is meant for OMG dolls only.
- Do not apply stickers to other surfaces, as it may not be completed removed.

Please keep this manual as it contains important information.



0522-1-E/INT **Printed In China**  www.LOLsurprise.com

©2022 MGA Entertainment, Inc.

L.O.L. SURPRISE! O.M.G. OUTRAGEOUS MILLENNIAL GIRLS FASHION SHOW MEGA RUNWAY™ is a trademark of MGA in the U.S. and other countries. All logos, names, characters, likenesses, images, slogans, and packaging appearance are the property of MGA.

MGA Entertainment (Netherlands) B.V.

Baronie 68-70, 2404 XG Alphen a/d Rijn, The Netherlands

The preferred method of contact for

Customer Service is through our e-mail

contact form at www.mgae.com

MGA Entertainment UK Ltd.

MGA Entertainment, Inc.

U.S.A. (800) 222-4685

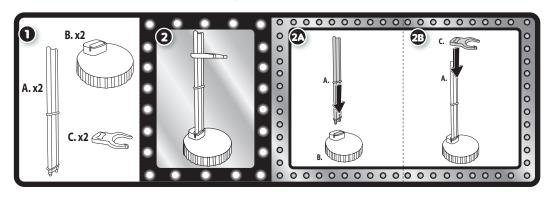
50 Presley Way, Crownhill, Milton Keynes, MK8 0ES, Bucks, UK + 0800 521 558

9220 Winnetka Ave., Chatsworth, CA 91311

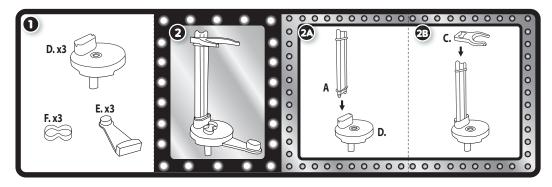
Imported by MGA Entertainment Australia Pty Ltd Suite 2.02, 32 Delhi Road

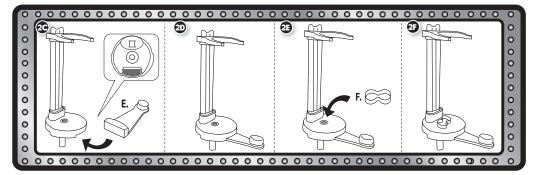
Macquarie Park NSW 2113 1300 059 676

#### **DOLL STAND**

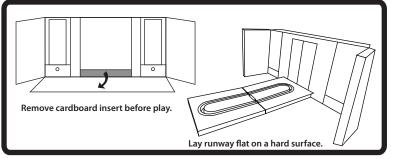


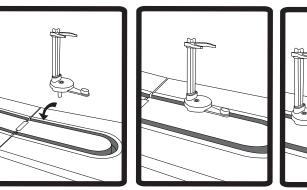
## **RUNWAY STAND**

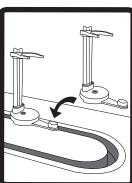


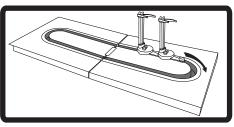


#### **RUNWAY ASSEMBLY AND PLAY**







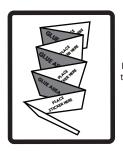


Once the stands are connected, pull first stand to replicate a runway walk with your dolls.

Note: As you connect each stand, avoid putting OMG doll last.

# **MAGAZINE ASSEMBLY**

Each doll comes with a collectible sticker. Collect the stickers and display them in the mini-magazine.



Fold in an accordian style and glue the areas where it says "GLUE AREA."

Note: Glue is not included.

Place the stickers on the sides that say "PLACE STICKER HERE."