



Fold here



0% Financing Available

2020 | [casafurnitureusa.com](https://casafurnitureusa.com)  
All rights reserved | 407.567.0020



Scan me with  
your camera



# R O M E

TV UNIT

# DESCRIPTION

Clean up the look of your living space with a TV stand that fits right into your contemporary decor using the Rome TV Unit. This TV unit is sprawling in its length, offering plenty of room for placing the TV, game consoles, decor and more upon it. Its asymmetrical wooden design delivers plenty of modern flair.


- Spacious asymmetrical TV unit
- Fashioned out of durable, solid wood
- Neutral finish fits easily into any existing decor style

# MATERIAL

Veneer Wood, Glass

# DIMENSIONS

Total Weight: Coming Soon


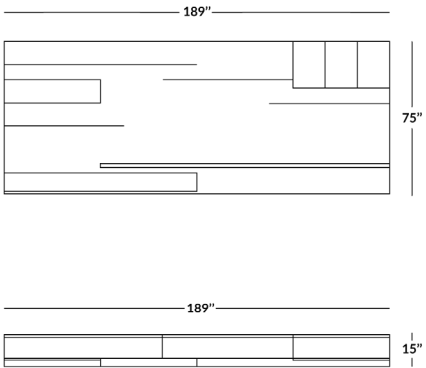
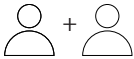


## BOX DIMENSIONS

COMING SOON

## ASSEMBLY

04 HOURS



# PRODUCT CARE

## Glass

Use either a lint-free towel or a simple paper towel and dampen with high-quality glass cleaner. Wipe dry with a fresh paper towel after cleaning to reveal a streak-free shine.

### Important things to remember:

- Never use glass cleaner on anything other than glass.
- For heavily soiled glass, clean glass with a wet cloth before using glass cleaner.


## Veneer

Use a soft and slightly dampened cloth to clean veneer furniture. Follow with a clean, dry cloth immediately for best results. To repair scratches to veneer, apply a colorless wax. Test wax on a small inconspicuous area first before applying to the rest of the wood.

### Important things to remember:

- Do not use chemical bleaches.
- Do not use glass cleaner.
- Keep veneer away from pets as their bodily fluids may cause damage, or they may scratch finish.
- Avoid contact with acidic liquids (e.g. sodas, vinegar, acidic cleaners) to prevent damage.

## AVAILABLE IN:



Walnut | Veneer