

PRODUCT CATALOG 2023

www.cohetesurfboards.com



From its creation in 2004 COHETE Surfboards has constantly been pushing the boundaries of surfing both in technology and in shaping innovation


Since building his first surfboard in 2004, in his garage, JT has been on a constant mission to reinvent European surfing. COHETE's mission has never been so clear: to develop surfboards for surfers by surfers. Through out the years surfing technology has progressed by way of materials, shapes and riders but COHETE feel good surfing spirit has remained the same.

This year COHETE has redefined craftsmanship and technology introducing a world first in surfing technology the invention of the carbon fiber stringer. This technology is awaiting its patent and is under constant testing by WSL proathlete Alex Maniatis and team rider Italo Soracco who along with shaper JT are constantly pushing the equipment to find the technologies limits. The Carbon Stringer is extremely lightweight, extremely strong, has amazing flex and surfs like a interplanetary rocket.

Here at COHETE we hope that all the energy we spend shaping and inventing cutting edge surfing technology will be enjoyed by you and your friends and that our surfing equipment will provide you with amazing surfing experiences, amazing rides, great adventures and endless surfing with your friends.

EPS EPOXY CARBON STRINGER







This surfboard construction is our latest and most advanced eps epoxy carbon fiber technology. There is a tremendous amount of research and ongoing development realized in this technology and we are pursuing the patent as no other surf brand has yet to come up this type of surfboard construction. The core is a 23kg/m³ EPS high density foam which makes for a very responsive and lively feeling but does not feel like the board over floats as with other epoxy technologies. The cutting edge construction used for the stringer of the surfboard is a uni-directional 3k carbon tape. In the glassing process on the bottom and deck side of the finished blank we place a hybrid carbon cloth for excess endurance and increased momentum flex characteristics. We use one sheet of 4oz fiberglass cloth on the bottom side to keep the board light weight and responsive. On the top side we use two sheets of fiber glass so as to ensure extra strength and durability were its needed the most.

The fiber glass is coated in fast curing epoxy resins with UV additives, as in all our epoxy boards, to ensure greater durability and protection against the sun.







surfboards SHORTBOARDS







CHARACTERISTICS

wave size		
knee	head	double +
wave power		
mushy	steep	barrel
performance		
cruiser	carver	vert
skill level		
novice	intermediate	pro

RED EYE

MODEL DESCRIPTION

The most versatile shortboard design in our range. Increased width up in front and enough volume in the body. One of our primary designs we do for waves up to 6ft+. The Red Eye is specifically for those who desire a one board quiver. From mushy fun waves to head high clean faces, Red Eye will cover your needs. We have released this model after many years of experimentation surfing in a variety of conditions around the world. This board is to be ridden 2-4 inches shorter than your normal shortboard size. Heavier riders should stay closer to their normal surfboard length.

CONCAVE

Red Eye sits on a deep single to double concave with a V off the tail. Great lift in mushier waves and super fast and manoeuvrable while turning.

FIN SET-UP

Thruster set up for better response when turning. Use larger fins when the waves get serious. This board comes either with FCS 2 or Futures.

length	width	thick	volume
5′5″	18.50"	2.25"	23.80 l t
5′6″	18.65"	2.25"	23.90 l t
5′7″	18.88"	2.30"	25 l t
5′8″	19.00"	2.38"	26.40 l t
5′9″	19.25"	2.40"	27.20 l t
5′10″	19.50"	2.45"	28.70 l t
5′11″	19.75"	2.50"	30 l t
6′0″	20.00"	2.55"	30.90 l t
6′1″	20.50"	2.60"	33.20 l t
6′2″	20.75"	2.70"	35.30lt
	5′5″ 5′6″ 5′7″ 5′8″ 5′9″ 5′10″ 5′11″ 6′0″	5′5″ 18.50″ 5′6″ 18.65″ 5′6″ 18.65″ 5′7″ 18.88″ 5′8″ 19.00″ 5′9″ 19.25″ 5′10″ 19.50″ 5′11″ 19.75″ 6′0″ 20.00″ 6′1″ 20.50″	5'5" 18.50" 2.25" 5'6" 18.65" 2.25" 5'7" 18.88" 2.30" 5'8" 19.00" 2.38" 5'9" 19.25" 2.40" 5'10" 19.50" 2.45" 5'11" 19.75" 2.50" 6'0" 20.00" 2.55" 6'1" 20.50" 2.60"







CHARACTERISTICS

wave size		
knee	head	double +
wave power		
mushy	steep	barrel
performance		
cruiser	carver	vert
skill level		
novice	intermediate	pro



MODEL DESCRIPTION

The Beach Bound 54 is our newest model that team rider Alex Maniatis put to the test. Alex fell in love with his 5'9 Beach Bound 54 and claims is a great board to ride in contests or free surfing when waves are 3-5ft. The Beach Bound 54 has a fuller nose, added foam under the chest and a slight wider outline comparing with our other performance shortboards. Amazing wave catching machine that still performs in vertical surfing, combing a single concave to vee out through the tail. This results to a very responsive turning ability when the board is flying through the sections with tons of speed. We recommend riding it slightly less than your average volume or 1-2 inches shorter than your standard surfboard.

CONCAVE

Single concave to slight vee out through the tail that turns on a dime. Surfs great with tons of speed and vertically on the face of the wave.

FIN SET-UP

Thruster fin set-up. Use Large fins for 5ft+ waves. This board comes either with FCS 2 or Futures.

code	length	width	thick	volume
BB506	5'6"	18.50"	2.32"	24.10lt
BB507	5'7"	18.75"	2.40"	25.50lt
BB508	5'8"	19.00"	2.40"	26.70lt
BB509	5'9"	19.25"	2.50"	27.65lt
BB510	5'10"	19.50"	2.50"	28.90lt
BB511	5'11"	19.50"	2.55"	29.80lt
BB600	6'0"	19.75"	2.60"	31.15lt
BB601	6'1"	20.00"	2.65"	32.50lt
BB602	6'2"	20.25"	2.65"	33.35lt





MODEL DESCRIPTION

The AMS is Alex Maniatis' Signature model. "Alex is literally a surf freak. He surfs radically whatever board you give him" says J.T (Shaper). "We have been innovating some new designs for quite a while now. Alex wanted a performance board design that could cater for almost any condition". The idea behind the AMS is to have a touch more volume to glide you through dead sections when the waves are mushy and weak, but also be versatile enough in its design to perform when the waves become steeper and more powerful. "This board is not very narrow neither very wide, so I can still land those airs and at the same time surf tightly in the pocket of the wave" says Alex. "For me, I travel the world competing and its impossible to predict what the conditions will be like, so this board really suits my needs". Proven for its versatility, this board comes in a straight parallel outline and a round pulled in tail to hold on those deep drawn out bottom turns.

CONCAVE

Single concave to slight double between the front fins to v off the tail for more buoyancy on smaller waves. Due to the straighter outline, especially at the tail area, this board will hold you tightly on the face of the wave.



TECHNOLOGY



CHARACTERISTICS

wave size		
knee	head	double +
wave power		
mushy	steep	barrel
performance		
cruiser	carver	vert
skill level		
novice	intermediate	pro

FIN SET-UP

Thruster fin set-up. Use Large fins for 5ft+ waves. This board comes either with FCS 2 or Futures.

code	length	width	thick	volume
AM502	5′2″	17.65"	2.20"	20.80 l t
AM503	5′3″	17.88"	2.20"	21.85 l t
AM504	5′4″	18.15"	2.22"	22.15 l t
AM505	5′5″	18.25"	2.25"	23 l t
AM506	5′6″	18.35"	2.30"	24 l t
AM507	5′7″	18.50"	2.32"	25 l t
AM508	5′8″	18.65"	2.38"	26 l t
AM509	5′9″	18.75"	2.48"	27.60 l t
AM510	5′10″	18.88"	2.50"	28.35 l t
AM511	5′11″	19.00"	2.55"	29.50 l t
AM600	6′0″	19.25"	2.60"	30.88 l t
AM601	6′1″	19.50"	2.65"	32.30 l t
AM602	6'2"	19.75"	2.65"	33.20lt
AM603	6′3″	20.00"	2.75"	35.25 l t
AM604	6'4"	20.00"	2.75"	36.20 l t











CHARACTERISTICS

wave size		
knee	head	double +
wave power		
mushy	steep	barrel
performance		
cruiser	carver	vert
skill level		
novice	intermediate	pro

JAWBREAKER

MODEL DESCRIPTION

The Jawbreaker is a model inspired by our Peruvian Team rider "Italo Soracco" to cover his touring needs. It is a great wave catcher due to its low entry rocker while at the same time it will hold you tight in the pocket due to its sharp & slim outline. Single concave through the bottom with a little V off the tail is what makes Jawbreaker the perfect performance shortboard.

CONCAVE

Single concave through the whole bottom for better hold and V off the tail to loosen up your turns.

FIN SET-UP

Thruster fin set-up. Use Large fins for 5ft+ waves. This board comes either with FCS 2 or Futures.

ode	length	width	thick	volume
508	5′8″	18.25"	2.20"	24.20 l t
1509	5′9″	18.50"	2.25"	25.40 l t
J510	5′10″	18.75"	2.25"	25.50 l t
J511	5′11″	18.88"	2.32"	27.45 l t
1600	6′0″	19.00"	2.40"	29 l t
J601	6′1″	19.00"	2.45"	30.40 l t
1602	6′2″	19.50"	2.50"	31.85 l t



GROVELERS







CHARACTERISTICS

wave size		
knee	head	double +
NICC	ricao	00000
wave power		
mushy	steep	barrel
performance		
cruiser	carver	vert
skill level		
novice	intermediate	pro







CHARACTERISTICS

wave size	_	
knee	head	double +
wave power		
mushy	steep	barrel
performance		
cruiser	carver	vert
skill level		
novice	intermediate	pro

7 BUCKS

MODEL DESCRIPTION

The 7 Bucks is the ideal summer board. This board has great volume distribution from tail to nose. It is an amazing small wave groveler surf for knee to shoulder high waves. A must have surfboard for your quiver. It surfs like its skating smoothly on a mini-ramp. With a little pump it will amaze you how fast you can glide through the powerless & mushy sections. Depending on your level, ride this board at least 6" to 8" inches shorter than your normal shortboard size.

CONCAVE

VVee to Double concave through the bottom to keep the board floating and generating speed even in the mushlest summer waves.

FIN SET-UP

5-fin set-up for use either as a thruster or a quad.

code	length	width	thick	volume
B502	5′2″	20.00"	2.32"	27.50lt
B503	5′3″	20.25"	2.40"	28.80lt
B504	5'4"	20.50"	2.45"	30.50lt
B505	5′5″	20.75"	2.50"	31.80lt
B506	5′6″	21.00"	2.55"	33.25 lt
B507	5′7″	21.25"	2.60"	34.65lt
B508	5′8″	21.50"	2.65"	36.30lt
B509	5′9″	21.75"	2.70"	38.20lt
B510	5′10″	22.00"	2.75"	40lt
B511	5′11″	22.25"	2.80"	41.8lt
B600	6′0″	22.50"	2.85"	43.60lt

FAT CHILLS

MODEL DESCRIPTION

Refined over the 7Bucks model, Fat Chills is a groveler surfboard, fastest down the line comparing with all the other grovelers we do. This board is well surfed in 1-3ft conditions. Modern, maxed out performance and 5 fin set up to let you experiment with your surfing. Order this surfboard 4" to 5" inches shorter than your average surfboard.

CONCAVE

Vee entry to Double concave through the bottom to keep the board floating and generating speed even in the mushiest summer waves. Vee off the tail in addition with a double wing tail design to loosen the the tail but still turn in the tightest arc possible due to the diamond squash tail design.

FIN SET-UP

5-fin set-up for use either as a thruster or a guad.

code	length	width	thick	volume
FC504	5′4″	20.25"	2.40"	29 l t
FC505	5′5″	20.50"	2.40"	29.95 l t
FC506	5′6″	20.75"	2.42"	31.30 l t
FC507	5′7″	21.00"	2.50"	32.80lt
FC508	5′8″	21.25"	2.55"	34.70 l t
FC509	5′9″	21.50"	2.60"	36.25 l t
FC 510	5′10″	21.75"	2.60"	37.10 l t
FC511	5′11″	21.88"	2.70"	39.35 l t
FC600	6′0″	22.00"	2.70"	40.85 l t
FC 601	6′1″	22.35"	2.75"	43 l t
FC602	6′2 ′	22.50"	2.80"	44.50 l t







CHARACTERISTICS

wave size		
knee	head	double +
wave power		
mushy	steep	barrel
performance		
cruiser	carver	vert
skill level		
novice	intermediate	pro

BANDITO

MODEL DESCRIPTION

Bandito has numerous dimensions to choose from which covers all surfing levels and needs. This board has a rounded pin tail to perform on serious waves and tons of drive to glide through dead sections with ease. The Bandito is for barrel hunting or just surfing anywhere that waves exist. On bigger sizes this board transforms into a big wave charger and on step down sizes you can surf it as a groveler.

CONCAVE

The board sits on a single concave which gives loads of drive and clears sections with ease. It also has a very sensitive rail system which enhances performance on bigger waves.

FIN SET-UP

5-fin set-up for use either as a thruster or a quad. This board comes either with FCS 2 or Futures.

code	length	width	thick	volume
N504	5 ′ 4″	19.50"	2.32"	26.95 l t
N505	5′5″	19.55"	2.38"	28.20 t
N506	5′6″	19.75"	2.40"	29 l t
N507	5′7″	19.88"	2.42"	29.75 l t
N508	5′8″	20.15"	2.48"	31.55 l t
N509	5′9″	20.25"	2.55"	33 l t
N510	5′10″	20.50"	2.60"	34.50 l t
N511	5′11″	20.65"	2.60"	35.2 l t
N600	6′0″	20.70"	2.65"	36.5 l t
N602	6′2″	20.75"	2.75"	39 l t
N604	6'4"	21.00"	2.88"	42.35 l t
N606	6′6″	21.50"	3.00"	46.25 l t
N608	6′8″	22.00"	3.15"	50.85 l t
N610	6′10″	22.25"	3.25"	54.35 l t
N700	7′0″	22.50"	3.25"	56.30 l t



MODEL DESCRIPTION

EL DIOS ZEUS is a modernized mid deep cut fish tail groveler board meant to be ridden at 2-5ft waves. Volume is distributed finely through the entire board thinning out in the tail and nose so it carves and surfs fast through the sections. Narrower in the nose it helps you drive through the pocket and hold rail in bigger surf. Wide point pushed backwards for maneuverability and responsiveness, more pivot hence acceleration and easy to break free entire front half board so push more on turns and snaps. I designed this board so you surf performance in good waves or carve if you go surf open face waves. It is a versatile board that won't change the way you surf your average shortboard but has tons of elements to discover and play with. Meant to be ridden 2-4ft shorter comparing with your average shortboard.

CONCAVE

Single leading to deep single under the front foot with a touch of slight double within it will generate tons of speed leading to double and slight spiral vee to break free the wider tail area. Tons of lift and speed in smaller surf.



TECHNOLOGY



CHARACTERISTICS

wave size		
knee	head	double +
wave power		_
mushy	steep	barrel
performance		
cruiser	carver	vert
skill level		
novice	intermediate	pro

FIN SET-UP

Choose up right less base area fins and go more performance, ideal for power surfing

code	length	width	thick	volume
EDZ501	5′1″	21.00"	2.55"	35.00lt
EDZ511	5′11″	21.25"	2.60"	36.80lt
EDZ504	5'4"	19.00"	2.32"	26.5lt
EDZ505	5′5″	19.50"	2.35"	28.00lt
EDZ506	5′6″	19.75"	2.40"	29.50 lt
EDZ507	5′7″	20.00"	2.42"	30.32lt
EDZ508	5′8″	20.25"	2.48"	31.65lt
EDZ509	5′9″	20.75"	2.50"	33.50lt
EDZ600	6′0″	21.50"	2.60"	37.80lt
EDZ601	6′1″	21.85"	2.68"	40.00lt
EDZ602	6'2"	22.00"	2.70"	41.15lt
EDZ603	6′3″	22.50"	2.75"	43.60lt
EDZ604	6'4"	22.75"	2.75"	45.00lt







CHARACTERISTICS

wave size		_
knee	head	double +
wave power		_
mushy	steep	barrel
performance		
cruiser	carver	vert
skill level		
novice	intermediate	pro

LITTLE MEXICO

MODEL DESCRIPTION

Little Mexico is shorter, wider, curvier and faster than what you would expect from a small wave groveller surfboard. It is the ideal groveler for performance surfing without sacrifizing volume hence easy wave catching. Designed for our team rider's needs in small wave conditions, from mushy fun waves to head high clean faces, Little Mexico will draw tight lines within the pocket. This design has a single concave, low entry rocker and lots of volume to get you moving. Little Mexico is to be ridden 2-4 inches shorter than your normal shortboard size.


CONCAVE

Single concave throughout the template to hold you in the smallest shore break barrels. This little devil holds perfectly like a performance shortboard, while at the same time maintaining floatation even on the weakest of summer waves.

FIN SET-UP

Thruster set-up with Futures or FCS 2 plugs and fins.

code	length	width	thick	volume
L506	5′5″	18 88"	2.25"	26 l t
L506	5′6″	19.00"	2.25"	26.50 l t
L507	5′7″	19.25"	2.32"	28 l t
L508	5′8″	19.50"	2.38"	29.70 l t
L509	5′9″	19.75"	2.40"	30.50 l t
L510	5′10″	20.00"	2.50"	33.35 l t
L511	5′11″	20.50"	2.55"	34.45 l t
L600	6′0″	20.75"	2.60"	36 l t
L601	6′1″	21.00"	2.70"	38.20 l t
L602	6′2″	21.25"	2.75"	40 l t









CHARACTERISTICS

wave size		
knee	head	double +
wave power		
mushy	steep	barrel
performance		
cruiser	carver	vert
skill level		
novice	intermediate	pro







CHARACTERISTICS

wave size		
knee	head	double +
wave power		
mushy	steep	barrel
performance		
cruiser	carver	vert
skill level		
novice	intermediate	pro

CORKY PIG

MODEL DESCRIPTION

Corky Pig is our stubbiest yet most versatile surfboard in the "small wave performance" line. This board can be used either as a fast small wave shortboard when ridden in small dimensions below 5'8", or as a hybrid when ridden in dimensions 6'0"+.

CONCAVE

Single-double-vee spiral vee concave for tons of lift and speed in smaller surf..

FIN SET-UP

5-fin set-up for use either as a thruster or a quad. This board comes either with FCS 2 or Futures.

code	length	width	thick	volume
C504	5′4″	20.00"	2.40"	28.45 l t
C506	5′6″	20.75"	2.40"	30.45 l t
C508	5′8″	21.00"	2.50"	33.80 l t
C509	5′9″	21.25"	2.55"	34.40 l t
C510	5′10″	21.50"	2.65"	36.35 l t
C600	6′0″	21.75"	2.70"	39 l t
C602	6′2″	22.00"	2.75"	41.25 l t
C604	6'4"	22.25"	2.75"	42.85 l t
C606	6'6"	22.50"	2.80"	45.25 l t
C608	6′8″	22.75"	2.85"	47.75 l t
C610	6′10″	22.75"	2.88"	49.40 l t
C700	7′0″	23.00"	2.90"	51.20 l t

4 QUAD SHAKE

MODEL DESCRIPTION

4 Quad Shake is a small wave performance board that can be ordered in bigger sizes for those that want to stepdown from a fun board or a mini-mal and to have a hybrid in their quiver. The success of this board is due to its unique design, allowing more volume under the chest area of the board which translates to easier paddling and wave catching.

CONCAVE

Single-double-vee concave and rounded outline for easy wave catching and more flotation.

FIN SET-UP

5-fin set-up for use either as a thruster or a quad. This board comes either with FCS 2 or Futures.

code	length	width	thick	volume
Q504	5′4″	19.50"	2.32"	26.95 l t
Q505	5′5″	19.55"	2.38"	28.20 l t
Q506	5′6″	19.75"	2.40"	29 l t
Q507	5′7″	19.88"	2.42"	29.75 l t
Q508	5′8″	20.15"	2.48"	31.55 l t
Q509	5′9″	20.25"	2.55"	33lt
Q510	5′10″	20.50"	2.60"	34.50 l t
Q511	5′11″	20.65"	2.60"	35.20 l t
Q600	6′0″	20.70"	2.65"	36.50 l t
Q602	6′2″	20.75"	2.75"	39 l t
Q604	6′4″	21.00"	2.88"	42.35 l t
Q606	6'6"	21.50"	3.00"	46.25 l t
Q608	6′8″	22.00"	3.15"	50.85 l t
Q610	6′10″	22.25"	3.25"	54.35 l t
Q700	7′0″	22.50"	3.25"	56.30 l t













CHARACTERISTICS

RAD BUMMER

MODEL DESCRIPTION

The Cohete Rad Bummer has tonnes of acceleration and turning precision. This is a radical, fast, stable and loose softboard for kids and surfers. It has an easy lift and glides smoothly for an amazing ride. It comes in a vibrant magenta colour complete with Future Fin System.

wave size			
foam	mushy	shoulder	head
performance	ī		
cruiser	C	carver	
skill level	1		
novice	inter	mediate	pro

length	width	thick	volume
5′6″	21.5 "	2.6 "	36.5 l t





CHARACTERISTICS

wave size foam mushy shoulder head performance cruiser carver vert skill level novice intermediate pro

length	width	thick	volume
6′0″	22.5"	2.75"	44.2 l t

FUN HOPPER

MODEL DESCRIPTION

The Fun Hopper supports any novice surfer in various conditions. This is the most commonly used board size used in surfing schools for youngsters weighing up to 60kg. It has an easy lift, glides smoothly and carves like a dream. It comes with a standard removable fin system and tons of other fun elements.

CHARACTERISTICS

wave size			
foam	mushy	shoulder	head
performance			
cruiser	car	ver	vert
skill level			
novice	interme	ediate	ρro

length	width	thick	volume
7′0″	22.00"	2.9"	60lt

FISH BUMMER

MODEL DESCRIPTION

The Cohete Fish Bummer will motivate any surfer and children in various conditions. This is a performance fish shaped soft board packed with a load of fun. It has an easy lift and glides smoothly through mush and foam. It comes in a fantastic mint colour complete with Future Fin System and tons of other fun elements.





MALE STANSON S





CHARACTERISTICS

wave size		_	
foam	mushy	shoulder	head
performance		_	
cruiser	car	ver	vert
skill level		-	
novice	interme	ediate	ρro

MALIBU LOVER

MODEL DESCRIPTION

The Cohete Fish Bummer will motivate any surfer and children in various conditions. This is a performance fish shaped soft board packed with a load of fun. It has an easy lift and glides smoothly through mush and foam. It comes in a fantastic mint colour complete with Future Fin System and tons of other fun elements.









TECHNOLOGY



CHARACTERISTICS


vave size		•	
oam	mushy	shoulder	head
erformance		1	
ruiser	carv	er	vert
kill level			
ovice	interme	diate	ρro

LONG HIP

MODEL DESCRIPTION

The Cohete Long Hip softboard is the ideal board suitable for all conditions. Ideal for surfers who want to learn to walk from tail to nose, hang ten's and body varials. Surfing longboards is a unique lifestyle which is fun and a statement in the surfing world. It is ideal for all level of riders from 80kg-90kg. It comes in a fantastic mint colour with a standard removable fin system.

length	width	thick	volume
9′0″	24.00"	3.25"	95 l t



STAND UP PADDLE


EPS BAMBOO TECHNOLOGY

EPS/BAMBOO is the most durable and lightweight construction technology used on our SUP boards. We use a low density EPS foam core (16kg/m3) sandwiched between 3mm bamboo sheets (deck & bottom side) coated with fiberglass cloth, epoxy resin and placed in a vacuum bag. The materials are vacuum formed under pressure to produce the final SUP board. This manufacturing process has become very popular over the last few years due to its great strength to weight ratio. SUP boards come complete with a high low traction pad, a decompression metal valve with rust resistance properties, a comfortable carry-easy handle box and have graphic layers. This technology offers a significant good looking SUP board coherent with Cohete surfboard's brand identity.



EPS CARBON TECHNOLOGY

EPS/CARBON construction is a light weight performance technology used in our top of the line race SUP boards. The low density (16kg/m3) EPS foam core is wrapped in full carbon fiber (deck & bottom side) coated with epoxy resins placed in a vacuum bag and vacuum formed under pressure. This SUP manufacturing technique has become very popular over the last few years as it offers great strength to weight ratio. Cohete's R1 Race SUP includes new features for 2018, including a high density PVC impact resistant step deck underneath the traction pad for increased strength and reduced bumps. The R1's rails have been reinforced with UNI-DIRECTIONAL CARBON FLEX sheets. We have also included an Anti-Flood drain system and handle inserts so that for each race the included handle can be placed according to the needs of the rider. SUP boards come complete with a high low traction pad, a decompression metal valve with rust resistance properties. This durable top of the line lightweight technology can be found in our race and wave performance SUP's



EPS EPOXY TECHNOLOGY



EPS/EPOXY construction technoloay has been developed to maximize durability for our SUP boards. In the glassing process we use a low density EPS foam core (16kg/m3) wrapped with three layers of 6oz fiberglass cloth (deck & bottom side) and coated in heavy duty epoxy resin reinforcements. SUP boards come complete with a high low traction pad, a decompression metal valve with rust resistance properties, a comfortable carry-easy handle box and have graphic layers. This durable technology is a great option for All Around SUP boards.

SINGLE PVC TECHNOLOGY



Either Double or Single original PVC technology is a durable form of construction found on I-SUP (Inflatable Stand Up Paddle boards) production. This I-SUP technology has been developed to maximize durability. The inner core is made of nylon drop stitch material and wrapped in a double layer of PVC sheets for maximum endurance. Unlike many other I-SUP companies that use less effective vinyl sheets we emphasize on quality and manufacture I-SUP boards using the industries leading PVC companies to provide us with the best materials on the market. Our I-SUP range comes with high quality air valves to secure air tightly in the I-SUP and handle straps both on the nose and tail area to carry the board with ease when inflated. I-SUP boards come with a removable fin system (single fin and side fins) so it's easier to carry and store when not inflated. This technology can be found in both or I-SUP All Around boards and I-SUP Touring models.







THE PERFORMER

MODEL DESCRIPTION

The Performer is lightning fast, ultra light and our most advanced performance SUP wave model designed specifically for challenging wave conditions and for advanced riders. This board has a full rocker and a single concave with a V shape tail. The construction of this superlight and durable SUP is only available in our latest eps-carbon performance technology. The board is incredibly durable and lightweight and weighing less than 7kg.

CONCAVE

Single concave to increase speed in big waves and $\mbox{\it V}$ off the tail for easy turning.

FIN SET-UP

Thruster fin set up for power carving and wave riding.

performance		
cruiser	carver	ver
skill level		
novice	intermediate	pro

knee

wave power

length	width	thick	volume
7′10″	28.75"	4.00"	95 l t
8′5″	29.00"	4.00"	104 l t
8'10"	29.50"	4.25"	118 l t



chili



serenity







MODEL DESCRIPTION

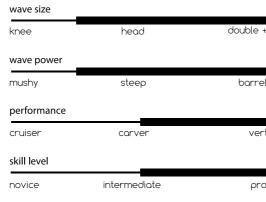
The Superwave is the ultimate performance SUP for waves up to 5 or 6 feet. We have refined the design of this wave shredder over the years to widen the outline while making the nose and tail curvier to increase rider maneuverability and speed in big surf. This board has a continuous scoop rocker with a balanced foil from nose to tail and a flat to slight domed deck.

CONCAVE

Single concave to V off for maximum drive and manoeuvrability. A lively performance ride with a confident feel to drop in on those bigger sets as the board will stall and maintain speed.

FIN SET-UP

Thruster fin set up for power carving.



length	width	thick	volume
8′2″	28.25"	4.00"	97 l t
8′5″	28.75"	4.25"	107 l t
9′10″	29.25"	4.50"	125 l t





THE PLAYER

MODEL DESCRIPTION

The Player has been redesigned to increase stability and maximize performance. The foil distribution has been refined but the overall dimensions remained the same providing the same great lift. The Player is the most versatile & playful SUP in the wave range with an aggressive look and outline. This board has been created to ride as a cruiser when ridden as a single fin. When ridden as a thruster The Player gives you more pivot and increased stability. The Player is a great SUP for waves from knee high to shoulder high.

CONCAVE

Single concave to double to vee off for maximum lift and acceleration on smaller waves. This will allow the board for a more lively and performance ride when ridden in small wave conditions.

FIN SET-UP

Single fin with side bites. Single fin for longboard cruise feeling or ride as a thruster for a more stable feeling through the snaps and cutbacks.

performance

cruiser

skill level

length	width	thick	volume
9′1″	29.50"	4.35"	130 l t
9′7″	29.50"	4.55"	143 l t
10′1″	30.00"	4.50"	152 l t

carver

intermediate


TECHNOLOGY

CHARACTERISTICS

barrel







RACING SERIES



TECHNOLOGY





CHARACTERISTICS

vave size	•	
knee	head	double +
vave power	•	
nushy	steep	barrel
performance	•	
cruiser	carver	vert
kill level		
novice	intermediate	ρro





length	width	thick	volume
12′6″	25.00"	8.50"	260 l t
12'6"	27.00"	8.50"	270 l t
14'0"	25.00"	8.50"	270lt
14'0"	25.00"	8.50"	280 l t
14'0"	27.00"	8.50"	300lt

R1 RACE

MODEL DESCRIPTION

The RACE R1 has been designed to have a narrow stretched outline, a thicker rail and a continuous rocker line. This is the ultimate race SUP ideal for advanced riders that are looking for a SUP with enough volume for open sea cruises and for downwind paddling. The step deck has been developed to be lower and deeper, resulting in a lower center of gravity, increasing rider stability.

Depending on your size and weight RACE R1 is available in three different production dimensions. CAD analysis, refining and development results in a SUP which according to the rider's weight maximizes hydrodynamic performance. Full sandwich

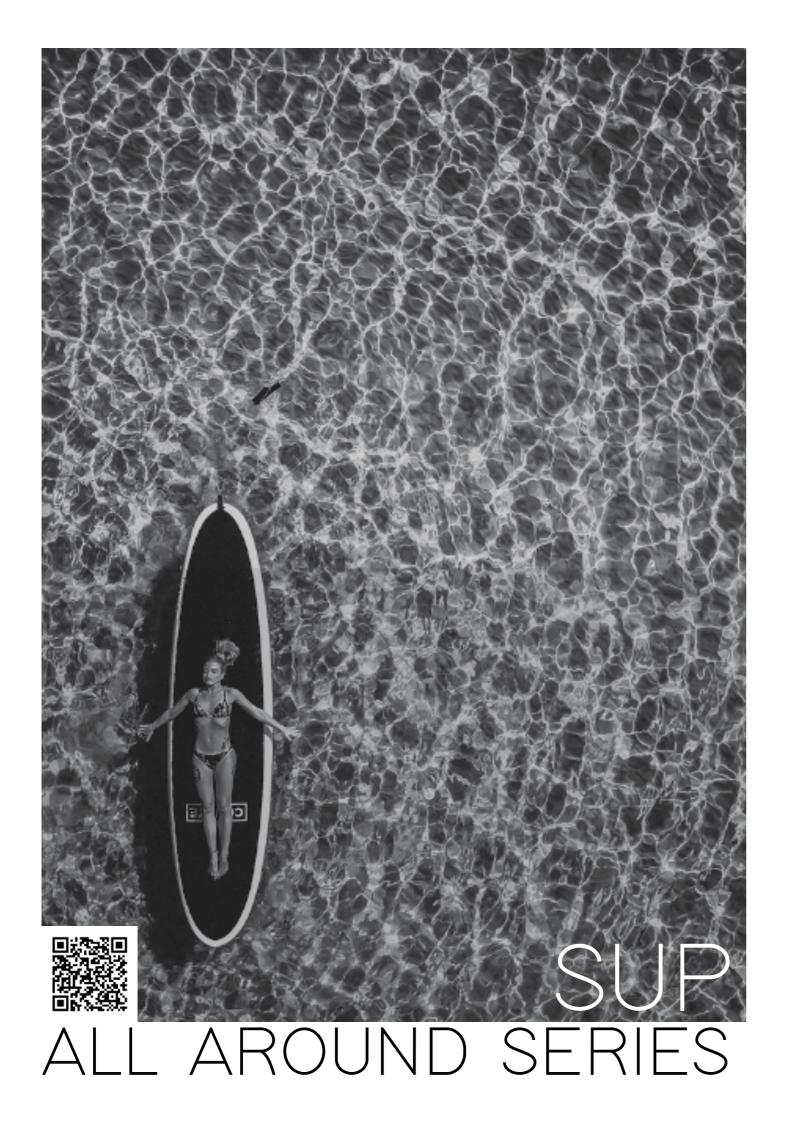
carbon wrap construction produces a SUP race board weighing only around 10 kilograms. Finally, the vacuum forming glassing process maximizes durability and makes the RACE R1 extremely lightweight for increased performance.

CONCAVE

Hull concave from the nose to the center of the board designed for stability in choppy conditions. Central single concave shaped for maintaining speed and flat off the tail for maximum stability.

FIN SET-UP

Unique race single fin set up included.









CHARACTERISTICS

knee	head	double +
wave power		
mushy	steep	barrel
performance		
cruiser	carver	vert
skill level		
novice	intermediate	pro

length	width	thick	volume
10′2″	31.50"	4.50"	172 l t
10'6"	31.75"	4.75"	186 l t
10'8"	32.00"	5.00"	200 l t
11′2″	32.00"	5.00"	210 l t

COMPATIBILITY

Sail adaptor included for use as a windsurfboard.

ADVENTURE X

MODEL DESCRIPTION

The Adventure-X is the perfect all-around SUP. An incredibly versatile board and a wave magnet for wave conditions up to 3ft. The concept behind this design was to increase hydrodynamics by reducing the midline wideness and adjusting the foil but also to increase the volume of the deck due to its flatter and fuller rail line. This helps the rider to stay balanced on the center of the board and will increase buoyance of the SUP. The Adventure-X is a great overall SUP which will perform both if you want to push your limits or to just casually paddle around. We have constructed this model for SUP YOGA, fitness exercises, schools and SUP clubs. Another great feature of this board is that above the handle box we have installed a sail box for those that want to transform the SUP into a Windsurf board and explore the possibilities of wind traveling. Adventure-X is the defining SUP board ideal for expeditions and paddlers of all levels.

CONCAVE

There is a blend of a slight mono concave in the nose leading to a rolled vee and vee off the tail.

FIN SET-UP

Thruster convertible fin set up for the ultimate glide when surfing or not.



ALL AROUND PRO

The All Around Pro is an incredibly responsive versatile

SUP built for maximum acceleration, tight carving on and

off the waves and paddling in most conditions. We have

refined the design of the SUP over the years to provide

a curvy hydrodynamic outline with a continuous rocker.

The Eps-Bamboo technology of the board makes it light,

strong, stiff and durable. There is a wide range of dimen-

sions and the All Around Pro's volume ranges between

160lt to 200lt. This SUP is our best seller and the new 2018

model comes in three stunning colors to choose from.

A slight mono concave in the nose leading to a

MODEL DESCRIPTION

rolled vee and vee off the tail.

CONCAVE

FIN SET-UP





CHARACTERISTICS

wave size		
knee	head	double +
wave power		
mushy	steep	barrel
performance		
cruiser	carver	vert
skill level		
novice	intermediate	pro

length	width	thick	volume
10'2"	31.00"	4.25"	160 l t
10'6"	31.00"	4.50"	174 l t
10'8"	31.50"	4.75"	188 l t
11′2″	31.75"	4.75"	200 l t

COMPATIBILITY

Sail adaptor included for use as a windsurfboard.

TECHNOLOGY





COHETE



TECHNOLOGY





CHARACTERISTICS

wave size	•	
knee	head	double +
wave power	•	
mushy	steep	barrel
performance	•	
cruiser	carver	vert
skill level		
novice	intermediate	pro

length	width	thick	volume
10′6″	32.00"	4.50"	180 l t

COMPATIBILITY

Sail adaptor included for use as a windsurfboard.

SOLF

MODEL DESCRIPTION

The Sole model was built for fitness and yoga SUP work. The length, width, and thickness were dialed in to allow nice stability for a beginner but still challenging for an advanced Yogi. The spoon nose, wide squash diamond tail, and flatter deck will give you extra stability to have a fun work out! This model has a unique convex bottom that stills gives you a nice glide. Comes with a standard 9"center Cohete glass fin for straight tracking and keeps you on course. A very durable SUP board that handles a lot of heavy duty use, hence ideal for SUP schools.

CONCAVE

Convex bottom for extra lift and stability

FIN SET-UP

2+1 Fin Set Up for All different water conditions.

- Large 9" Cohete custom glass fin
- Grippy Diamond Cut deck pad
- Maintenance free air vent
- Lift SUP retractable handle for easy carrying
- Rigid Epoxy Mold Technology
- Flat deck for easier fitness work
- Light gray/turquoise/dark gray color

Thruster convertible fin set up for the ultimate glide when paddling or surfing.

CANDY

In 2013 we launched the Candy Surfboards brand with the mission to make surfing more accessible to everyone, providing quality surfboards of our own designs in more affordable prices.

For 2021 we are introducing the first ever Candy Inflatable SUP series. Affordable yet high end ISUP boards and accessories. Time to enjoy those flat summer days at the beach.





















TECHNOLOGY



wave size			
foam	mushy	shoulder	head
wave power			
mushy	steep		barre
performance			
cruiser	carver		ver
skill level			
novice	intermedia	te	pro

length	width	thick	volume
5′10″	22.00"	2.70"	38.00 l t
6′2″	22.50"	2.75"	42.00 l t

CHARACTERISTICS

THE LIPSTICK

MODEL DESCRIPTION

The Lipstick is the CANDY classic Fun board that comes complete with a thruster fin setup. It is a great PU/POLY surfboard for entry level surfers and more advanced riders that want to have a light-hearted pleasure board to surf all types of waves. The Lipstick features a medium rocker to allow you to surf even when the waves get slightly steeper.

CHARACTERISTICS

wave size			
foam	mushy	shoulder	head
wave power		_	
mushy	ste	еер	barrel
performance		_	
cruiser	CO	rver	vert
skill level		_	
novice	interm	nediate	pro

length	width	thick	volume
7′0″	21.25"	2.70"	47.50 l t
7′4″	21.80"	2.75"	51.50 l t

are mushy.

The Nerd is a classic potato shaped surf-

board with a thruster fin set up. It is a great

PU/POLY short board for hanging loose on

small summer waves. Full flat entry rocker

for catching waves easier and lots of vol-

ume for maximum flotation when the waves

NERD

MODEL DESCRIPTION























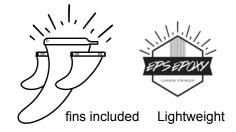


length	width	thick	volume
7′2″	22.00"	2.70"	50.00 l t
7'6"	22 25"	2 80"	55 00lt

TECHNOL	$\bigcirc GY$
	-



length	width	thick	volume
8'4"	22.25"	2.85"	64.00 l t
9'2"	23.00"	2.90"	74.00 l t



THE RIVIERA

MODEL DESCRIPTION

POCKY /

The Pocky / The Riviera is a classic Mini Mal long board that comes complete with a thruster fin setup. It is a great PU/POLY Mini Mal for entry level surfers and also for more advanced riders that want to have an all rounder step up board in their quiver. The Pocky features a low rocker for easy wave catching and lots of volume for great long board sessions.

CHARACTERISTICS

wave size foom	mushy	shoulder	head
wave power			
mushy	ste	ер	barrel
performance			
cruiser	car	ver	vert
skill level			
novice	interme	ediate	oro

SUGARDADDY / CURLY RAINBOW

MODEL DESCRIPTION

The CANDY Sugardaddy is a Longboard with a 2+1 9" fin setup. It has a great PU/POLY stiff feeling for both beginners and advanced riders. It is suitable for beginners that weigh +85kg and want to start surfing with ease.

CHARACTERISTICS

vave size			
oam	mushy	shoulder	head
vave power			
nushy	ste	ер	barrel
erformance			
ruiser	car	ver	vert
kill level			
novice	interme	ediate	ρro









CHARACTERISTICS

knee	head	double +
wave power	ī	
mushy	steep	barrel
performance	•	
cruiser	carver	vert
skill level		

wave size

length	width	thick	volume
12′0″	34.00"	6.0"	280 l t

COMPATIBILITY

kayak seat compatibility



SEA MASTER

MODEL DESCRIPTION

The SEA MASTER is the ideal touring iSUP ideal for beginners and advance riders that are looking for an inflatable SUP with enough volume for open sea cruises and for paddling downwind. An incredibly stable Isup due to the increased width in the center of the board with a curvier outline over all. This board guarantees a smooth ride both in wavy and calm conditions. The SEA MASTER chopped square tail maximizes the decks planning surface maximizing speed, stability and hydrodynamics. This board will take you anywhere and is probably the most versatile iSUP in our range as it's great for touring, downwind and surfing small waves.

The SEA MASTER features the most durable and rigid MSL construction technology which has been developed to maximize durability and increase air pressure. The inner core is made of nylon drop stitch material and wrapped in a double layer of PVC for maximum endurance. The iSUP comes fully equipped in a convenient back pack with a 3-piece paddle, a single fin, a high pressure pump, and a repair kit so that you can carry inflate and paddle anywhere anytime.

CONCAVE

Flat concave from nose to tail for early planning and maintaining speed



AGUA DRWPS

TECHNOLOGY

Single PVC Dropstitch



CHARACTERISTICS

wave size		
knee	head	double +
wave power		
mushy	steep	barrel
performance		
cruiser	carver	ver

cruiser	carver	vert
skill level		
novice	intermediate	ρro

length	width	thick	volume
9'6"	31.00"	6.0"	175 l t
9′10″	31.00"	6.0"	185 l t
10'0"	32.00"	6.0"	195 l t
10'6"	32.00"	6.0"	215 l t
10'8"	32.00"	6.0"	235 l t
11′0″	32.00"	6.0"	240 l t

COMPATIBILITY

kayak seat compatibility





AMUA DRMPS

TECHNOLOGY



CHARACTERISTICS

wave size		
knee	head	double +
wave power		
mushy	steep	barrel
performance		
cruiser	carver	vert
skill level		
novice	intermediate	oro

length	width	thick	volume
9'6"	31.00"	6.0"	175 l t
9'10"	31.00"	6.0"	185 l t
10′0″	32.00"	6.0"	195 l t
10′6″	32.00"	6.0"	215 l t
10'8"	32.00"	6.0"	235 l t
11′0″	32.00"	6.0"	240 l t

COMPATIBILITY

kayak seat compatibility



AQUA DROPS

MODEL DESCRIPTION

The AQUA DROPS is the ideal inflatable SUP for paddling expeditions weather you're at the beach, near a river or a lake. The AQUA DROPS is the ideal SUP for paddlers who are looking for an adventure. Features single PVC iSUP technology which has been developed to maximize durability and increase air pressure to 18 psi. The inner core is made of nylon drop stitch material and a high pressure chamber of a max pressure 18 psi.

The AQUA DROPS comes fully equipped in a convenient back pack with a 3-piece composite paddle, a 9 inches' single fin, a high pressure pump, and a repair kit so that you can carry, inflate and paddle anywhere anytime.

CONCAVE

Flat concave from nose to tail for early planning and maintaining speed.

AQUA DROPS


MODEL DESCRIPTION

The AQUA DROPS is the ideal inflatable SUP for paddling expeditions weather you're at the beach, near a river or a lake. The AQUA DROPS is the ideal SUP for paddlers who are looking for an adventure. Features single PVC iSUP technology which has been developed to maximize durability and increase air pressure to 18 psi. The inner core is made of nylon drop stitch material and a high pressure chamber of a max pressure 18 psi.

The AQUA DROPS comes fully equipped in a convenient back pack with a 3-piece composite paddle, a 9 inches' single fin, a high pressure pump, and a repair kit so that you can carry, inflate and paddle anywhere anytime.

CONCAVE

Flat concave from nose to tail for early planning and maintaining speed.



COMPATIBILITY

kayak seat compatibility

SAIL MASTER

MODEL DESCRIPTION

The 10'7" SAIL MASTER board is a versatile inflatable windsurf board that can be used for windsurfing lessons and at the same time for cruising. It has all the technical features of a windsurf board such as mast box non vented for windsurf sail fit and a center fin for stabilization. Center fin also provides great tracking and more control in higher speed. The deck pad is made of a unique diamond cut pattern to help grip and another great feature is the four carry handles smartly positioned in the tail, nose and sides of the board. So you can either

carry alone or with another person's help.

The 10'7" SAIL MASTER board is a must have for windsurfing schools that want to have a two in one board that's very durable and easy for the teaching lessons. Also a great versatile board for individuals that want to travel around the world with their own equipment, easy and efficiently. ISUP/WINDSURF MULTI-ISUP BOARD

CONCAVE

Flat concave from nose to tail for early planning and maintaining speed.



Yoga Deck 12'0 Specs:

- Volume: 4701.
- Net weight: 32 lbs 14,5 kg.
- Max. Payload: 485 lbs 220kg.
- Max. Air Pressure: 15psi



CANDY INFLATABLE SUP ACCESSORIES



INFLATABLE SUP BAG

PRODUCT DESCRIPTION

The Candy inflatable SUP bag is designed by surfers with attention to detail and the needs of those in the paddle board community. The bag is very durable and roomy. Was made to hold your inflatable SUP and other personal belongings.



INFLATABLE SUP LEASH

PRODUCT DESCRIPTION

SUP coiled ankle leash for flat water paddling, which keeps the cord out of the water for minimal drag.



ELECTRIC PUMP

PRODUCT DESCRIPTION

Want to inflate your paddle board without lifting a finger? Let this SUP electric pump do the work for you.



INFLATABLE SUP PADDLE

PRODUCTION DESCRIPTION

Our Aluminium SUP Paddle is a great value telescopic paddle for stand up paddle boarding. It features an adjustable shaft which makes it suitable for a range of different paddlers. The nylon blade and smoothed handle also make it very comfortable to paddle with.



INFLATABLE SUP FIN

PRODUCT DESCRIPTION

This fin is ideal for flat water exploration on lakes and inland waterways, yet it will also perform well in small surf conditions. Streamlined design offers quick manoeuvrability and turning, and the seamless leading edge shed weed quickly.



KAYAK SEAT FOR SUP

PRODUCT DESCRIPTION

Well, paddleboarding is fun, but sometimes you may want to sit down and experience another kind of ride. This is why you can create your own paddle board kayak by just purchasing this kayak seat for your paddle board.



RFPAIR KIT

PRODUCT DESCRIPTION

Continue your discovery fully prepared with the repair kit. When your ride gets a little crazy, fix your SUP with a repair kit



PUMP

PRODUCT DESCRIPTION

With this candy SUP pump you get on the water faster than you think. It is effortless to operate and easy to store after use.



PADDLES

ADJUSTABLE COMPOSITE PADDLE

The composite adjustable paddle is the most price affordable in the line of SUP paddles. Ideal for an entry level rider that don't want to spend a fortune and at the same time get a top quality composite paddle. The blade is made out of polycarbonate material for heavy duty use. Suitable for beginners and mostly for cruising. The handle extends up to 2.2m long and it has multiple levels of adjustment.

3 PIECES COMPOSITE ADJUSTABLE PADDLE

The 3 pieces composite adjustable paddle is the most price affordable in the line of SUP paddles. Ideal for an entry level rider that don't want to spend a fortune and at the same time get a top quality composite paddle. The blade is made out of polycarbonate material for heavy duty use. Suitable for beginners and mostly for cruising. The handle extends up to 2.2m long and it has multiple levels of adjustment.

CARBON WOOD ADJUSTABLE PADDLE

A super light and durable wooden paddle with carbon adjustable handle. A top notch paddle that takes SUP back to the roots with its wooden blade but still super light due to the carbon stick. It weighs approximately 0.65kg.

CARBON FIXED PADDLE

The "Cohete Carbon fixed Paddle" is lighter than your expectations as it weighs 0.6kg. It is super durable and lightweight construction for those who want to take paddling to the next level. Suitable for both wave and cruising. The blade is 2.5m long so you can cut and fix to your desired length.

CARBON ADJUSTABLE PADDLE

The "Cohete Carbon Adjustable Paddle" is lighter than your expectations as it weighs 0.6kg. It is super durable and light construction for those who want to take paddling to the next level. Suitable for both wave and cruising. The handle extends up to 2.2m long and has multiple levels of adjustment.



CARBON WOOD FIXED PADDLE

A super light and durable wooden paddle with carbon adjustable handle. A top notch paddle that takes SUP back to the roots with its wooden blade but still super light due to the carbon stick. It weighs approximately 0.65kg.





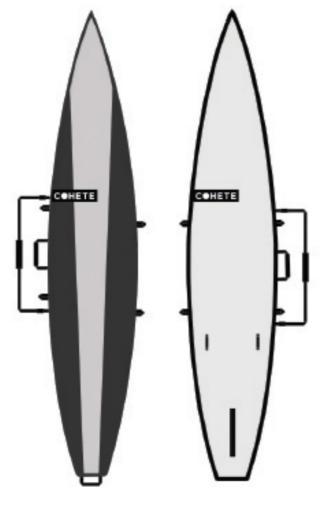


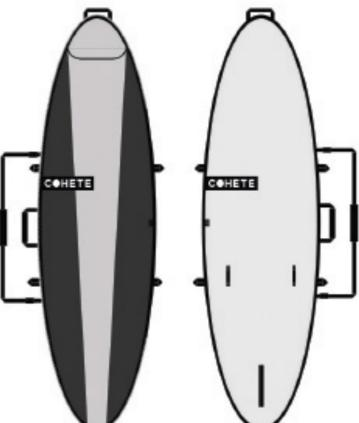
BAGS

RACE SUP BAG

Ideal to protect your SUP from sun exposure and damage. Race SUP bags are 7mm thick and they provide a utility pocket for gadgets restoration like fins, leashes etc. Also come with two handles, each one set at the right and the left of the bag for easy carriage and lifting. There is even half round the bag a zip to help you get the SUP in and out easily. Race SUP bags are for Race SUP models.

race 12'6" 14'6"





HYBRID SUP BAG

Ideal to protect your SUP from sun exposure and damage. Hybrid SUP bags are 7mm thick and they provide a utility pocket for gadgets restoration like fins, leashes etc. Also come with two handles, each one set at the right and the left of the bag for easy carriage and lifting. There is even half round the bag a zip to help you get the SUP in and out easily. Hybrid SUP bags are for Wave SUP models and for All Around models as well.

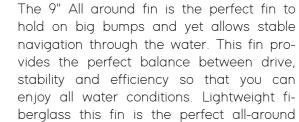
wave	all around
8"	10.2"
8'5"	10.6"
9'1"	10.8"
10'1"	11.2"





2+1 FLEX PLASTIC FIN

Precision machining for a perfect SUP at an affordable price. Use either as a stand alone single fin or with the side bites the 2+1 fin setup feels flexible and generates drive and stability. The fins feel more like a flexible lightweight fin for paddle adventures everywhere.



9" ALL AROUND FIBERGLASS

single fin.

SINGLE FIN



CR-1 8'25" RACE SINGLE FIN CARBON FIBER

The carbon fiber 8'25" race fin is all about speed through the water. This fin maximizes drive and efficiency and is super light weight and flexible. This is the fin for your race and our team riders have developed it according to their racing need. This carbon fiber fin maintains stability from bump to bump.



OCEAN SIDE



TECHNOLOGY



CHARACTERISTICS

head	double +
steep	barrel
carver	vert
intermediate	ρro
	steep carver

COLORS





SPATE SKIMBOARD

CHARACTERISTICS

Wave Size		
knee	head	double +
wave power		
mushy	steep	barrel
performance		
cruiser	carver	vert
skill level		
novice	intermediate	pro



MODEL DESCRIPTION

The Ocean Side Body Board for Kids and Adults is designed for enjoying hours of fun at the beach, river or waterpark, doing tricks on waves, and enjoying the outdoors. This quality Bodyboard has an EPS core making it both durable and lightweight. It's made with a slick, High Density Polyethylene bottom enabling increased speeds, increased strength, and more maneuverability, making sure you can fully utilize the 60/40 rails to do tricks. This board also features heat welded construction that is stronger than glue manufacturing. Bottom line,

this board is fun for all ages, whether riding waves or doing tricks, and is built to last.

- -Strong EPS Core
- -IXL Deck
- -Hard Slick
- -Graphics and varnish sealed
- -Double Rails, Various Colors
- -Bodyboard Wrist Leash Included

CONCAVE

Channels.

MODEL DESCRIPTION


Enjoy hours of fun at the beach, bay, on the sandbar at the river, or in the surf, with Cohete Skimboard. The traditional rocker nose helps prevent face plants and makes learning to skim board a breeze whether you are an adult or a kid. The durable plywood in a mid-size shape gives beginning riders a good base to learn foot placement and improve skills.

Enjoy a fun day at the beach making friends and skimming across the sand.

CHARACTERISTICS

wave size

Plywood Durable Construction Traditional rocker for surfing ability Graphics and varnish sealed Different Sizes to match your weight and riders



Cohete Surfboards is the child of surfer/shaper John Tsoutis aka JT. He has a distinctive style in 3d designing and shaping. JT is not only the founder of Cohete Surfboards but also the very first professional shaper of Greece. He is an iconic personality of surfing in Greece and around the world. It all started in 2004 when JT began shaping his own boards, due to the lack of distribution in both quantities and variety of surfboards within Europe. Cohete surfboards is a brand born from surfers to cover surfers needs. JT's vision is to grow his brand internationally, having distributors all over Europe, the U.S and Australia.

Focused on innovative designs and board's technologies to assure premium quality for each surfboard manufactured, JT has been designing boards for professional surfers that require custom boards. He is constantly producing and designing new boards, shapes and technologies that are out of the box.

The idea remains the same, reinvent surfing locally, distribute surfboards worldwide. Cohete Surfboards was established with the love and passion of JT to create some of the world's premium surfboards. We will continue our mission in shaping innovation and design to deliver to the world premium competitive surfboards that will last forever.







JOHN TSOUTIS

FOUNDER & SHAPER OF COHETE SURFBOARDS

COHETESURFBOARDS ORIGINAL SHAPING INNOVATION // EST 2004 // INVENTOR OF CARBON STRINGER WRAP TECHNOLOGY



www.cohetesurfboards.com

HEADQUARTERS

Cohete Surfboards.

Kazantzaki 64,
Gerakas, 15344
Athens, Greece.
T: (+30) 213 034 0131
info@cohetesurfboards.com

