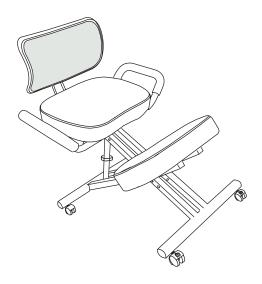


White Kneeling Chair with Back Support

Instruction Manual



SKU: DN-CH-K02W



Scan the QR code with your mobile device or follow the link for helpful videos and specifications related to this product.

https://idragonn.com/collections/office-chairs/products/ white-adjustable-ergonomic-kneeling-chair-with-back-support

GET IN TOUCH | Monday-Friday from 7:00am-7:00pm CST



help@idragonn.com



www.idragonn.com
Chat live with an agent!



309-278-5303

<u>∱</u> WARNING!

If you do not understand these directions, or if you have any doubts about the safety of the installation, please call a qualified technician. Check carefully to make sure there are no missing or defective parts. Improper installation may cause damage or serious injury. Do not use this product for any purpose that is not explicitly specified in this manual. Do not exceed weight capacity. We cannot be liable for damage or injury caused by improper mounting, incorrect assembly or inappropriate use.


\wedge

WARNING: CHOKING HAZARD

SMALL PARTS - NOT FOR CHILDREN UNDER 3 YEARS. ADULT SUPERVISION IS REQUIRED.

 \bigwedge

WARNING: THIS PRODUCT CAN RESTRICT CIRCULATION TO LEGS WITH PROLONGED USE.







DO NOT EXCEED WEIGHT CAPACITY.

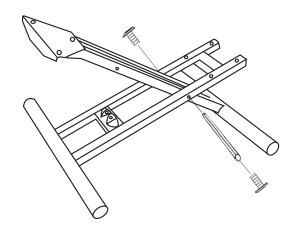
Failure to do so may result in serious injury.



ASSEMBLY STEPS

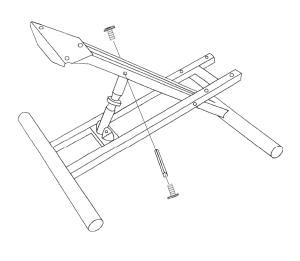
STEP 1

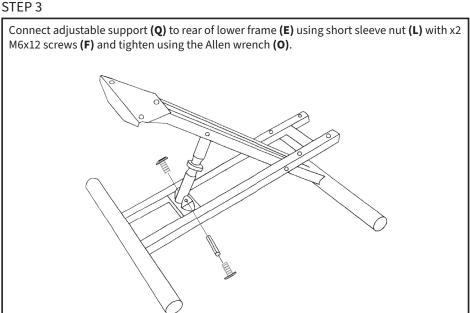
Insert upper frame **(D)** into lower frame **(E)** and align front holes to one of three positions, depending on the user leg length. Assemble frames using the long sleeve nut **(N)** with x2 M6x12 screws **(F)** and tighten using the Allen wrench **(O)**.



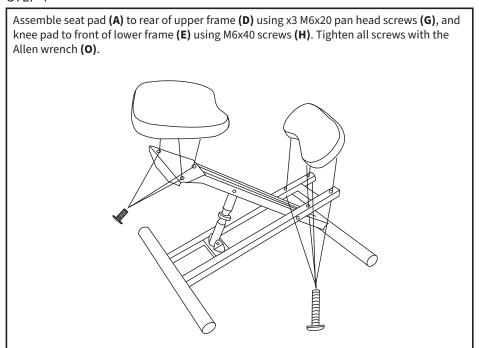
STEP 2

Assemble adjustable support (Q) to rear of upper frame (D) using medium sleeve nut (M) with x2 M6x12 screws (F) and tighten using the Allen wrench (O).

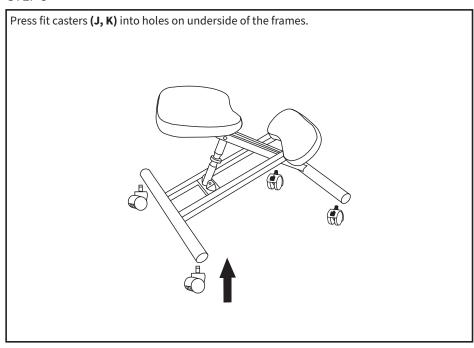




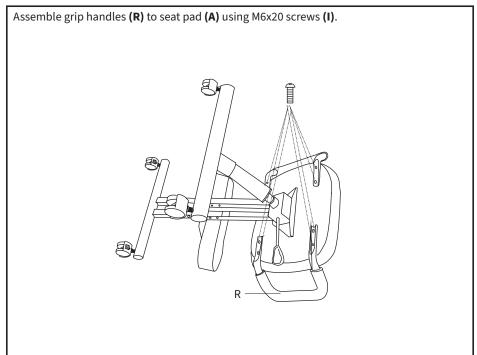
STEP 4

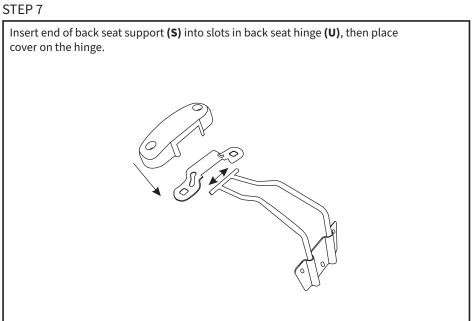


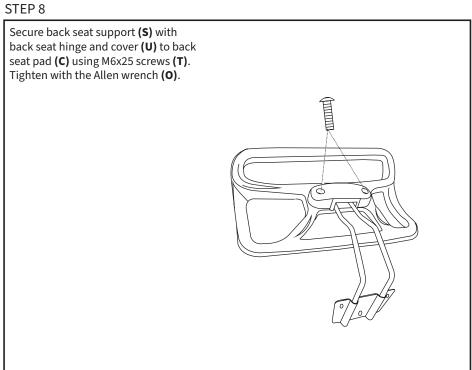
STEP 5



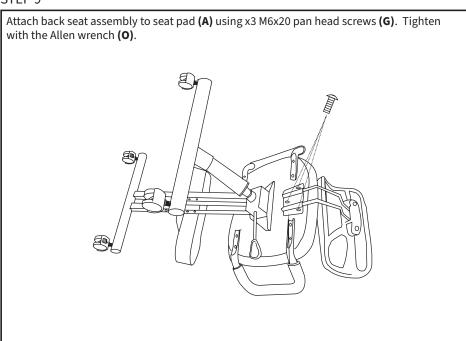
STEP 6



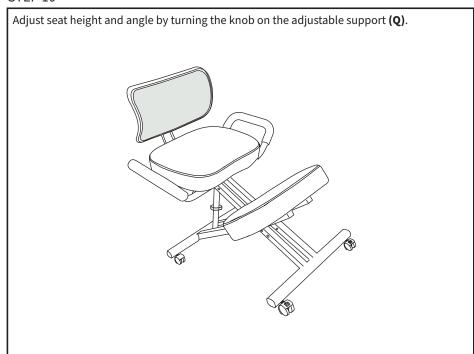




STEP 9



STEP 10





Open Monday - Friday 7:00am - 7:00pm CST,

our dedicated support team can offer immediate assistance with rapid response times. If any parts are received damaged or defective, please contact us. We are happy to replace parts to ensure you have a fully functioning product.



help@idragonn.com



Chat live with an agent!



309-278-5303