

Fire Alarm Control Panel Accessories

Listings*

System Batteries, Sealed Lead-Acid with Applications Reference for Battery Cabinets, and Battery Cabinets with Charger

Features

Rechargeable, sealed lead-acid batteries:

- Lead-calcium grid structure with immobilized electrolyte in absorbent separator
- · Low maintenance with no need to add water
- · Low self-discharge characteristics
- One-piece, high-impact polystyrene cell cover with high reliability dualseal construction
- · UL 924 recognized pressure relief valves

Available in a variety of capacities:

- Batteries for internal mounting range from 6.2 Ah to 50 Ah, depending on control panel cabinet size
- Larger batteries, up to 110 Ah, mount in external battery cabinets with models available with internal chargers

Battery cabinets with chargers:

 Battery cabinets with charger communicate with their connected fire alarm control panel and are available for 4100ES/4010ES/4100U Series and 4010 Series panels

Description

Simplex rechargeable sealed-lead acid batteries provide reliable and repeatable discharge and recharge characteristics for use in fire alarm and other systems applications. They are designed with immobilized electrolyte in an absorbent separator, allowing them to provide rated capacity on the first cycle.

Because of their sealed construction, packaging is possible within the system electronics enclosure (see Figure 3). When this is applicable, the quantity of system cabinets and the battery wiring distances are minimized. Where required, external battery cabinets can be closenippled to the control panel to house larger batteries with battery chargers available in some battery cabinet sizes.

Battery details

Charging: These batteries are for use with compatible Simplex battery chargers.

Series connections: Connect the batteries in series to produce 24 V system voltage. Battery sets must be of identical voltage, model number, appearance, and approximately the same date of manufacture for proper operation.

Testing: Perform battery capacity testing by using a sealed lead-acid battery tester to withdraw a minimum of battery charge. Testing is available through your local Simplex product supplier.

Shipping: Sealed lead-acid batteries are shipped via ground or sea transportation only. They are not shipped via air.

Disposal: Battery chemicals and materials can be recycled. Refer to information shipped with the battery or on its case. Return to the manufacturer or to a similarly qualified battery processing facility for proper disposal.

Seismic activity applications: Battery brackets are available for systems tested for compliance with specific batteries. Refer to data sheet *\$2081-0019* for details.




Figure 1: Compatible sealed lead-acid batteries can be installed inside fire alarm control panel cabinets

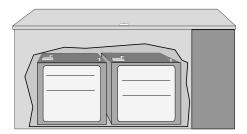


Figure 2: Remote battery cabinets are available for larger battery requirements

^{*} Refer to the referenced individual product data sheets for agency listing status of battery cabinets and chargers. The batteries detailed in this document meet the requirements of UL,ULC, and Factory Mutual for use with respective equipment battery chargers as listed below. Contact your local Simplex product supplier for proper battery selection per system requirements. Listings and approvals under Simplex Time Recorder Co. are the property of Tyco Fire Protection Products.



Battery construction reference

Actual appearance will vary with battery size.

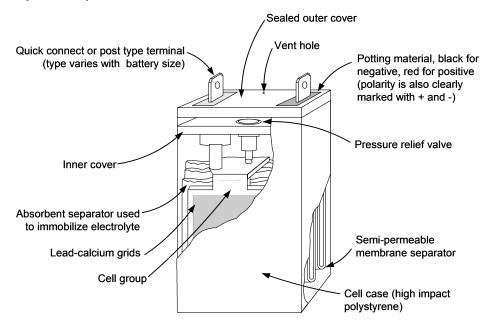


Figure 3: Battery contruction reference

Battery size specifications

	Capacity @ 20 Hour Discharge Rate	Width*	Depth*	Height with Terminals	Approximate Weight*
2081-9272	6.2 Ah	6.125 in. (156 mm)	2.625 in. (67 mm)	4 in. (102 mm)	5.75 lb (2.6 kg)
2081-9274	10 Ah	6 in. (153 mm)	4.0625 in. (103 mm)	4 in. (102 mm)	9.2 lb (4.2 kg)
2081-9288	12.7 Ah	6 in. (153 mm)	4 in. (102 mm)	4 in. (102 mm)	9 lb (4.1 kg)
2081-9275	18 Ah	7.25 in. (184 mm)	3.375 in. (86 mm)	6.625 in. (168 mm)	14.3 lb (6.5 kg)
2081-9287	25 Ah	6-5/8 in. (168 mm)	5 in. (127 mm)	7 in. (178 mm)	19.4 lb (8.8 kg)
2081-9271 (rectangular case, typically for service)	33 Ah	12.5 in. (318 mm)	3.375 in. (86 mm)	7.0625 in. (179 mm)	26.6 lb (12.1 kg)
2081-9276 (square case, use for new)	33 Ah	7.75 in. (197 mm)	5.25 in. (133 mm)	6.75 in. (171 mm)	26.5 lb (12 kg)
2081-9296	50 Ah	9 in. (229 mm)	5-1/2 in. (140 mm)	8-7/8 in. (225 mm)	41.8 lb (19 kg)
2081-9279	110 Ah	11.375 in. (284 mm)	10.5 in. (267 mm)	9 in. (230 mm)	82 lb (37 kg)

^{*} Dimensions and weight are per battery and are for reference only. Exact size may vary. Refer to Battery compatibility for fire alarm control panel mounting and External battery cabinet compatibility reference for mounting compatibility. Batteries are 12 V each and connected in series for 24 V system use.

Note: When wired in series for 24 V output, these batteries are to be of identical voltage, appearance, model number, and approximately the same date of manufacture.

General battery specifications

Specifications	
Nominal Voltage Rating	12 V
Discharge Rating	20 hour rate
Typical Charge/Discharge Cycles	100 cycles to 150 cycles
Preferred Charge Temperature Range	60°F to 90°F (15.6°C to 32.2°C)

Page 2 S2081-0006 Rev. 23 01/2020



Battery compatibility for fire alarm control panel mounting

Note: Refer to individual fire alarm control panel product data sheets for additional battery application information

Table 1: Battery compatibility for Fire Alarm Control Panel mounting

Simplex Co	Simplex Control Panel Model Series									
Battery Model	Capacity	4003EC	4004R	4007ES & 4005	4006 & 4008	4009 (all models)	4010	4010ES 4	100ES /4100	U 4100 & 4120 (2, 4 or 6-Unit)
2081-9272	6.2 Ah	Yes	Yes	Yes	Yes	Yes	Yes	Yes	Yes	Yes
2081-9274	10 Ah	Yes	Yes	Yes	Yes	Yes	Yes	Yes	Yes	Yes
2081-9288	12.7 Ah	Yes	Yes	Yes	Yes	Yes	Yes	Yes	Yes	Yes
2081-9275	18 Ah	Ext	Note 3	Yes	Ext	Ext	Note 2	Yes	Yes	Yes
2081-9287	25 Ah	Ext	Note 3	Ext	Ext	N/A	Yes	Yes	Yes	Yes
2081-9271 rectangular	33 Ah	Ext	Note 3	Ext	N/A	N/A	Note 3	Yes	Yes	Ext
2081-9276 "square"	33 Ah	Ext	Note 3	N/A	N/A	N/A	Note 3	Yes	Yes	Yes
2081-9296	50 Ah	N/A	Note 3	N/A	N/A	N/A	Note 3	Note 4	2 or 3 bay	Ext
2081-9279	110 Ah	10 Ah Requires external battery cabinet, compatible with 4100ES, 4010ES, 4100, and 4120 Series only								

Yes = Can be placed in the respective equipment cabinet

Ext = External battery cabinet is required, refer to selection chart on page 4

N/A = Not applicable/not compatible

Note:

- 1. These batteries meet the requirements of UL, ULC, and Factory Mutual for use with respective equipment battery chargers listed above. Contact your local Simplex product supplier for proper battery selection per system requirements.
- 2. 4010 Cabinets will accommodate 2081-9275, 18 Ah batteries, but will not allow bottom entry conduit.
- 3. Use 4081 series companion cabinet and charger, refer to External battery cabinet specification reference.
- 4. For two bay cabinets only, 50 Ah batteries will fit in the cabinet.

External battery cabinet compatibility reference

Table 2: External battery cabinet compatibility reference

Battery Cab	Battery Cabinets without Chargers (connects to charger in panel)								
	Panel	Battery							
Cabinet	Compatibility	2081-9275	2081-9287	2081-9271	2081-9276	2081-9296	2081-9279		
	Compatibility	18 Ah*	18 Ah*	Rectangular 33 Ah	Square 33 Ah	50 Ah	110 Ah		
2081-9280	4100ES, 4010ES, 4100U, and 4100+	N/A	N/A	N/A	N/A	N/A	Yes		
2081-9281	multiple	Yes	Yes	Yes	Yes	Yes	N/A		
2081-9282	-multiple	162	162	162	162	res	IN/A		
4009-9801	multiple	Yes	Yes**	N/A	N/A	N/A	N/A		
4009-9802	multiple	Yes	N/A	Yes	N/A	N/A	N/A		

Table 3: External battery cabinet compatibility reference

Battery Cabinets with Chargers									
	Panel	Battery							
Cabinet	Compatibility	2081-9275	2081-9287	2081-9271	2081-9276	2081-9296	2081-9279		
Compatit	Compatibility	18 Ah*	18 Ah*	Rectangular 33 Ah	Square 33 Ah	Square 50 Ah	110 Ah		
4081-9301	4004R and 4010	Vas	Vaa	Vaa	Vac	V	NI/A		
4081-9302	4004R and 4010	Yes	Yes	Yes	Yes	Yes	N/A		
4081-9306	4100ES, 4010ES	NI/A	NI/A	NI/A	NI/A	Voc	Voc		
4081-9308	and 4100U	N/A	N/A	N/A	N/A	Yes	Yes		

^{*} Batteries smaller than those listed are normally mounted in the product cabinet

Yes = Can be placed in the respective equipment cabinet

N/A = Not applicable/not compatible

Page 3 S2081-0006 Rev. 23 01/2020

^{** 25} AH capacity is effective as of 7/2005



External battery cabinet specification reference

Table 4: Battery cabinets without chargers; shallow design with front door

Model	Color	Listings	Description		Dimensions		
2081-9281	Beige	UL and CSFM	2-I Init /1100 style cabinet with	out charger; with locking solid door and	25-3/4 in. W x 20-3/4 in. H		
2081-9282	Red	UL	battery shelf, primarily for use	x 6-3/4 in. D (654 mm x 527 mm x 171 mm)			
4003-9860*	Beige	FM	For use with 4003EC systems, data sheet S4003-0002)	9-1/2 in. H x 24 in. W x 9 in. D (241 mm x 610 mm x 229 mm)			
4009-9801*	Beige	UL , ULC and FM	For batteries up to 25 Ah	External battery cabinet without charger, with locking solid door and battery harness;	16-1/4 in. W x 13-1/2 in. H x 5-3/4 in. D (413 mm x 343 mm x 146 mm)*		
4009-9802	Beige	N/A	For batteries up to 33 Ah	for close-nippled mounting to fire alarm control panel cabinet	25-3/4 in. W x 20-3/4 in. H x 4-1/8 in. D (654 mm x 527 mm x 105 mm)		
* Depth increased for 25 Ah batteries effective 7/2005.							

Table 5: Battery cabinet without charger; deep design with hinged lid

Model	Color	Listings	Description	Dimensions
2081-9270	Red	UL	Inas vented front, and hinged lid with	26.5 in. W x 12 in. H x 12 in. D (673 mm x 305 mm x 305 mm)

Table 6: Chargers for use with 4010 Fire Alarm Control Panels and 4004R suppression release systems (refer to data sheet S4081-0001)

Model	Color		Input Voltage	Description	Dimensions	
4081-9301	Beige			Battery cabinet with charger for the 4010 and	22-1/2 in. W x 16-3/4 in. H x 8-3/8 in.	
4081-9302	Red	UL and FM 120 VAC		4004R fire alarm control panel; for batteries up to 50 Ah; with front door	D (572 mm x 425 mm x 213 mm)	

Table 7: Battery cabinet without charger for 110 Ah batteries; for use with compatible panel mounted chargers (refer to data sheet S2081-0012)

Model & Listing	Color	Listings	Cabinet Description	Compatible Chargers	Charger Description	Dimensions
				4010-9xxx	4010ES Main System Supply (MSS)	
				Series	4100ES/4100U System Power Supplies (SPS)	26-1/2 in. W x 12 in. H x 12 in. D (673 mm x 305 mm x 305 mm)
				4100-5111		
		UL and CSFM	Battery cabinet for 2081-9279, 110 Ah batteries; includes 80 A battery fuse, terminals and battery connection cables; see data sheet for details	4100-5112	4100ES/4100U Additional SPS	
				4100-5113		
				4100-5125	4100ES/4100U Remote Power Supply (RPS)	
2081-9280	Red			4100-5126		
				4100-5127	Supply (NFS)	
			data silection details	4100-5120	44.00FC/44.00LLT	
				4100-5121	4100ES/4100U TrueAlert Addressable Power Supply (TPS)	
				4100-5122	Addressable rower Supply (173)	
				4100-0104		
				4100-0114	4100 legacy power supplies	
				4100-0124		

Table 8: Battery cabinet without charger for 110 Ah batteries; for use with compatible panel mounted chargers (refer to data sheet S2081-0012)

	•	J	•		•			
Model	Color	Listings	Input Voltage	Description	Dimensions			
4081-9306	Red	UL, ULC, FM, MEA (NYC)	120 VAC	Battery cabinet with charger for batteries up	27.875 in. W x 13.5 in. H x 14.625 in. D (708			
4081-9308	Red	' '	220/230/240 VAC, multi- tapped	,	mm x 343 mm x 371 mm)			
4100-9837	Green LED Power-on Indicator Kit, required for ULC listing, mounts above access panel using knockout provided							

^{© 2020} Johnson Controls. All rights reserved. All specifications and other information shown were current as of document revision and are subject to change without notice. Additional listings may be applicable, contact your local Simplex® product supplier for the latest status. Listings and approvals under Simplex Time Recorder Co. Simplex, and the product names listed in this material are marks and/or registered marks. Unauthorized use is strictly prohibited. NFPA 72 and National Fire Alarm Code are registered trademarks of the National Fire Protection Association (NFPA).