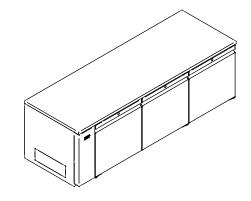
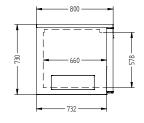
## **HE3RSS**

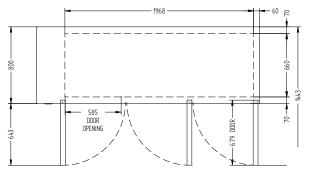
CATEGORY	FOODSERVICE COUNTERS		
RANGE	Emerald		
UNIT	REFRIGERATOR		
TYPE	REMOTE		
DOORS	3		

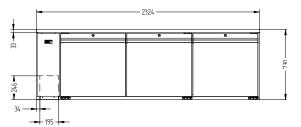












SPECIFICATION	NS		
CAPACITY LITRES		900	
TEMPERATURE		1°C / 4°C	
DIMENSIONS - W X D X H (ON 150 MM H LEGS)		2324 W x 800 D x 880 H	
WEIGHT UNPACKED (KG)		200	
STANDARD INC	CLUSIONS ***		
DOOR TYPE		Standard: SD (Solid Door)	Optional: DR (Drawer), PT (Pass Through)
FINISH (INTERIOR AND EXTERIOR EXCLUDING REAR AND UNDER)		SS (Stainless Steel)	
SHELVES/D00R		2	
ELECTRICAL			
POWER SUPPLY		10 amp	
FRIDGE MODELS	RUNNING AMPS		0.6
GAS TYPE			
REFRIGERANT	FRIDGE MODELS		R404a
REFRIGERATIO	N WATTAGES FOR REMOTE UNITS		
FRIDGE MODELS - SOLID DOOR		650 @ -5°C SST	