Lesson 1 – Seekers for Jesus

D	E	G	D	U	J	I	т	Ν	I	s	Ν	0	Т	Т
Н	Ε	н	Е	А	R	Е	R	А	S	0	F	L	Т	Н
E	L	А	W	W	Н	0	А	Т	R	Е	А	R	I	G
Н	ΙТ	Е	0	U	S	I	Ν	U	G	W	0	D	S	S
I	G	Ν	0	I	s	S	Е	R	G	S	Ν	А	R	Т
Н	IJ	U	s	т	I	F	I	Е	D	т	в	в	U	Т
Т	Н	Е	D	0	Е	R	R	S	0	F	L	Т	Н	Е
L	A	W	W	н	0	W	0	I	L	А	L	Т	в	Е
J	U	S	Т	I	F	I	Е	Ν	S	D	М	S	С	J
G	i S	т	Ρ	D	L	Ρ	н	Ρ	0	к	U	А	U	I
C	D	Е	Ν	Ν	I	S	н	Т	Y	н	Z	0	в	W
J	В	А	F	н	Ν	Е	Q	Е	Ρ	\vee	S	в	Т	Ζ
U	IJ	W	R	U	М	I	0	Х	Ν	0	Υ	I	0	W
V	′ O	W	Ζ	Е	Р	v	Z	R	С	т	I	J	D	А
S	s	G	D	А	Х	D	Н	в	D	U	I	I	L	U

blasphemed	boast	dishonor
judged	justified	Law
nature	sinned	Transgression

This puzzle is a word search puzzle that has a hidden message in it.

First find all the words in the list.

Words can go in any direction and share letters as well as cross over each other.

Once you find all the words. Copy the unused letters starting in the top left corner into the blanks to reveal the hidden message.



Lesson 1 – Teen Scene

Word Search

Find the following words in the word search puzzle:

Word Search

ULGENTILES	IGZDQJRXHO	N O X X D X V N B B	QXZIACCORD	WEDJUSTIFIED	JUDGEDFVHT	YEMBODIMEN	WCHPPGQJQB	OZRWRIGHTE	KNOWLEDGEY	JXOQUHJXMY	T C S P B L A S P H	URHEARERRD	UT P D Y A T Q O T	H L U U Y E F D S R
S W D W	O Q E Q	B D C H	D A N C		T N E G	N T A L	B C F C	E O U S	Y M U B	Y M H F	H E M E	D P H E	T J Z C	R N J U

accordance	embodiment	blasphemed
justified	righteous	judged
knowledge	gentiles	hearer

Lesson 2 – Seekers for Jesus

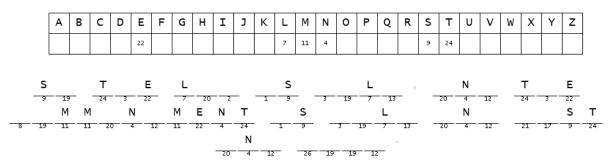
Cryptogram Puzzle Decode the message.

YOUTH TEACHER FOURTH QUARTER 2023

ONLINE ACTIVITIES

Each letter in the phrase has been replaced with a random letter or number.

Try to decode the message



Decode the message.

Each letter in the phrase has been replaced with a random letter or number. Try to decode the message.



Lesson 2 – Teen Scene

Unscramble

Unscramble the words taken from the Bible passage.

Word Scramble

SDDEIAHGRC AELDVENS SHDUANB OCSTESNEVOSU CNNAMDTMOME EIVDREV RPIOOPTUTNY RTPIIS



Lesson 3 – Seekers for Jesus

Word Search

Find the following words in the word search puzzle:

Word Search

ΙX	А	Е	т	В	Х	V	Υ	М	С	С	Ν	А	А
JT	Ν	Х	В	Κ	0	Υ	Ρ	Ζ	F	0	W	Ζ	Υ
Ú K	Т	F	L	1	V	R	С	L	S	Ν	Υ	S	Т
S P	Т	Ρ	н	С	Е	T	Κ	Ρ	Ν	D	т	J	S
ΤВ												-	
ΙH	С	D	Q	Т	Х	н	Ν	W	J	М	G	Ν	Ζ
FΥ	н	G	Т	Ν	Q	Т	U	R	Ġ	Ν	F	υ	Ρ
ΙP													
ΕO	U	S	G	Υ	М	0	L	Ζ	Н	D	С	Е	D
DC	R	Ρ	Е	Υ	т	U	I	L	0	Q	Е	S	Ζ
FR	Κ	Е	Ν	С	К	S	F	V	Ζ	S	Ρ	А	Υ
CΙ													
XS													
S Y	Υ	0	L	С	М	S	D	Ρ	Ν	Q	S	Ŕ	А
ΝX													

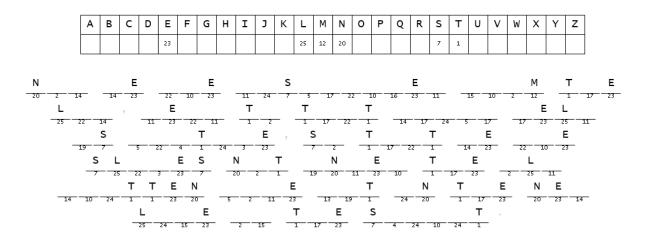
righteousness	hypocrisy	condemned
Antioch	gentile	nullify
justified	Cephas	gospel



Lesson 3 – Teen Scene

Cryptogram

Using the giveaway letters as a guide, solve the encrypted phrase.



Decode the message.

Each letter in the phrase has been replaced with a random letter or number. Try to decode the message.



Lesson 4 – Seekers for Jesus

Double Puzzle

Unscramble each of the clue words. Copy the letters in the numbered cells to other cells with the same number.

ICFEDIRCU	
SHINGSETESOUR	
CESSTANDDNE	
EBSSLED	
BHAMRAA	
н	0 W L L I V
Y	I Т Н .

Solve the anagrams to reveal the letters for the final message

Solve the anagrams in the top part of the puzzle.

Use the circled letters from the words in the top part to complete the final word or phrase at the bottom.

Each circled letter is used just once.



Lesson 4 – Teen Scene

Tile Mix Up

Put the tiles in order in the space below to form a sentence about today's lesson.

0		0	n	е	f	0	r	r		"	Т	s		r	i	g	h	t	е	t	h	•	"	n	е		W	е		i	s
e		G	0	е		b	у	a	t		n	h	е		0	i	d	е	n	W	i	1	1	s		e	v	h	0		i
0	u	s			t	h	е	I	t		i	t	i	f	i	е	d		b	d		b	У	;		f	0		1	a	W
	j	u	s		1	i	v	t		t	h		f	a	i																
				T				T																							
\vdash				+																			-								
F																															

Unscramble the tiles to reveal a message.

Each tile is used only once.

Use spacing, punctuation and common words to find adjacent tiles.

Some words may be split into two lines.



Lesson 5 – Seekers for Jesus

Unscramble

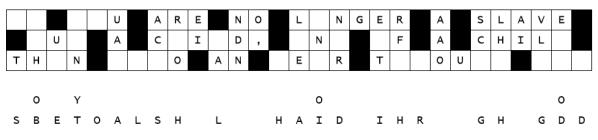
Unscramble the words taken from the Bible passage.

Word Scramble

ASNILIPRICAIDN ______ MDRONIIPSE ______ DBIAZEPT ______ GPRFOSFIN ______ EIRHS ______ LMLTEENAE ______ CPSLRIEPIN ______ FTAHER ______

Lesson 5 – Teen Scene

Fallen Phrase



Try to rebuild the message.

The letters from each cell are below the puzzle. Try to rebuild the original message by choosing the letters for each cell.

Lesson 6 – Seekers for Jesus

Using the giveaway letters as a guide, solve the encrypted phrase.

с	е		s	а	v	s	t		h	е		b	е	1		j	u		L	0	е	d	
0	f		h		t	g	r	a	u	s	,	i	е	v	i	1	1	t	h	е	е		t
t	h	r	1	٦		J	e	s	r	d		b	e		W	e			W	i	h	а	t

Unscramble the tiles to reveal a message.

Each tile is used only once.

Use spacing, punctuation and common words to find adjacent tiles. Some words may be split into two lines.

Lesson 6 – Teen Scene

True or False

Place a T if the statement is true or F if the statement is false.

____1. The lessons were teaching that Gentiles believers must be circumcised to be saved.

____ 2. Barnabas and Paul shared testimonies about how God had worked among the Gentiles.

____ 3. The council concluded that salvation is through the grace of the Lord Jesus Christ for both Jews and Gentiles.

_____4. The decision reached at the council was that Gentile believers should be circumcised to be saved.

____ 5. James proposed a solution that Gentiles should abstain from certain things.



Lesson 7 – Seekers for Jesus Hidden Message Puzzle

This puzzle is a word search puzzle that has a hidden message in it. First find all the words in the list.

Ν	R	А	Ν	D	Ν	0	W	F	А	I	т	Н	н	L	
0	0	Ρ	Е	А	Ν	D	L	0	۷	Е	R	Е	М	0	
А	в	I	I	Ν	Т	н	Е	s	Е	Т	Н	R	Е	v	
Е	н	А	т	Ν	D	т	н	\subset	Е	G	R	Е	А	Е	
Т	G	Е	S	С	Т	0	Н	F	Т	Н	Е	S	Е	I	
S	I	L	0	۷	Е	I	Е	U	Q	Х	Е	М	Q	н	
С	Е	Н	I	×	L	L	В	W	L	Ν	Н	Е	Е	×	
0	Ν	v	G	D	G	I	F	S	Е	А	М	Q	Ν	Е	
Υ	М	Ζ	L	۷	в	F	Q	Е	S	S	Н	Ν	С	R	
Е	F	I	S	Т	I	С	М	L	R	L	J	U	J	G	
R	к	С	0	М	М	А	Ν	D	М	Е	Ν	Т	S	U	
Е	к	F	А	L	γ	J	D	R	Т	D	Ρ	Н	0	Z	
S	L	D	А	G	L	G	н	W	Е	Р	Υ	В	Q	N	
W	Е	W	v	S	Е	v	Ρ	I	М	\times	D	Ι	0	Р	
×	к	Т	0	к	к	Ν	Ρ	Ζ	Ζ	Μ	V	0	Q	W	
Child Love		è 		omi eigł 			ents 		,		aw efleo ,	ctio 	n 		

____ · ___ · ___ ·

This puzzle is a word search puzzle that has a hidden message in it.

First find all the words in the list.

Words can go in any direction and share letters as well as cross over each other.

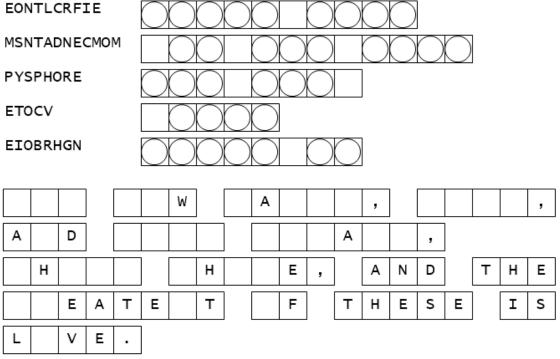
Once you find all the words. Copy the unused letters starting in the top left corner into the blanks to reveal the hidden message.



Lesson 7 – Teen Scene

Double Puzzle

Unscramble each of the clue words. Copy the letters in the numbered cells to other cells with the same number.



Solve the anagrams to reveal the letters for the final message

Solve the anagrams in the top part of the puzzle.

Use the circled letters from the words in the top part to complete the final word or phrase at the bottom.

Each circled letter is used just once.

Lesson 8 – Seekers for Jesus

Word Search

Find the following words in the word search puzzle:

Word Search

P P C P S T B K J M H T M E B I R Q C E I N D U L G E N C E I I E B H C E H P D P K X G R T N B M E P I U X J U P O S L E C J S X D I T I H Y L D A I N I B D L Q V E Q R I M B B G D P C O N D E M N H L Z N B A O L M R T E A C H I N G S A M N E D D Y Y I O J Q G R L T E S S N Y A A Z O O H W W I H N X J B V P D U U U J R E Q Q T X L R C J F D Q Z L D B W Z S B Q D I S Q U A L I F Y Z T W W Y U K S E P P D L M Z S L Q R T H B U A B A S E M E N T H

principles abasement sabbath

indulgence teachings tendons disqualify condemn ligaments



Lesson 8 – Teen Scene

Cryptogram

Using the giveaway letters as a guide, solve the encrypted phrase.

A	в	C	D	Е	F	G	Н	I	J	к	L	М	Ν	0	Р	Q	R	s	т	U	V	W	х	Y	Z	
			25	18									21	7					15							
DO	I	N	0	т				Ν	D		Е	ļ	0		0	Ν	C	· ·	г	т	•			т	Е	ļ
25 7		21	7	15	-2		8	21			-18			5	7	-21	,		5	-15		1	.2 :	15	18	
						D	0	_	N	0	т		ſ	0												

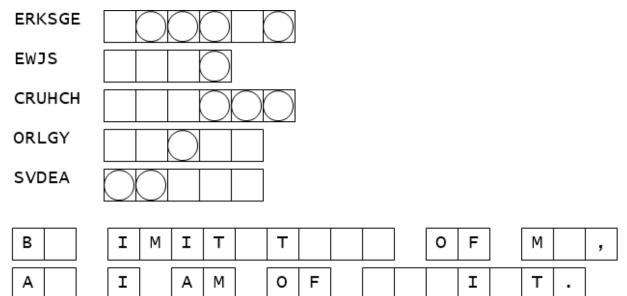
Decode the message.

Each letter in the phrase has been replaced with a random letter or number. Try to decode the message.

Lesson 9 – Seekers for Jesus

Double Puzzle

Unscramble each of the clue words. Copy the letters in the numbered cells to other cells with the same number.



Solve the anagrams to reveal the letters for the final message

Solve the anagrams in the top part of the puzzle.

Use the circled letters from the words in the top part to complete the final word or phrase at the bottom.

Each circled letter is used just once.



Lesson 9 – Teen Scene

Unscramble

Unscramble the words taken from the Bible passage.

Word Scramble

ECNEOCSICN	
GATAENADV	
KFNTSSNAUHLE	
KEGRE	
SEWJ	
ITARSOTIM	



Lesson 10 – Seekers for Jesus

Unscramble

Unscramble the words taken from the Bible passage.

Word Scramble

RTHU	
AOBM	
OAHPR	
IANMO	
AJHDU	
RAHGTDEU	
TMREOH	



Lesson 10 – Teen Scene

Word Search

Find the following words in the word search puzzle:

Word Search

H Y Y B W T N T H V G P V U H K M D W P O G P M I V U R O U Y B O A U K A K O O I X N T T S V A A U L N B T S R U E T M G N E D B G H C H Y Z P D W D L Y A W V A H Q E M A I A H V B S Z O J U I T R Q K P L H K I W F L M P P I E N G L J C Y A R R I L I E X U R W X O Q I K K Z X J I P B L F N V D M C O M V Q X U Y E H R F R G F E Y M M K C K D W J X M U J I O O J R N A O H A K X I T O E F V X T E L U D W H Z M H X P Q V V H G D M K G I C B F Y O V

daughter	mother	Naomi
Orpah	Judah	Ruth
Moab		



Lesson 11 – Seekers for Jesus

Tile Mix Up

Put the tiles in order in the space below to form a sentence about today's lesson.

	n	a	0	f		s	r	a	t	h	е		I		t	h	е	е	٦			t	h
0	d		m	i	е	s		0	e		G	e		t	с	0	m		L	0	m	е	
t	h	е	f		I	h	0	s	t	s	,	0		У	r	d		i	n		0	f	
	а	r	0	u		0	f																

Unscramble the tiles to reveal a message.

Each tile is used only once.

Use spacing, punctuation and common words to find adjacent tiles.

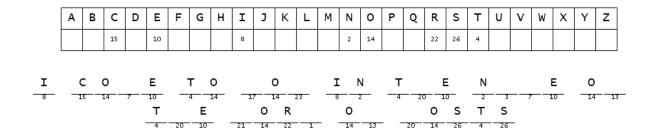
Some words may be split into two lines.



Lesson 11 – Teen Scene

Cryptogram

Using the giveaway letters as a guide, solve the encrypted phrase.



Decode the message.

Each letter in the phrase has been replaced with a random letter or number. Try to decode the message.



Lesson 12 – Seekers for Jesus

True or False

Place circle True if the statement is True or False if the statement is False.

1. True or False: Matthew 1:1-6 is found in the Old Testament.

2. True or False: Matthew 1:1-6 is the genealogy of Jesus Christ.

3. True or False: David is mentioned in Matthew 1:1-6 as one of Jesus' ancestors.

4. True or False: Matthew 1:1-6 lists exactly 10 generations from Abraham to David.

5. True or False: Tamar is mentioned in Matthew 1:1-6 as one of the women in Jesus' genealogy.



Lesson 12 – Teen Scene

True or False

Place circle True if the statement is True or False if the statement is False.

1. True or False: Matthew 1:1-6 is found in the Old Testament.

2. True or False: Matthew 1:1-6 is the genealogy of Jesus Christ.

3. True or False: David is mentioned in Matthew 1:1-6 as one of Jesus' ancestors.

4. True or False: Matthew 1:1-6 lists exactly 10 generations from Abraham to David.

5. True or False: Tamar is mentioned in Matthew 1:1-6 as one of the women in Jesus' genealogy.



Lesson 13 – Seekers for Jesus

Letter Tiles

0	m	b			i	n			g	r	е	0	0	n		а	s		I	F	0	r		h	е		с		0	f	
1	е	а	р	У	0	u	r	0	у	•		0	u	n	d	e	t	i	n	a	s		s	h	i	1	d	m	у		W
0	r		j	g	,		t	е	d		f		h	е	а	h	е		s	r	d		t								
Г				T																											٦
F				+																											-
F				+																											

Unscramble the tiles to reveal a message.

Each tile is used only once.

Use spacing, punctuation and common words to find adjacent tiles. Some words may be split into two lines.

Lesson 13 – Teen Scene

Letter Tiles

0	m	b			i	n			g	r	е	0	0	n		а	s		I	F	0	r		h	e		с		0	f	
٦	e	а	р	У	0	u	r	0	У	•		0	u	n	d	е	t	i	n	a	s		s	h	i	1	d	m	у		W
0	r		j	g	,		t	е	d		f		h	е	а	h	е		s	r	d		t								
Г																															٦
																															-

Unscramble the tiles to reveal a message.


Each tile is used only once.

Use spacing, punctuation and common words to find adjacent tiles. Some words may be split into two lines.



Lesson 14 – Seekers For Jesus


Maze





Lesson 14 – Seekers For Jesus

Maze





Answer Key

Seekers for Jesus

Lesson 1: It is not the hearers of the law who are righteous in God's sight, but the doers of the law who will be justified.

Lesson 2: : So the law is holy, and the commandment is holy and just and good.

Lesson 3: Word Search

Lesson 4: The one who is righteous will live by faith. Crucified, righteousness, descendants, blessed, Abraham

Lesson 5: Disciplinarian, imprisoned, baptized, offspring, heirs, elemental, principles, Father

Lesson 6: We believe that we will be saved through the grace of the Lord Jesus, just as they will

Lesson 7: And now faith, hope, and love remain, these three, and the greatest of these is love.

Lesson 8: Word Search

Lesson 9: Be imitators of me, as I am of Christ. Greeks, Jews, Church, Glory, Saved

Lesson 10: Ruth, Moab, Orpah, Naomi, Judah, daughter, mother

Lesson 11: I come to you in the name of the Lord of hosts, the God of the armies of Israel

Lesson 12: . F 2. T 3. T 4. T 5. T

Lesson 13: For as soon as I heard the sound of your greeting, the child in my womb leaped for joy.

Lesson 14: Maze



Answer Key

Teen Scene

Lesson 1: Word Search

Lesson 2: Discharged, enslaved, husband, covetousness, commandment, revived, opportunity, Spirit

Lesson 3: Now we are discharged from the law, dead to that which held us captive, so that we are slaves not under the old written code but in the new life of the Spirit.

Lesson 4: It is evident that no one is justified before God by the law; for "The one who is righteous will live by faith.

Lesson 5: 1. So you are no longer a slave but a child, and if a child then also an heir through God

Lesson 6: 1. T 2. T 3. T 4. F 5. T

Lesson 7: Reflection, commandments, prophesy, covet, neighbor And now faith, hope, and love remain, these three, and the greatest of these is love.

Lesson 8: Do not handle! Do not taste! Do not touch!

Lesson 9: Conscience, advantage, thankfulness, Greek, Jews, imitators

Lesson 10: Word Search

Lesson 11: I come to you in the name of the Lord of hosts, the God of the armies of Israel

Lesson 12: 1. F 2. T 3. T 4. T 5. T

Lesson 13: For as soon as I heard the sound of your greeting, the child in my womb leaped for joy.

Lesson 14: Maze