

### Lounger Air Massage In Bathtub



OA2660A-L Left Drain

Actual Size: 26.75'' W x 59'' L x 43'' H Shipping Size: 29'' W x 61'' L x 50'' H

Shipping Weight: 380lbs. Net Weight: 220lbs.

Water Capacity: 90 gal. US (unoccupied)

55-75 gal. US (occupied)

Approx. Drain Time: +/- 2 minutes (unoccupied bathtub)

at ideal home plumbing conditions

Approx. Fill Time: +/- 14 minutes (unoccupied bathtub)

based on in-house water pressure



OA2660A-R Right Drain

### Options:

• Left or Right Drain/Door

#### **Included Features:**

- 1. Acrylic Tub Shell:
  - High quality acrylic
  - · Excellent color uniformity
  - High Gloss White Finish
  - Fiberglass Reinforced
- 2. Low threshold step in 7"
- 3. Stainless Steel Frame with Adjustable Leveling Legs
- 4. Seat: 20 3/4'' W x 17'' H x 14 1/4'' L
- 5. Two (2) front and one (1) end removable access panels
- 6. Wall and deck mounted stainless steel safety grab bar in plated chrome finish
- 7. Air Massage System
  - Fourteen (14) therapeutic air massage jets with back flow valve
  - Variable Speed Pump with Auto Purge
  - 4.5 AMP
- 8. Five-Piece Thermostatic Faucet Set with Chrome Finish
  - Thermostatic control valve
  - Designer spout
  - Two (2) 2-way diverters with handles
  - Pull out, hand held, chrome plated shower with 5 ft. retractable stainless steel braided hose

### Plumbing:

- Two (2) x 4' long stainless steel braided water supply lines with 1/2" IPS connectors
- Two (2) x 2" floor drains
- Two (2) PVC 2" drain elbows

#### Electrical:

Electrical requirement is one dedicated 120 V electrical line with a 20AMP GFCI standard three prong outlet


#### Warranty

- Lifetime limited warranty on acrylic walk in tub shell, frame, and door.
- 5 Year parts warranty\*



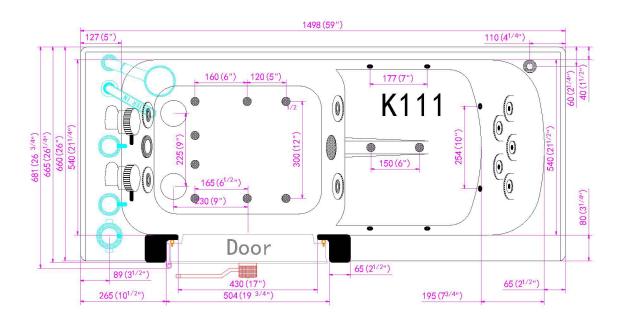
## Lounger Air Massage Walk In Bathtub

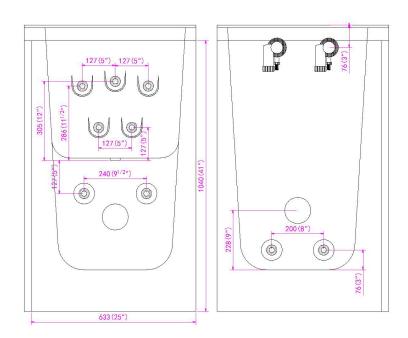






# Lounger Air Massage In Bathtub







# Lounger Air Massage In Bathtub

