Sheds and Garages

V1 ROLLER DOOR LOCK

APPLICATION

- Garage roller doors
- · Retrofittable for replacement of damaged locks on historical garage roller doors

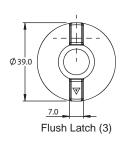
FEATURES & SPECIFICATIONS

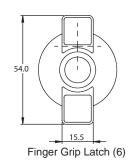
- · Retractable locking arms feature mounting holes for locking rods
- · Locking arms operable by key externally, or latch internally (19mm throw)
- · Key removable in horizontal position only (to allow for operation of internal latch override)
- Turn key 90° clockwise to unlock, turn key 90° anti-clockwise to lock
- · Zinc diecast lock and fascia, steel locking arms


KEYING

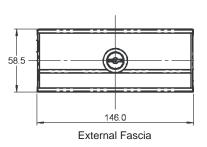
- Available in double entry 19 key series
- 19-100 combinations, non-master keying

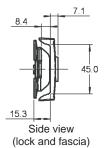
DESCRIPTION	PRODUCT CODE
V1 Roller Door Lock, flush latch	A/V1PB/19/3H/L-3
V1 Roller Door Lock, finger grip latch	A/V1PB/19/3H/L-6
V1 Roller Door Lock, retail pack	AR/V1PB/19/3H/L-6

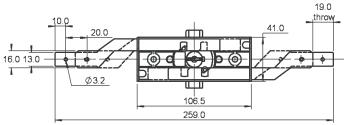












Front view with fascia removed

