

Happy New Year! Kindergarten Math & Literacy Worksheets © 2017 Knowledge Box Central www.KnowledgeBoxCentral.com

Publisher: Knowledge Box Central http://www.knowledgeboxcentral.com

All rights reserved. No part of this publication may be reproduced, stored in a retrieval system or transmitted in any form by any means, electronic, mechanical, photocopy, recording or otherwise, without the prior permission of the publisher, except as provided by USA copyright law.

The purchaser of the eBook is licensed to copy this information for use in a single classroom or homeschool ONLY. If you are interested in copying for a larger group, please contact the publisher.

All information and graphics within this product are originals or have been used with permission from its owners, and credit has been given when appropriate. These include, but are not limited to the following: www.edu-clips.com, Creative Clips by Krista Wallden, Sonya DeHart Graphics From The Pond, The Cher Room, Digital Classroom, Dorky Phints, Erin Cobb I'm Lovin Lit, Ashley Hughes, Chikabee, Daily Art Hub, Glitter Meets Glue Designs, Ramona M Graphics, Teaching In The Pongass, The Painted Crow, Zip-A-Dee-Do-Dah, Dancing Crayon Designs Sticky Foot Studios, Oh So Random, Painted Crow, Candy Class, www.graphicsfactory.com, Ta-Doodles Illustrations, Melonheadz, Hayley Can - Activities After Math and Paula Kim Studio.

С

Happy New Year!

Kindergarten Math & Literacy Worksheets

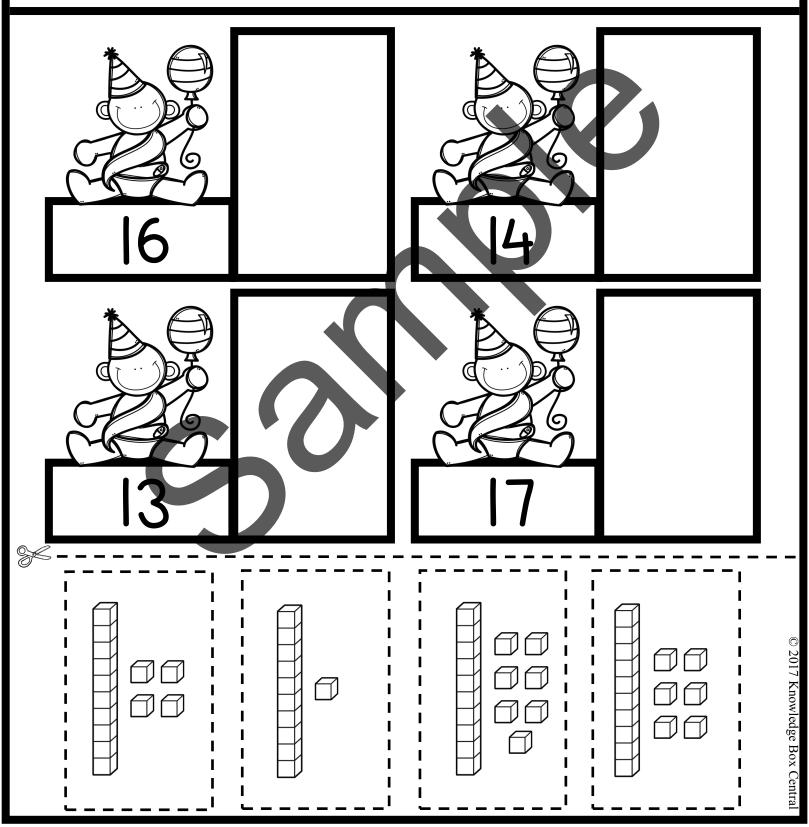
Thank you for downloading our *Happy New Year! Math & Literacy Worksheets*. With this packet, you'll find several ways to meet Common Core Standards for Kindergarten.

Tille	Standard(s)	Page
Party Hat Match	K.CC B.5	4
New Year's IO-Frames	<u>K.OA.4</u>	5
Base 10 New Year's Babies	K.NBT.A.I	6
New Year's Measurements	<u>K.MD.2</u>	7
New Year's Clocks	n/a	8
CVC *O* Words	<u>L.K.2</u>	q
"E" Word Families	<u>L.K.2</u>	10
Parts of a Book	<u>RL.K.6</u>	
Missing Leffers	<u>RF.K.2</u>	12
New Year's Writing	<u>W.K.3</u>	13

Name:

Base 10 New Year's Babies


Directions: Cut and glue the blocks that match each baby.

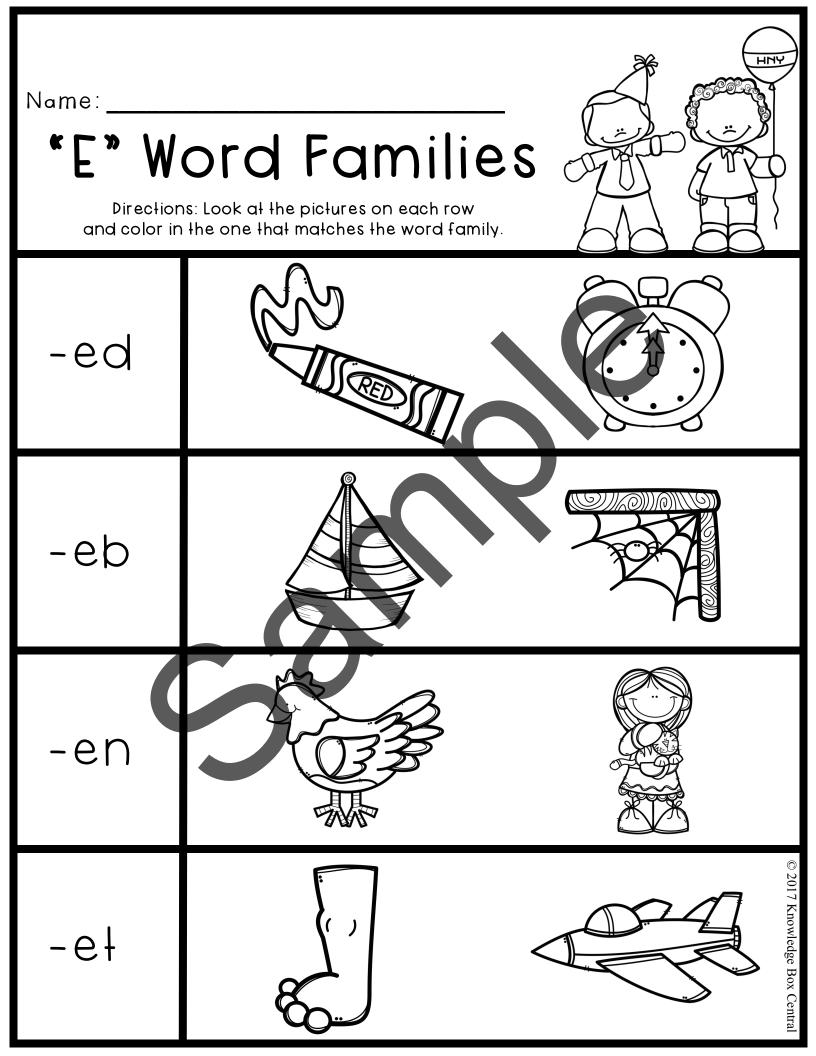


Name: _____

New Year's Clocks

Directions: Look at the time beside each clock. Now draw the short and long hand on the clock to show the right time.





Name:

New Year's Writing

Directions: Draw a picture about your New Year's party. Write a sentence about your picture.

