# SERIFTM LIFT 1045

# INSTRUCTION MANUAL

LET'S GET STARTED.



**DESIGN JEFF BARE** 



Congratulations on the purchase of your Serif Lift Laptop Table 1045 from BDI. Your lift laptop table has been designed to provide a lifetime of enjoyment. This manual will provide you with assembly instructions and other helpful information that will ensure that you get the most out of your Laptop Table. Please save it for future reference.

Your Serif Lift laptop table has been engineered for simple assembly. Please follow these directions carefully to prevent any damage.

Should you need further assistance, contact BDI at customerservice@bdiusa.com.




2 | BDIUSA.COM SERIF LIFT 1045


### **HARDWARE AND COMPONENTS**


Unpack and identify the parts listed below. The assembly workspace should be a non-marring surface such as carpet. For missing hardware pieces, please contact BDI Customer Service at customerservice@bdiusa.com.

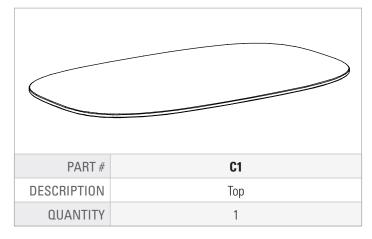
Do not use power tools for assembly of this product.

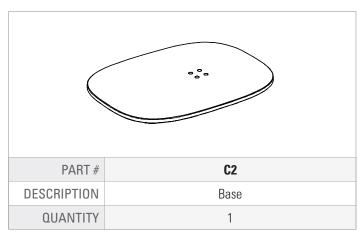
For all other concerns, please contact your BDI retailer.

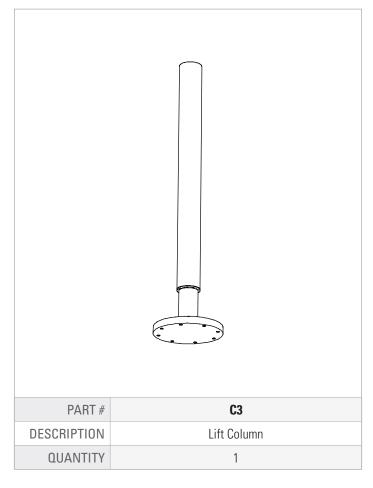








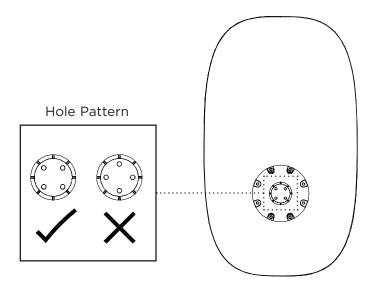


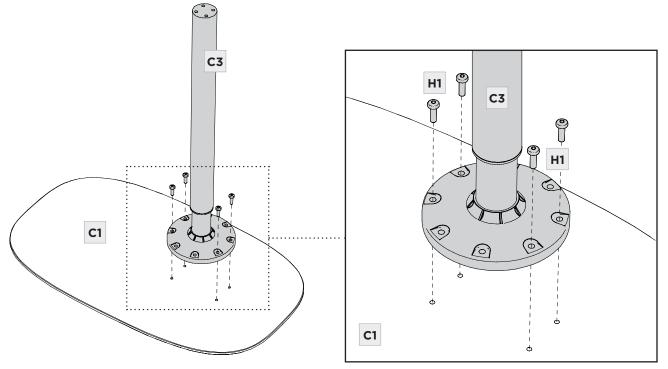


## STEP 1. ATTACH TOP TO LIFT COLUMN

Place (C1) Top upside down on a padded surface, such as a carpet. Position (C3) Lift Column as shown noting correct hole pattern. Attach (C3) Lift Column to the bottom of (C1) Top using (H1) Pan Head Screws and (T1) Hex Driver.

PART/DESCRIPTION	ОТУ
T1-HEX DRIVER	1
H1-SCREW	4



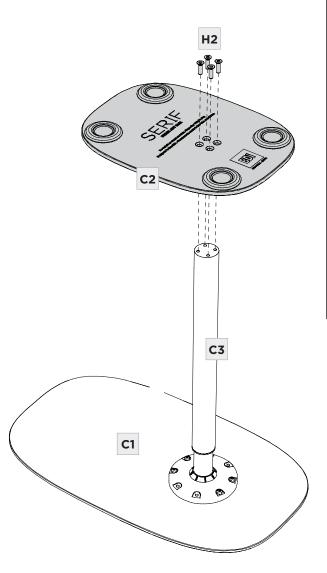


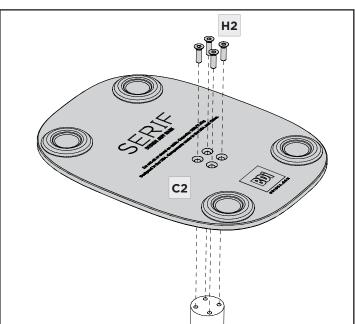
4 | BDIUSA.COM SERIF LIFT 1045

Attach (C2) Base using (H2) Flat Head Screws going into the countersunk holes and into the bottom of (C3) Lift Column.

Tighten with (T1) Hex Driver.

	PART/DESCRIPTION	ΩТΥ
	T1-HEX DRIVER	1
((((((((((((((((((((((((((((((((((((((	H2-SCREW	4



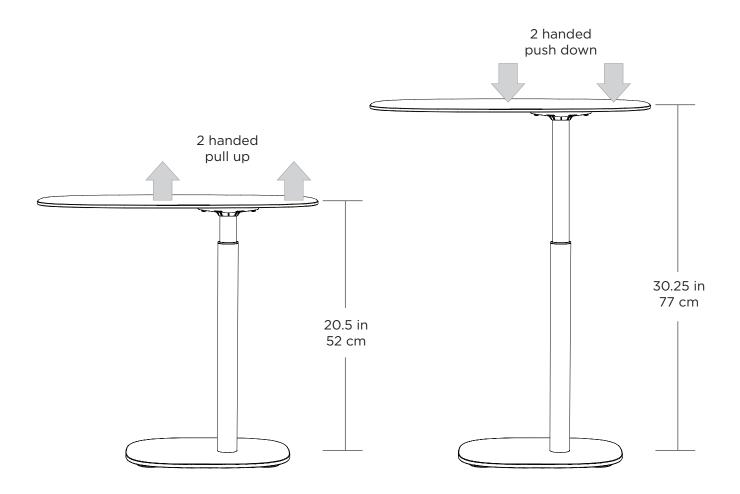


### **OPERATION**

Serif is a uniquely adjustable table that takes your work surface to new heights. Adjusting easily on its pneumatic cylinder with the simple downward push or an upward pull, this table is equally at home towering over the arm of a sofa as it is nestled neatly in your lap. Whether used for a laptop or simply snacking by the TV, Serif's slim base glides neatly under a sofa or chair, putting the table surface close at hand.

Weight limit: 25 lbs

DO NOT sit or stand on table.



6 | BDIUSA.COM SERIF LIFT 1045

#### **GLASS**

Glass surface is maintained using household glass cleaner and a paper towel or cloth.

#### **SATIN-ETCHED GLASS**

This uniquely smooth-to-the-touch glass surface can be regularly maintained using household glass cleaner and a paper towel or cloth. Minor scratches or scuffs not eliminated using paper towel or cloth can usually be removed by using a 'Magic Eraser'. Magic Eraser is a melamine foam product available at any grocery store or home improvement center. Dampen the entire glass surface as well as the Magic Eraser, then rub the entire glass surface in broad, even strokes using moderate pressure. Clean and dry the surface with a paper towel. Check for results and repeat as necessary.

Any scratches or scuffing not eliminated by one of the above methods can often be addressed by 'refreshing' the glass. This is a process that should not be required more than once per 6-12 months. See this brief video for the simple method: www.bdiusa.com/glass

#### WOOD

Wood surfaces should be cleaned with a slightly damp (not saturated) cloth or paper towel. Do not use glass cleaner on wood. If moisture remains, dry the surface with another cloth. If needed, a gentle non-abrasive cleanser may be used, but be sure to wipe away all cleaner residue and dry the surface with a cloth.

BDI's wood finishes feature natural hardwood solids and veneers. Wood is a product of nature andunlike man-made materials that can be manufactured to strict and consistent specifications—has natural imperfections that are part of its appeal and character. Every piece of wood differs from every other, even when coming from the very same tree. As such, variation in grain, texture and tone should be expected from one panel or piece of furniture to the next.

While BDI's stained wood finishes are stable in tone & appearance, all finishes are subject to some degree of discoloration with prolonged exposure to direct sunlight. Please take care to avoid positioning your BDI cabinet in any area with extensive direct sunlight. To learn more about the features of natural wood, visit www.bdiusa.com/wood

#### **METAL & PAINTED SURFACES**

Surfaces should be cleaned with a slightly damp (not saturated) cloth or paper towel. If moisture remains, dry the surface with another cloth. If needed, a gentle non-abrasive cleanser may be used, but be sure to wipe away all cleaner residue and dry the surface with a cloth.

Serif is designed for indoor use only.

#### **WARRANTY**

BDI warrants to the original purchaser that for the below stated warranty term, BDI will repair or replace any product, part, or component covered by this warranty which fails under normal use as a result of a defect in material or workmanship. BDI will repair or replace the aforementioned product, part or component with a comparable product, part or component. The decision to repair or replace will be at BDI's sole discretion.

BDI Home Theater Furniture, Office Furniture, Modular Systems, Tables and other furniture pieces are warranted for three (3) years from the date of purchase as shown on your sales receipt. The warranty period starts from the date of purchase. This warranty extends only to the original purchasers who acquire new product from BDI Authorized Resellers. Any product, part, or component must have been assembled, installed, used, and maintained according to BDI's published instructions in order to be eligible for warranty coverage. Any modification to the original product voids the warranty.

To view BDI's complete warranty information, visit www.bdiusa.com/warranty

#### PRODUCT REGISTRATION

Registering your new BDI product allows us to send you important product updates, service information and helpful hints related to your BDI products. Register today, and you will be entered to win free a BINK table from BDI: www.bdiusa.com/register

# **⚠** CAUTION

- **DO NOT** sit on the top
- **DO NOT** stand on the top
- **ALWAYS** remove objects from the table top before moving



These distinctive product configurations are protected by US and international patents, trade dress, and/or copyright laws. Serif & BDI are trademarks of Becker Designed, Inc. All rights reserved. ©2020, BDI | V.11.05.2020

Made in China.