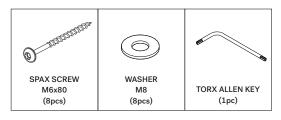
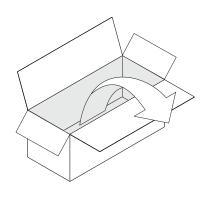
Ethnicraft

51519 OAK BOK SQUARE DINING TABLE 145 / 145 / 76 ASSEMBLY INSTRUCTION FOR DINING TABLE INSTALLATION

HARDWARE & TOOL ENCLOSED





IN YOUR PACKAGE:

ASSEMBLY INSTRUCTIONS
HARDWARE & TOOLS (AS LISTED ABOVE)

PARTS TO BE INSTALLED

- 1. TABLE TOP (1 pc)
- 2. LEGS (4 pcs)

SYMBOLS



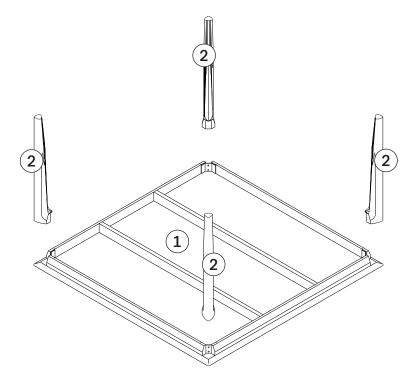
DIRECTION



NUMBER OF PERSONS NEEDED

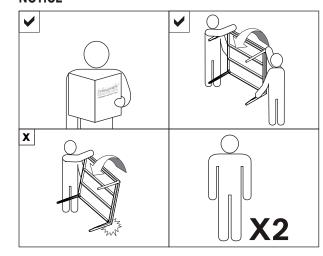


USE WRENCH TO TIGHTEN

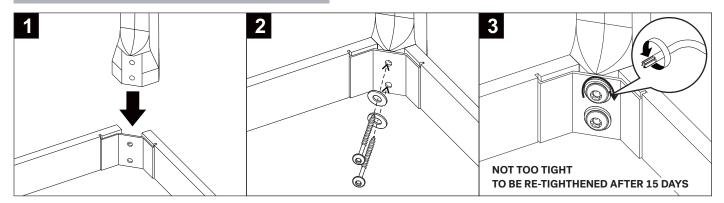


(i) LEGS ARE INTERCHANGEABLE

NOTICE



CONNECTING THE LEGS AND THE TABLE TOP



REPEAT STEP 1 TO STEP 3 FOR OTHER LEGS