Crotchets and Semibreves



Crotchet





short sound

Draw some crotchets here:





 $\mathbf{O} = 4 \text{ beats}$











Draw some semibreves here:

0			



Drumbeat march



Clap this rhythm, counting a steady 1, 2, 3, 4 before you start and all the way through.

1, 2, 3, 4



























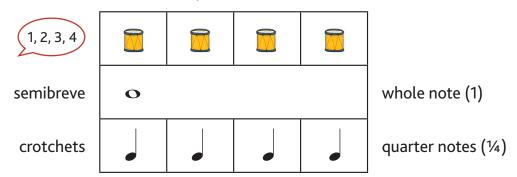


Now choose two notes on the piano and play **Drumbeat march**. Play the crotchets on one note and the semibreves on the other.

How many semibreves did you play? _____ and how many crotchets? _____

A semibreve is also called a whole note. Because 4 crotchets fit into 1 semibreve, a crotchet is also called a quarter note.

Rhythm grid



Minims



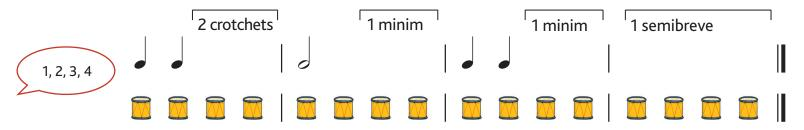
Minim





Draw some minims here:

Walking in the sunshine Fill in the missing notes below.





Now clap this rhythm. Count a steady 1, 2, 3, 4 before you start and all the way through.



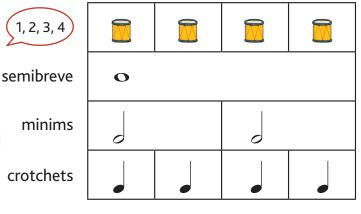
Make up a tune on the piano using this rhythm.

1, 2, 3, 4

How many minims did you play? _____ and how many crotchets? _____

Because 2 minims fit into 1 semibreve, a minim is also called a half note.

Rhythm grid



whole note (1)

half notes (1/2)

quarter notes (1/4)



Switch: Clap or play each of the note values in the rhythm grid. Start with the semibreve then switch to minims then crotchets. Count 1, 2, 3, 4 throughout.

Treasure Map



Help the pirates find the treasure! Copy the notes and signs from the map on to the stave below in the right order. The words are written for you. Top tip: start with the bass clef.





Skull and cross-bones on the flag, lots of trea-sure the bag!

Name the notes in bar 1. ____ ___



Play Treasure map on the piano.

What's in the bag? Name the notes to spell out the pirate treasure.











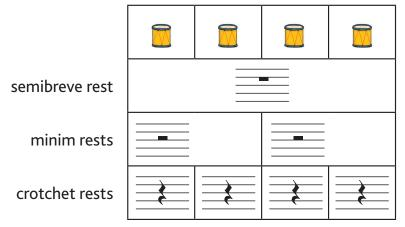




Rest Round-Up

Restful grid





whole-note rest

half-note rests

quarter-note rests



Rest rhymes Say each of the rhymes and draw the correct rest on the blank staves.

A **semibreve** rest is a clever thing, The **4th line**'s where it likes to **swing**:

4 silent beats

Draw a **semibreve** rest down from the **4th** line.

A **minim** rest will do just fine, It sits like this on the **middle** line:

2 silent beats

Draw a minim rest on the middle line.

A crotchet rest – draw z then c, One silent beat in a melody: 1 silent beat

Draw a crotchet rest.

Time for a rest!

Fill in only one rest under each * in these pieces to make the correct number of beats in each bar.



Which kind of rest wasn't needed in this tune?

