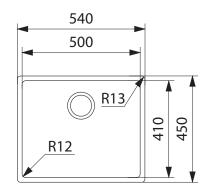
FRANKE SINKS

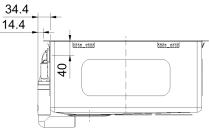
BOX 210-50 BOLERO SINK



PRODUCT INFORMATION

Installation	Topmount/Flushmount/Undermount
Dimensions	540(W) x 450(H)mm
Cabinet Base	600mm
Bowl Size	500(W) x 410(H) x 200(D)mm/41L
Bowl Radius	12mm
Cut-Out Size	Template
Cut-Out Template	Yes
Waste Outlet	Semi Integrated Waste
Overflow	Yes
Tap Holes	No
Remote Waste	No
Finish	Stainless Steel





ACCESSORIES AVAILABLE

ACCESSORIES INCLUDED

BARE SINK OPTION AND SOME SINK & TAP PACKAGES DO NOT INCLUDE ACCESSORIES. PLEASE CHAT TO YOUR SALES CONSULTANT FOR FURTHER INFORMATION.

ACCESSORIES



DT 360 Extension Drainer



CB 931 Chopping Board



RM 44 Rollamat



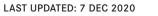
DB 664 Drainer Basket



SB 452 Strainer Bowl



CB 964 Chopping Board





MAKE IT WONDERFUL

